

27.80

Average of age

230

Sum of Debentures

Expect

- ☐ 10%-20%
- ☐ 20%-30%
- ☐ 30%-40%

gender

- ☐ Female
- ☐ Male

age

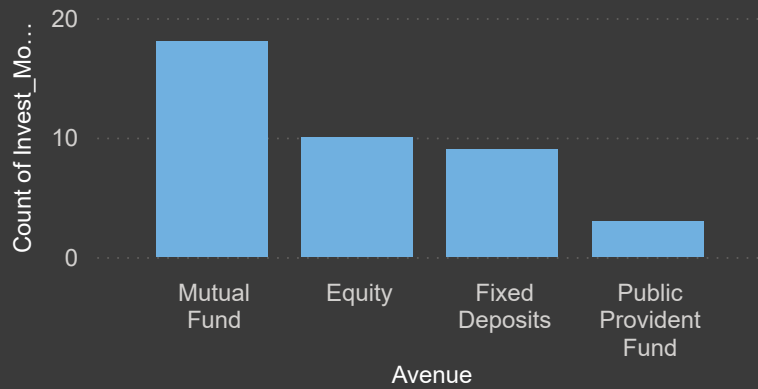
21 35



Duration

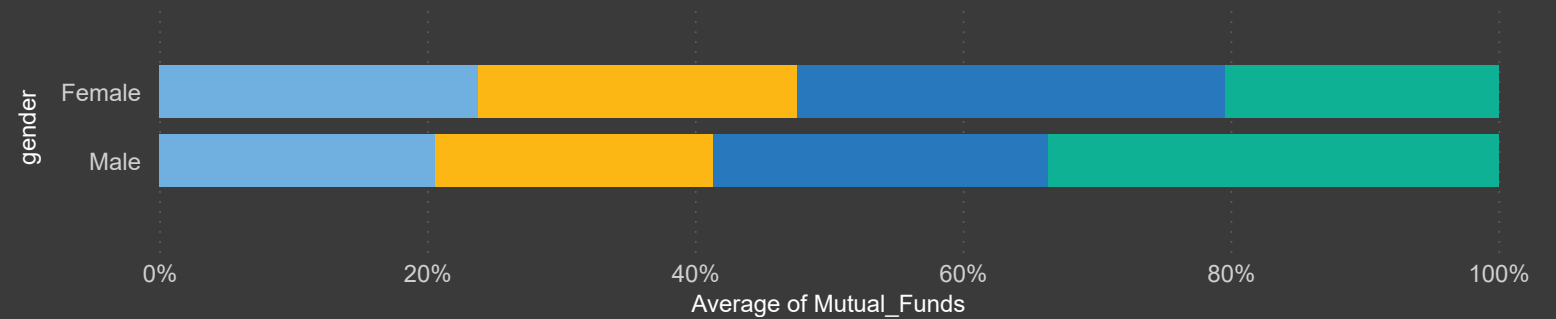
- ☐ 1-3 years
- ☐ 3-5 years
- ☐ Less than 1 year

Count of Invest_Monitor by Avenue

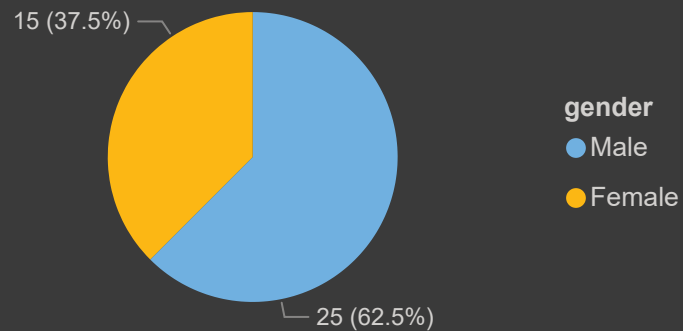


Average of Mutual_Funds by gender and Avenue

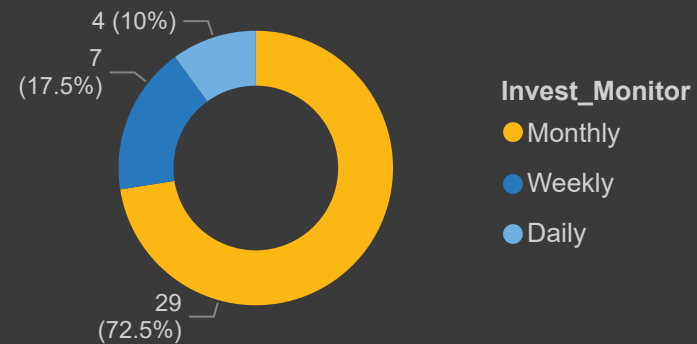
Avenue ● Equity ● Fixed Deposits ● Mutual Fund ● Public Provident Fund



Count of gender by gender



Count of Invest_Monitor by Invest_Monitor



Count of Source by Source

