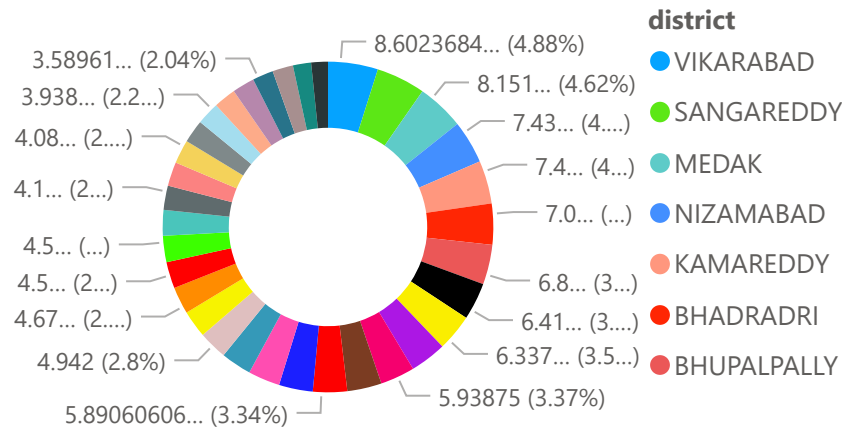


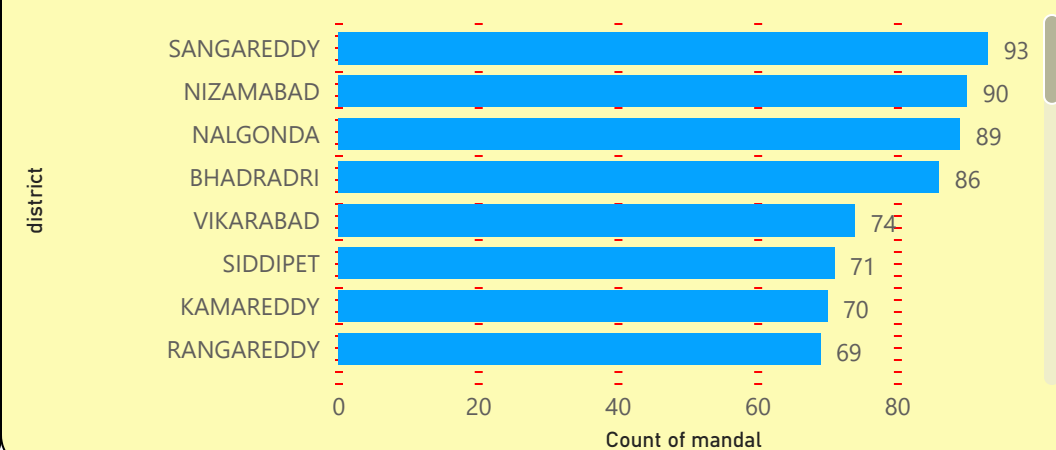
RAGIV GANDHI UNIVERSITY OF KNOWLEDGE TECHNOLOGIES
GROUND WATER CONSUMPTION OF VARIOUS DISTRICTS OF TELANGANA
12K22-DEC 1

mandal	Average of value
Abdullapurmet	4.44
Achampet	5.38
Adavi devula palli	4.44
Addagudur	1.88
Addakal	2.05
Adilabad Rural	5.33
Adilabad Urban	8.12
Aiza	5.45
Akbarpet-Bhoompally	7.82
Akkannapeta	5.31
Alair	3.38
Alampur	2.29
Alladurg	10.94
Allapalli	4.95
Aloor	5.32
Alwal	5.57
Amangal	3.98
Amarchinta	0.70
Ameenapur	1.41
Ammerpet	16.83
Amrabad	4.35
Ananthagiri	2.89
Andhole	6.74
Annapureddipalle	14.52
Antargoan	2.14
Total	5.69

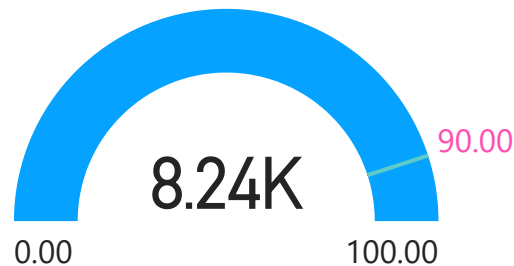
Average of value by district



Count of mandal by district

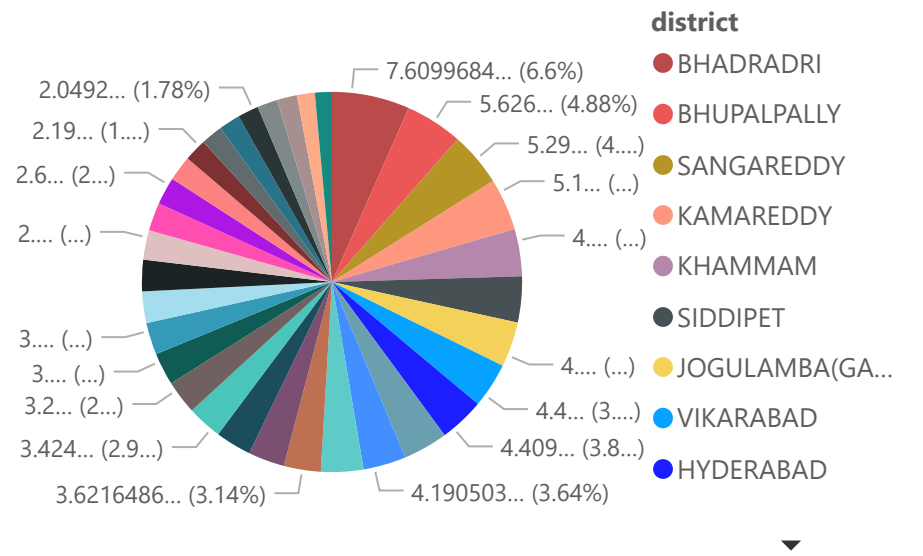


Sum of value



district	Sum of value
SANGAREDDY	643.30
NIZAMABAD	609.34
BHADRADRI	537.35
KAMAREDDY	512.10
MEDAK	480.93
SIDDIPET	424.64
RANGAREDDY	388.78
NALGONDA	370.48
BHUPALPALLY	329.38
VIKARABAD	326.89
MEDCHAL	275.96
MULUGU	263.11
KHAMMAM	253.66
Total	8,237.67

Standard deviation of value by district

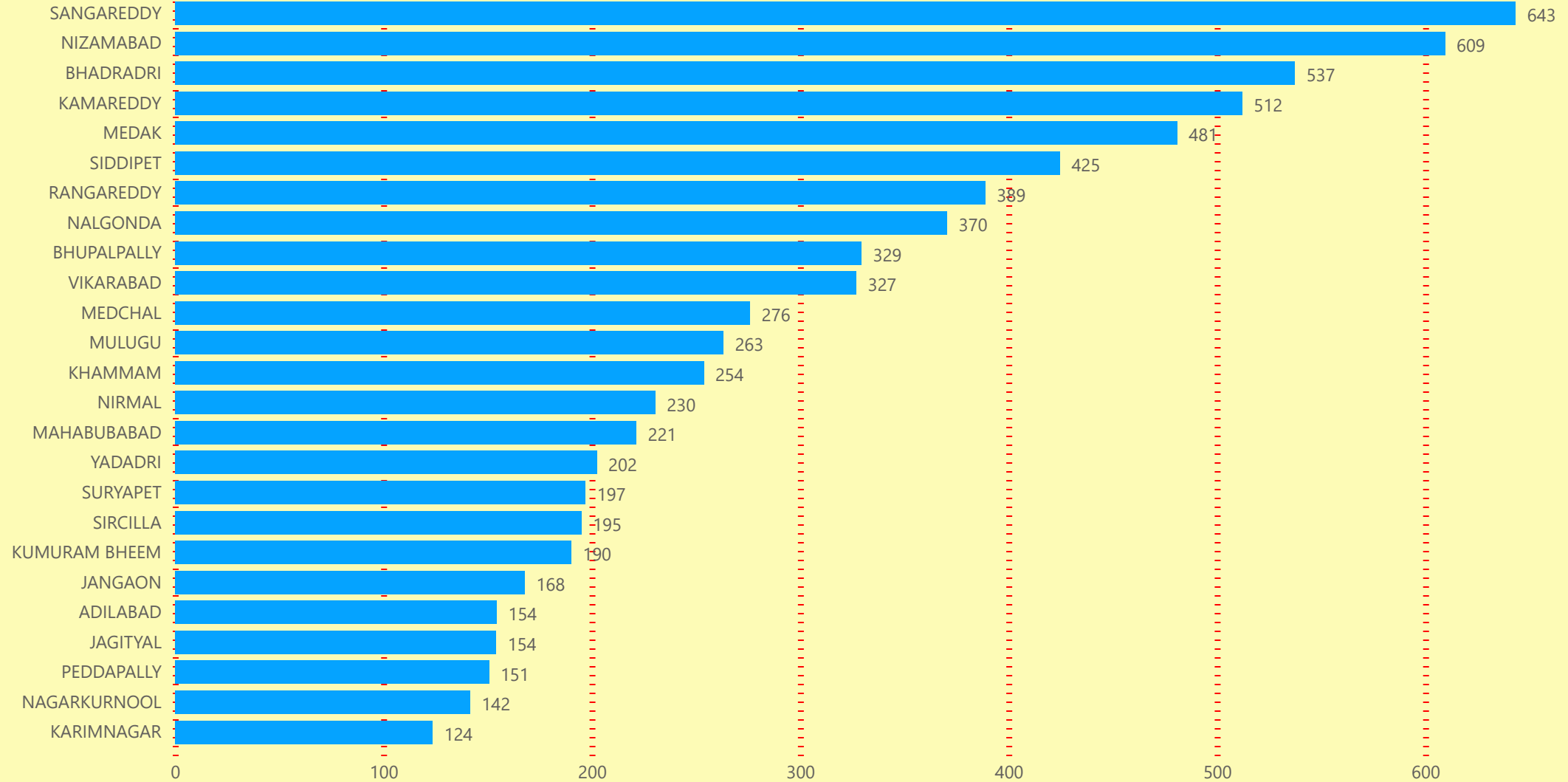


SOURCE :

website : <https://data.telangana.gov.in/dataset/telangana-ground-water-department-water-level-data>

Sum of value by district

district



Sum of value