



ASSET QUALITY REVIEW

NET INCOME

2.7M

PORTFOLIO AT RISK

14.29%

TOP STATE

CA

ASSET TYPE

DISTRESSED

STANDARD

MONTH

Apr

STATE

All

TOTAL LOANS PREVIOUS MONTH COUNT

2755

2627

LOAN AMOUNT

\$29.8M

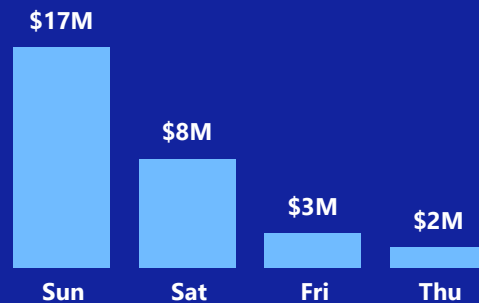
PREVIOUS MONTH
LOAN AMOUNT

\$28.9M

MOM INC. IN AMOUNT
DISBURSED

3.20%

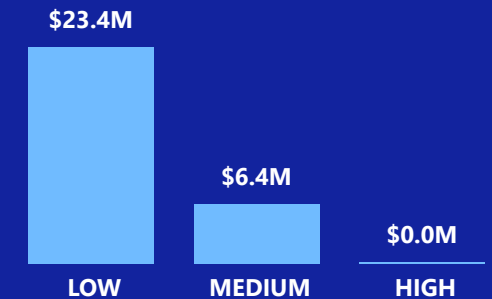
LOANS DISB. BY DAY OF WEEK



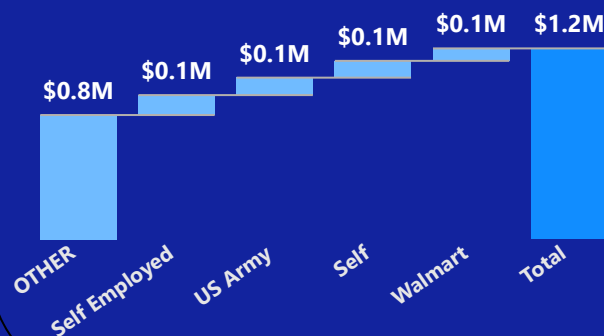
LOANS DISB. BY DEBT TO INCOME RATIO



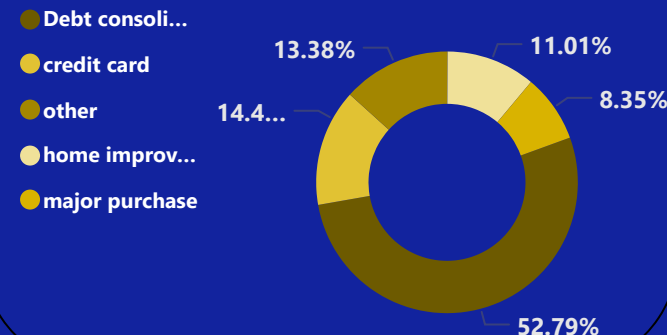
LOANS DISB. BY INCOME



TOP EMPLOYERS BY LOAN AMOUNT



MOST FREQUENT LOAN PURPOSE



LOAN AMOUNT BY MONTH

