

Credit Card Transaction Report

Total Revenue

57M

Total Interest

7.98M

Total Transaction

46M

Total Tran. count

667K

Q4

Q3

Q2

Q1

Gold

Silver

Blue

Platinum

week_start_date

All

F

M

low

med

high

card_category	Sum of Revenue	Sum of total_trans_amt	Sum of interest_earned
---------------	----------------	------------------------	------------------------

Blue	47188733	37840749	66,14,172.62
------	----------	----------	--------------

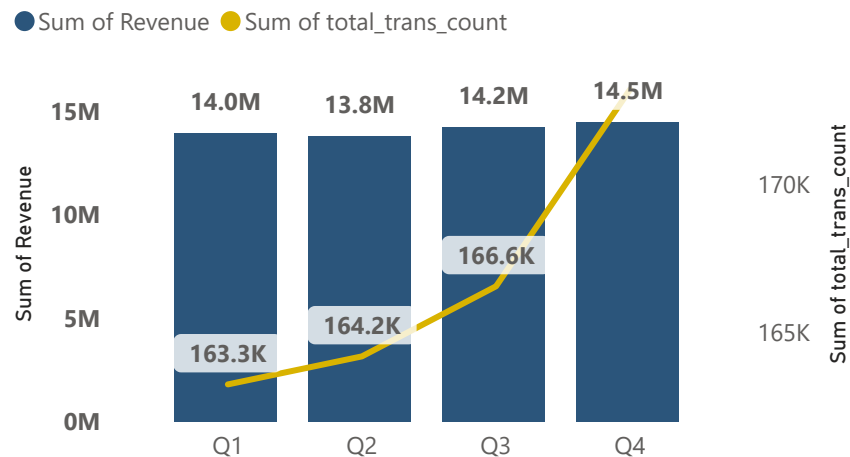
Gold	2533683	2091362	3,84,755.16
------	---------	---------	-------------

Platinum	1135608	953314	1,61,629.05
----------	---------	--------	-------------

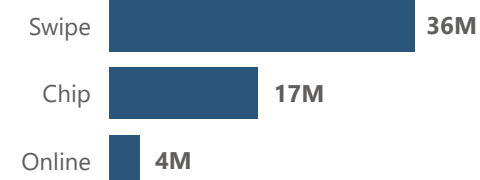
Silver	5659121	4647596	8,21,922.98
--------	---------	---------	-------------

Total	56517145	45533021	79,82,479.81
-------	----------	----------	--------------

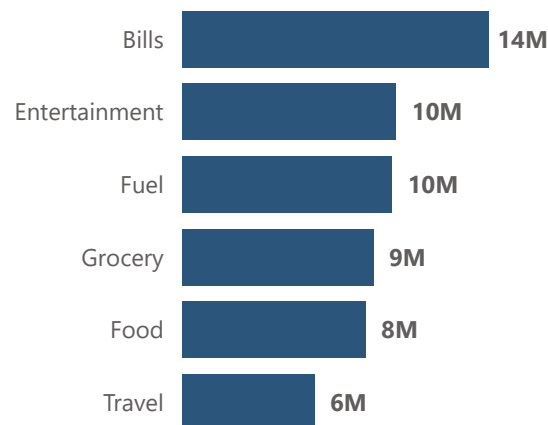
QTR Revenue and Transaction Counts



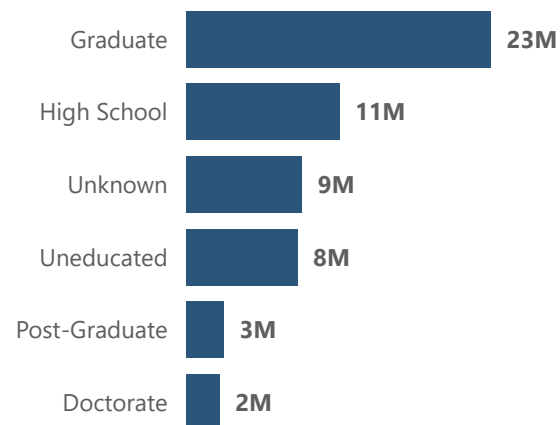
Revenue by card uses



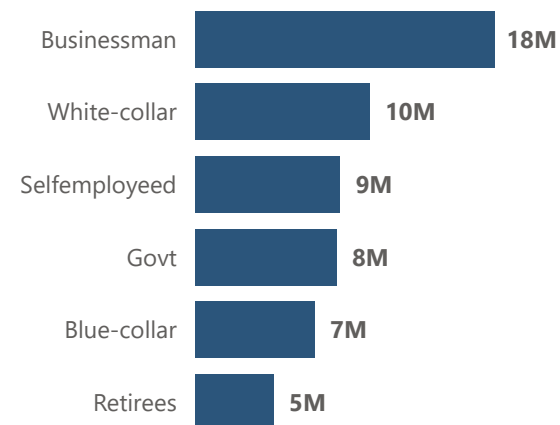
Revenue by exp. type



Revenue by education level



Revenue by customer job



Revenue by card

