

HealthCare Provider Dashboard

Trends

Provider

Open Filter

Dark Mode

Billing Amount

£2.6M

AVG Billing Amount 1.08K

Treatment Amount

£1.3M

AVG Treatment Amt £530

Medication Amount

£264K

AVG Of Medication £109

Insurance Amount

£1.1M

Average of Insurance £460

Room Charges

£1.1M

Average Room Cost £15

Out-of-pocket

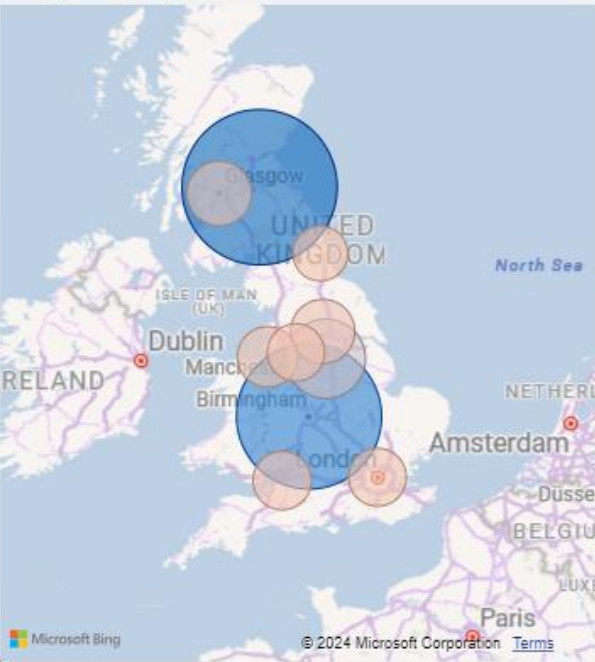
£1.5M

AVG OutOf pocket 0.26

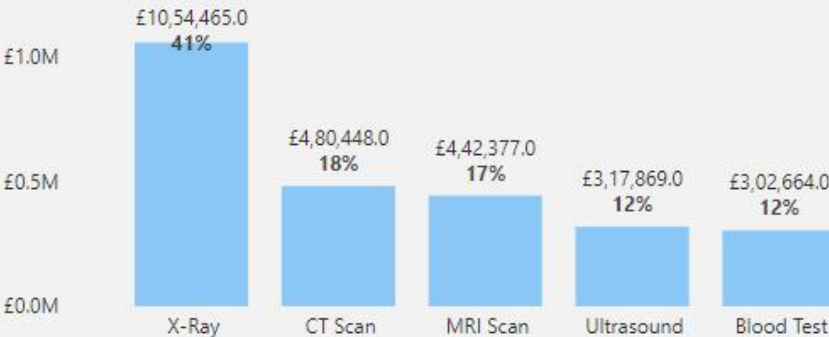
City

State

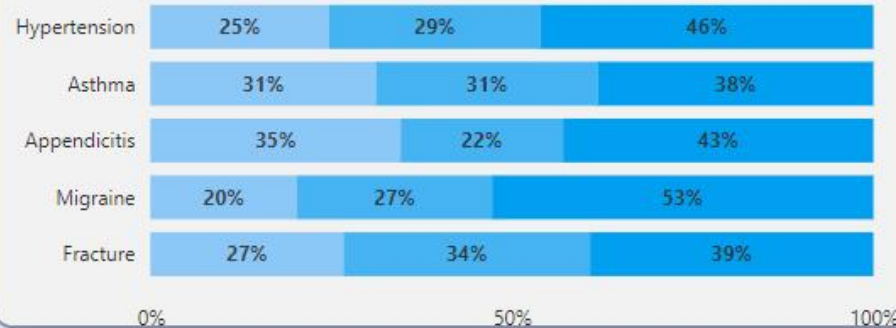
Billing Amount By



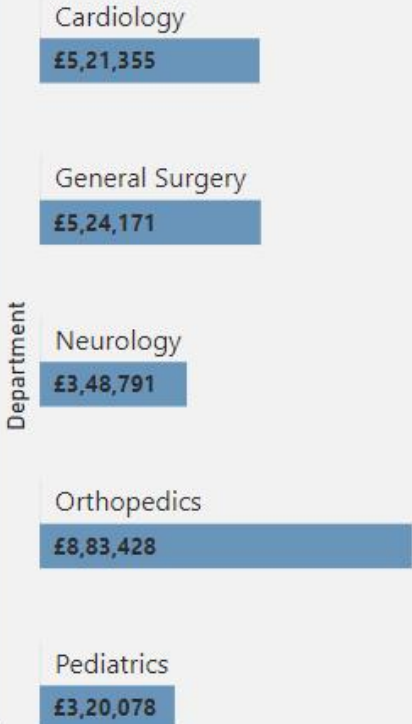
Billing Amount by Procedure



Diagnosis and Service Type



Billing Amount by Department



# HealthCare Provider Dashboard

Details

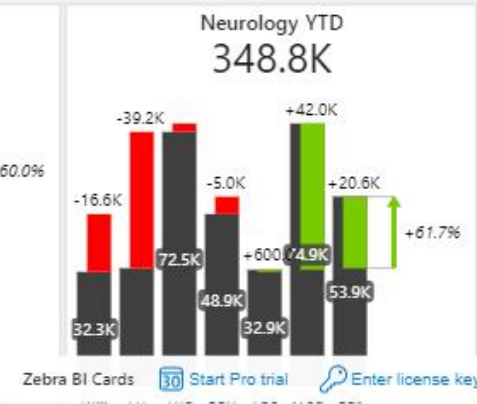
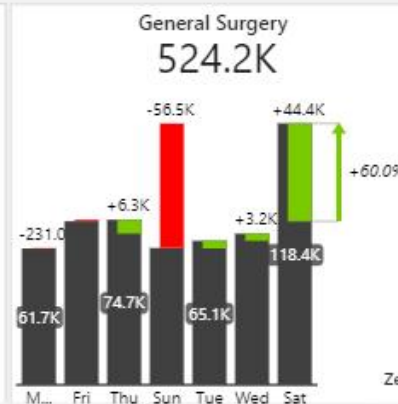
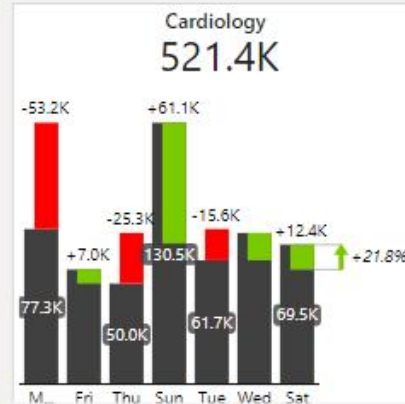
Provider



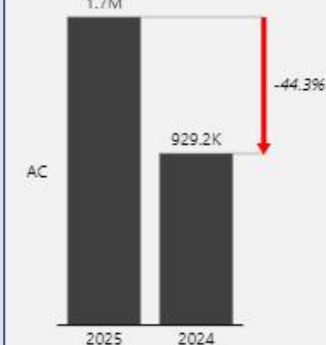
Dark Mode

Billing Amount  
£2.6M

AVG Billing Amount 1.08K



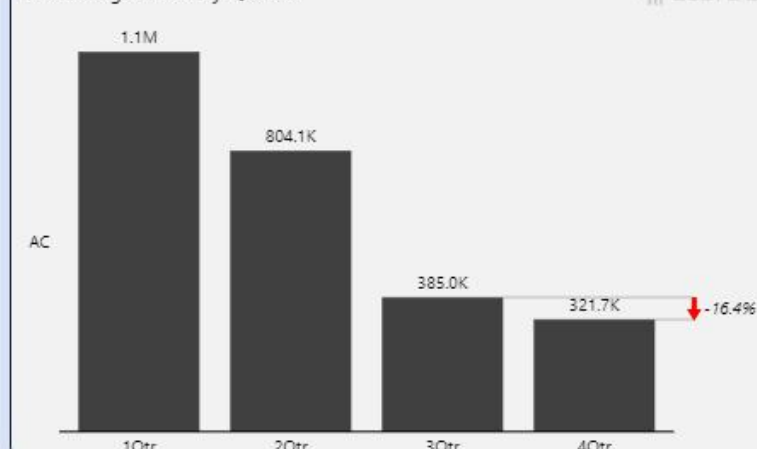
TotalBillingAmount by year



TotalBillingAmount and Previous Month Billing Amount by Month



TotalBillingAmount by Quaters

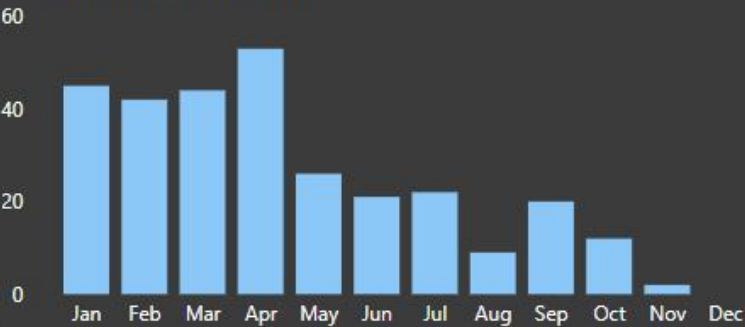


# HealthCare Provider Dashboard

Details

Trends

Total Admitted By Month



Dr. Emma Jones  
Avg. Rating-4.94



Dr. Johnson Grek  
Avg. Rating-5.07



Dr. Olu Abisola  
Avg. Rating-5.35



Dr. Ravi Patel  
Avg. Rating-3.44



Dr. Sade Kikiola  
Avg. Rating-2.50

2410

Total Visits

2114

TotalOutPatiens

296

Total admitted

TotalOutPati...

Total Visits

Total admitted

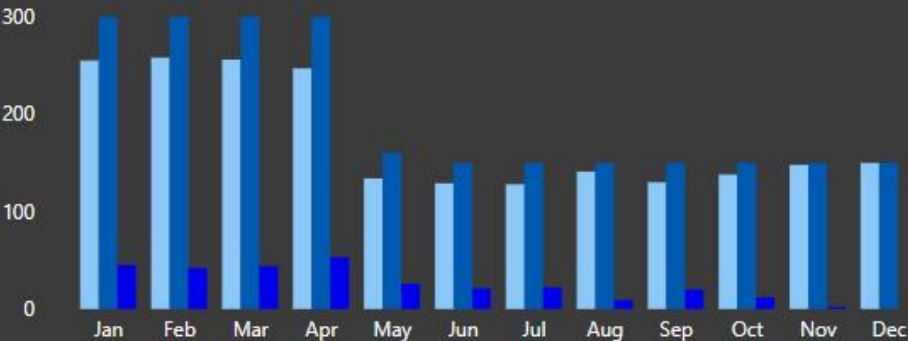
Month

Quaters

WeekDay

year

Total Visits by



England

Northern Ireland

Scotland

Wales

% Non Emergency

60%

% Emergency

40%