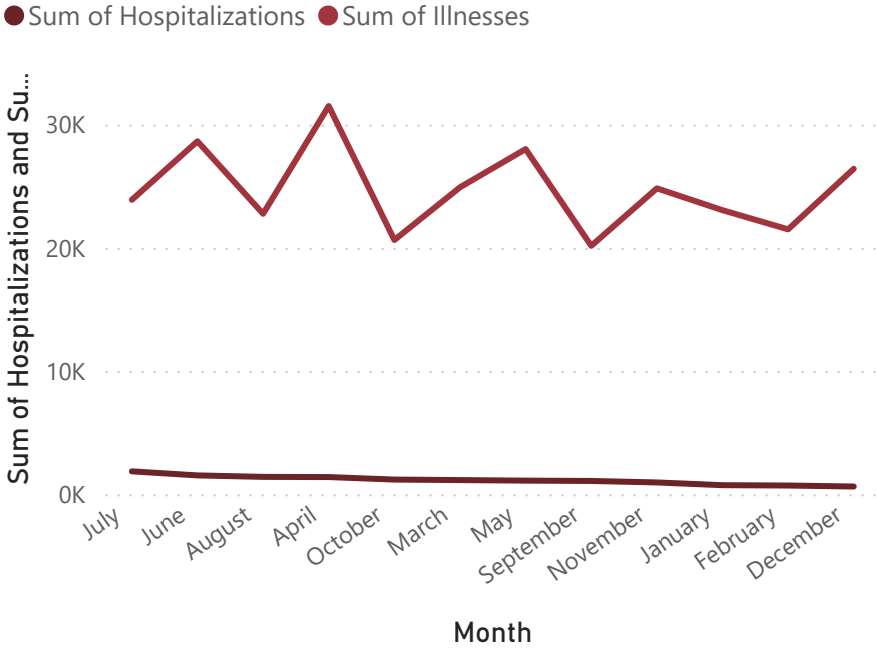
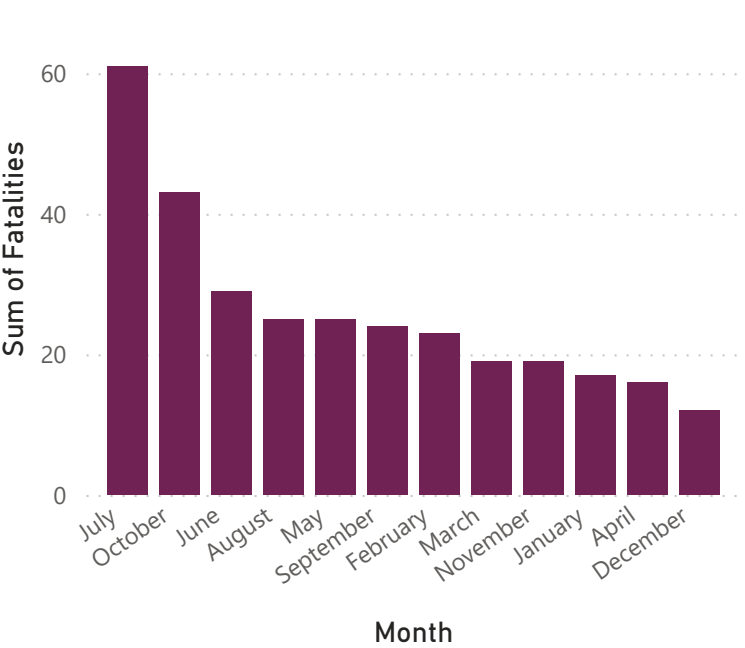


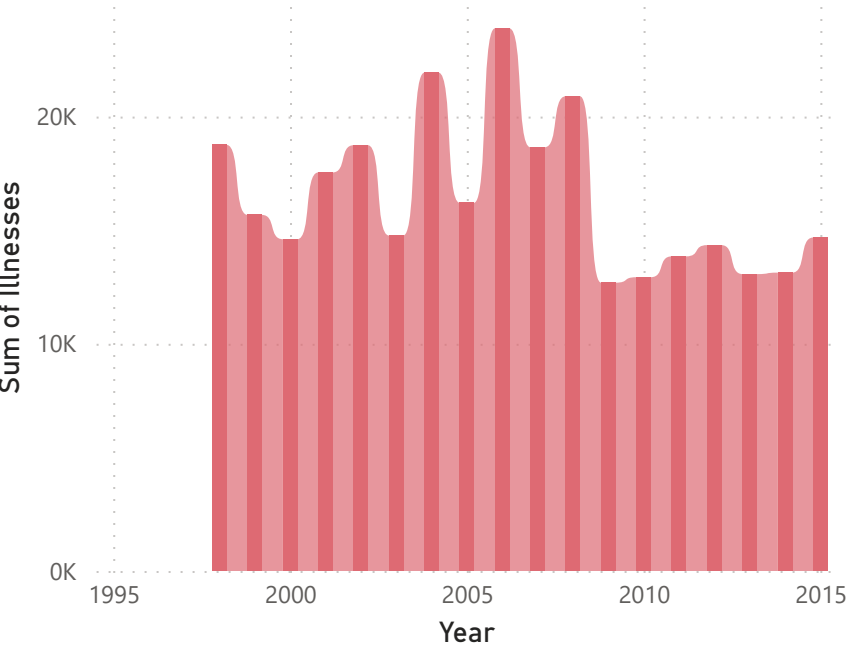
Sum of Hospitalizations and Sum of Illnesses by Month



Sum of Fatalities by Month

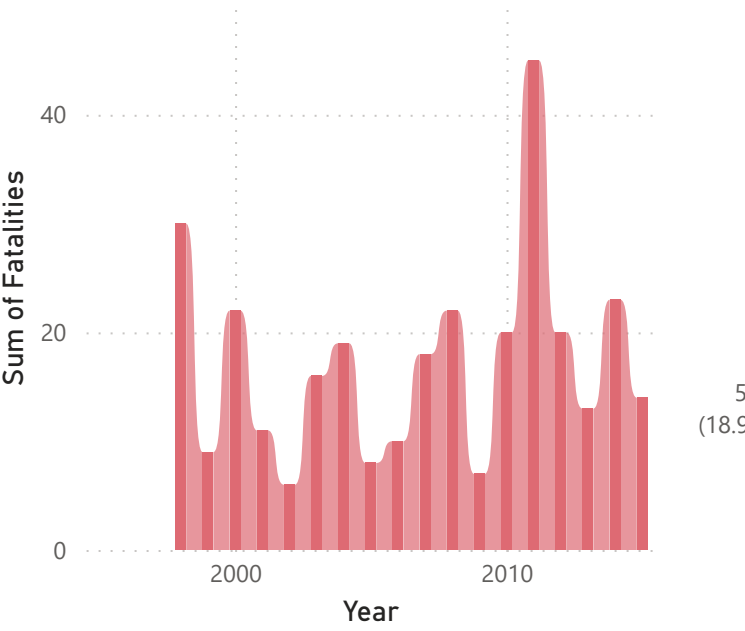


Sum of Illnesses by Year

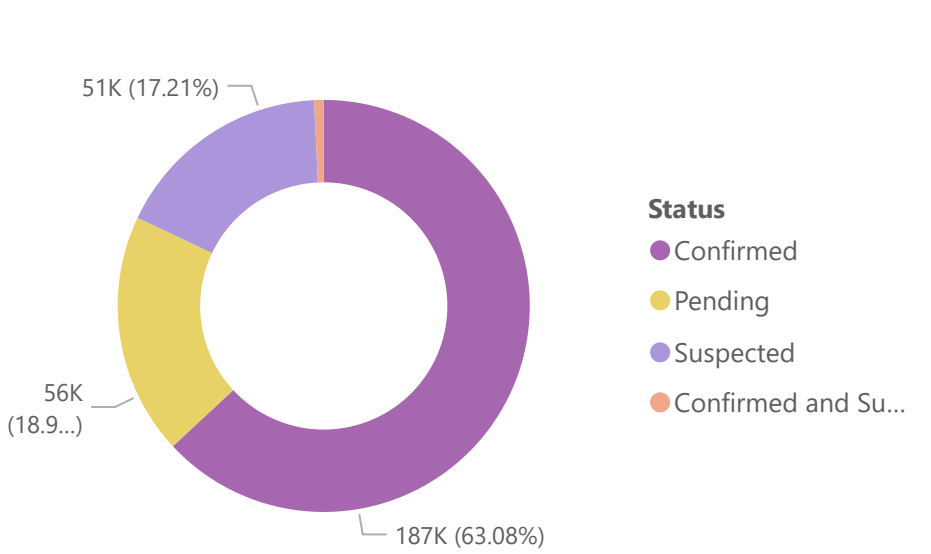


Month	Sum of Illnesses	Sum of Hospitalizations	Sum of Fatalities
April	31508	1401	16
August	22764	1416	25
December	26414	633	12
February	21501	714	23
January	23056	742	17
July	23899	1864	61
June	28648	1536	29
March	24913	1156	19
May	28015	1112	25
November	24828	965	19
October	20636	1198	43
September	20163	1085	24
Total	296345	13822	313

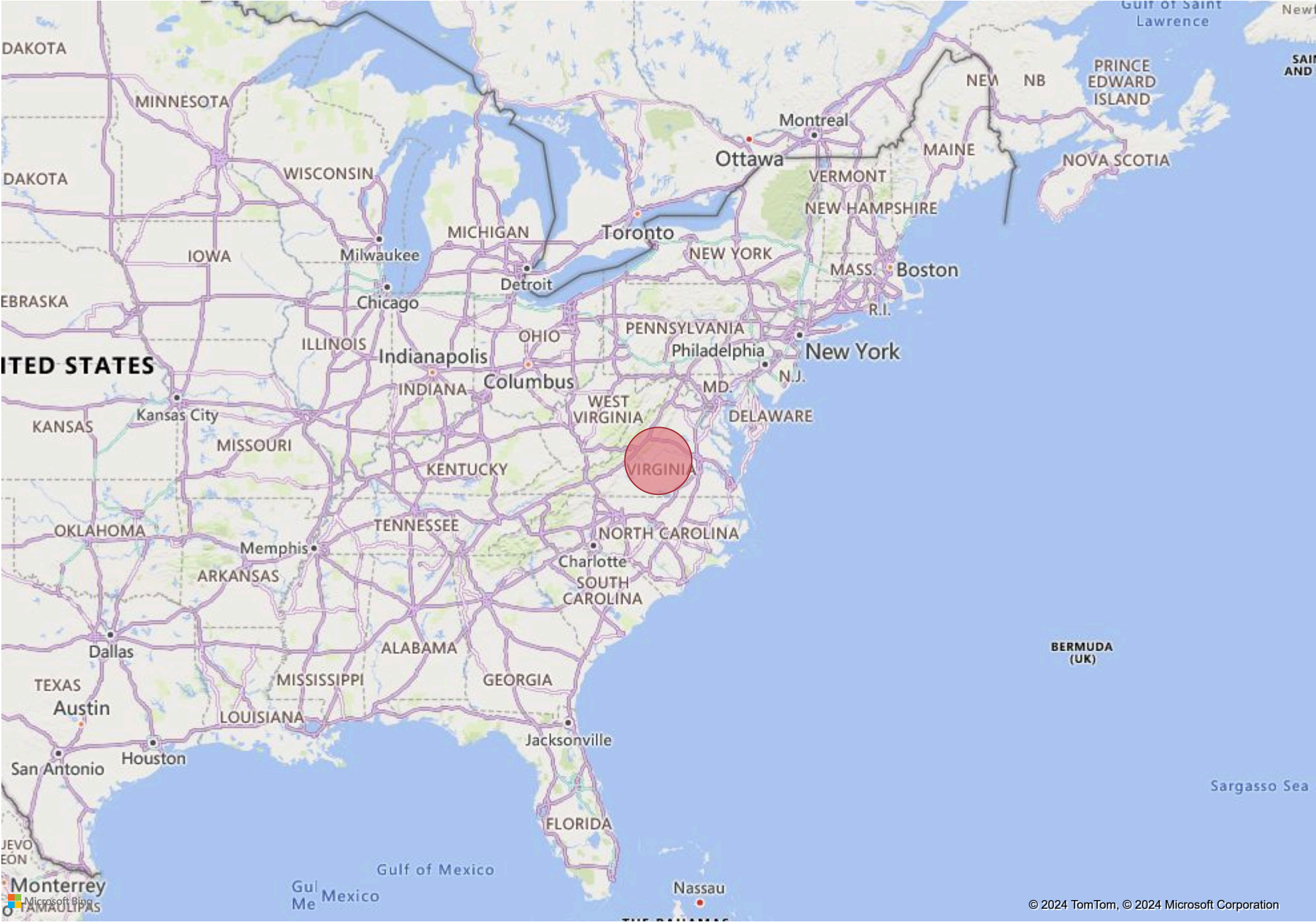
Sum of Fatalities by Year



Sum of Illnesses by Status



Sum of Illnesses, Sum of Hospitalizations and Sum of Fatalities by State



- State
- ☐ Alabama
 - ☐ Alaska
 - ☐ Arizona
 - ☐ Arkansas
 - ☐ California
 - ☐ Colorado
 - ☐ Connecticut
 - ☐ Delaware
 - ☐ Florida
 - ☐ Georgia
 - ☐ Hawaii
 - ☐ Idaho
 - ☐ Illinois
 - ☐ Indiana
 - ☐ Iowa
 - ☐ Kansas
 - ☐ Kentucky
 - ☐ Louisiana
 - ☐ Maine
 - ☐ Maryland
 - ☐ Massachusetts
 - ☐ Michigan
 - ☐ Minnesota
 - ☐ Missouri
 - ☐ Montana
 - ☐ Nebraska
 - ☐ Nevada
 - ☐ New Hampshire
 - ☐ New Jersey
 - ☐ New Mexico
 - ☐ New York
 - ☐ North Carolina
 - ☐ North Dakota
 - ☐ Ohio
 - ☐ Oklahoma
 - ☐ Oregon
 - ☐ Pennsylvania
 - ☐ Rhode Island
 - ☐ South Carolina
 - ☐ South Dakota
 - ☐ Tennessee
 - ☐ Texas
 - ☐ Utah
 - ☐ Vermont
 - ☐ Virginia
 - ☐ Washington
 - ☐ West Virginia
 - ☐ Wisconsin
 - ☐ Wyoming

1

Sum of Fatalities

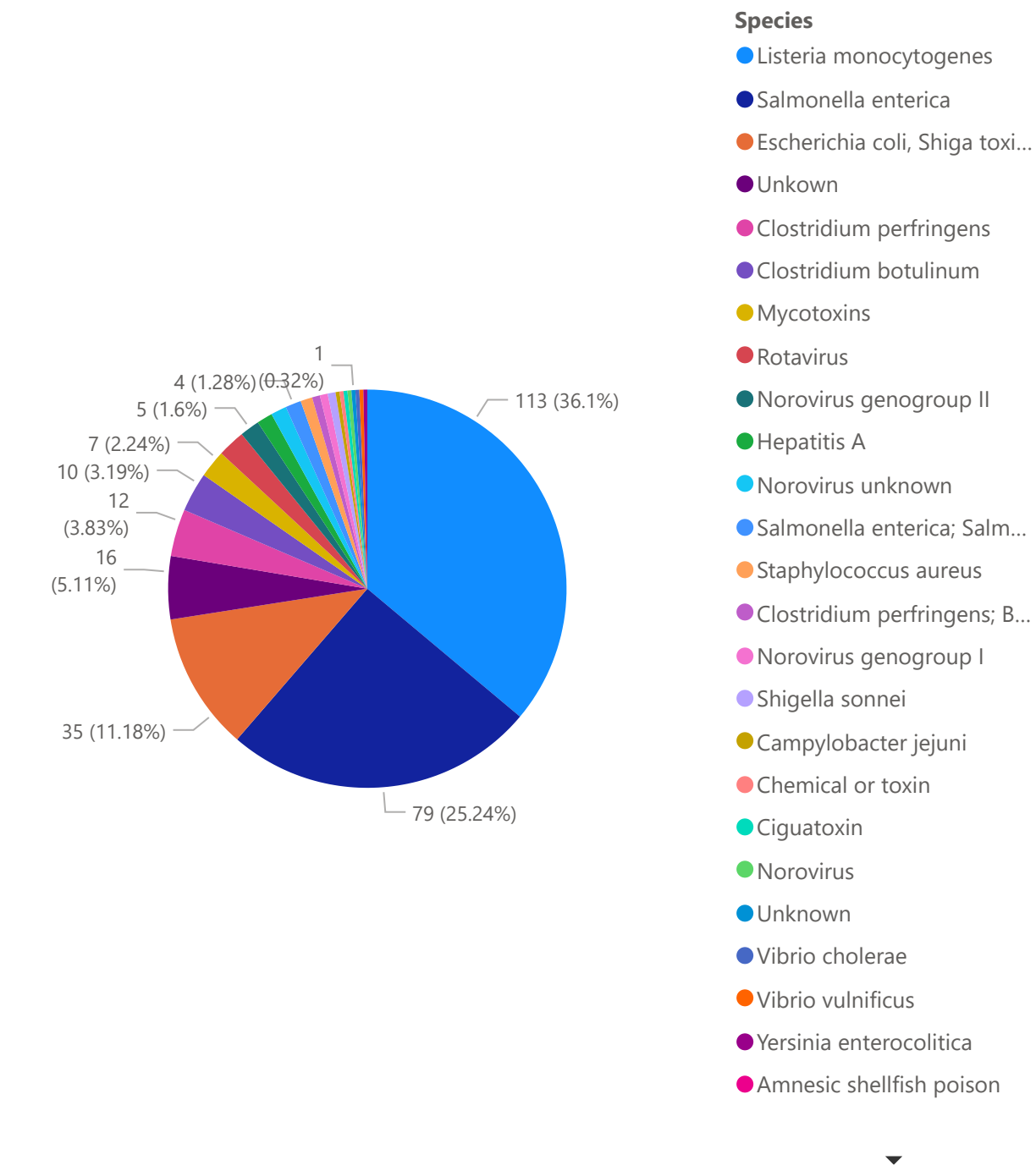
217

Sum of Hospitalizations

5388

Sum of Illnesses

Sum of Fatalities by Species



Sum of Fatalities by State

