

20TH CENTURY WORKPLACE

Swasti Dadhich, Mahin Master, Thura Naing



THE ALGORITHMIC WORKPLACE

“In less than a decade the on-demand economy, a labor market characterized by **short-term contracts** where **work is coordinated through algorithms**, has radically reshaped organizations, employment relationships, workers’ lives, and consumer behaviors.”

Lindsey Cameron in *The Rise of Algorithmic Work: Implications for Organizational Control and Worker Autonomy*



OUR PARTNER

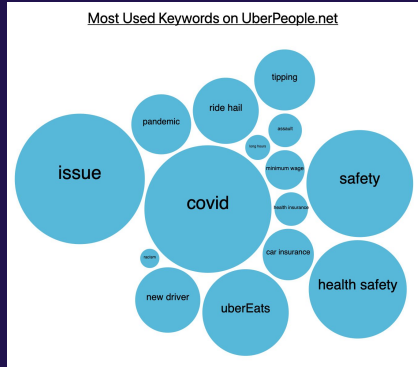
Professor H.C. Robinson

*Associate Professor of Law and
Sociology, Northeastern
University School of Law*



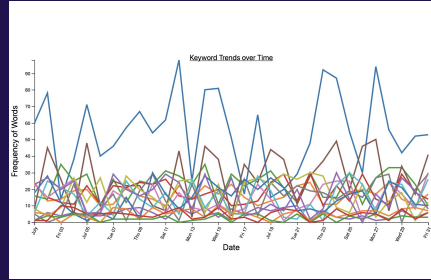
DATA





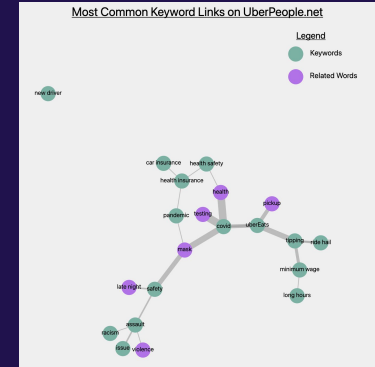
BUBBLE GRAPH

The bubble graph has a **size encoding** to showcase the frequency distribution of certain words.



LINE GRAPH

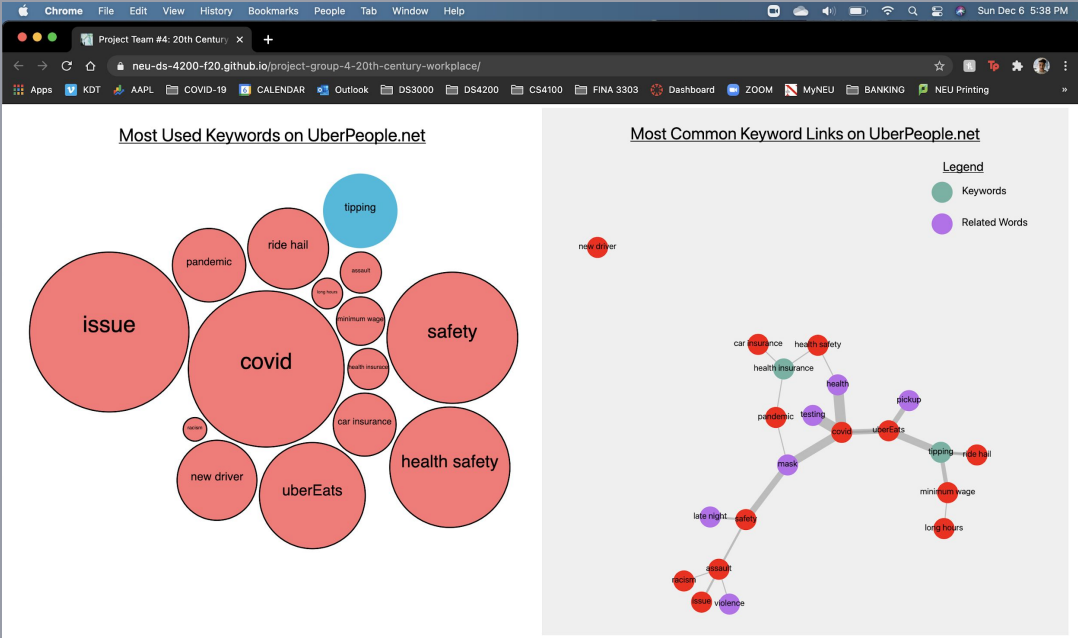
The line graph helps the user visually see the **trend over time** of specific keywords.



NETWORK TREE

The network-tree graph showcases **connections** between certain keywords.

DEMO



THANKS

Do you have any questions?

CREDITS: This presentation template was created by **Slidesgo**, including icons by **Flaticon**, infographics & images by **Freepik**

