





CARE COMPASS

WELCOME! AS WHICH USER
WOULD YOU LIKE TO LOG IN?


HIGHLIGHT



HOME




ABOUT




ACT AS GALE, A
GLOBAL HEALTH STUDENT

BUTTON ↗



ACT AS ARCHIBALD, A
MOVING RESIDENT

BUTTON ↗

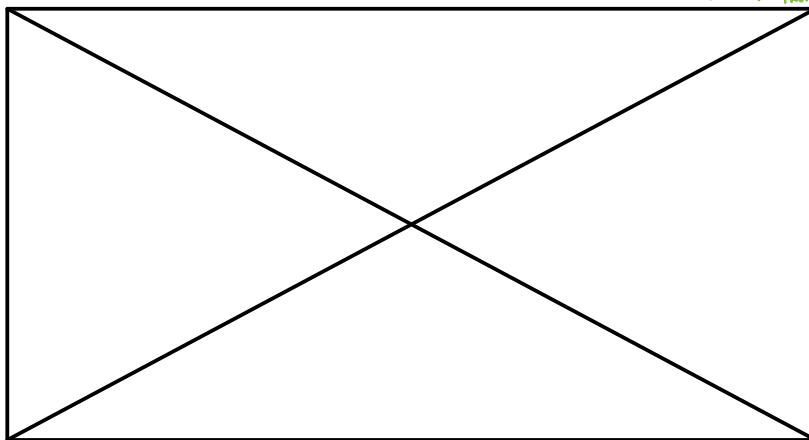
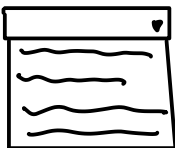


ACT AS NANCY, A
POLICYMAKER

BUTTON ↗

STRENGTHS VS. WEAKNESSES

COUNTRY



MAP (CAN SELECT COUNTRY FROM MAP)

STRENGTHS

- 1)
- 2)
- 3)

WEAKNESSES

- 1)
- 2)
- 3)



>

PREVENTION ⓘ :

NUM ENTRY



SLIDER

HEALTH SYSTEM ⓘ :

NUM ENTRY



RAPID RESPONSE ⓘ :



DETECTION & REPORTING ⓘ :



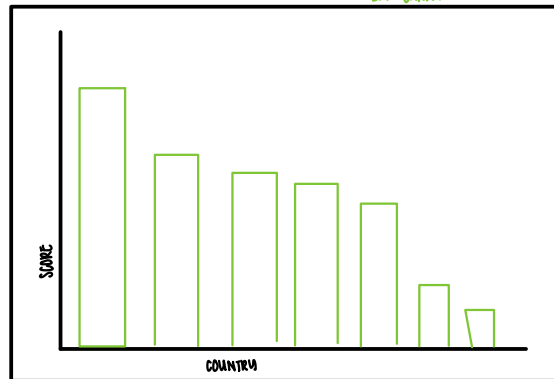
INTERNATIONAL NORMS ⓘ
COMPLIANCE :




RISK ENVIRONMENT :



BAR CHART



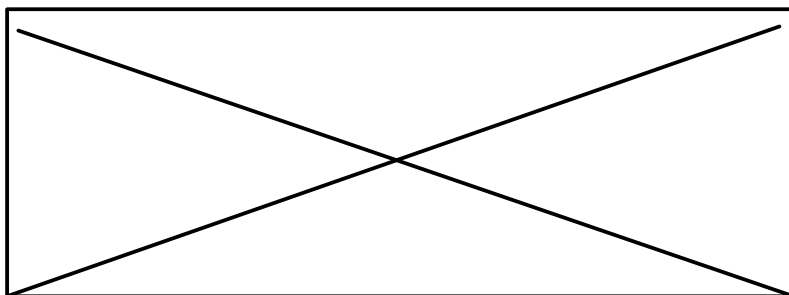
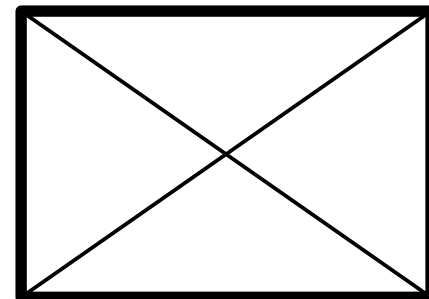
GRADIENT MAP OF SCORES



>

< COUNTRY > PROFILE

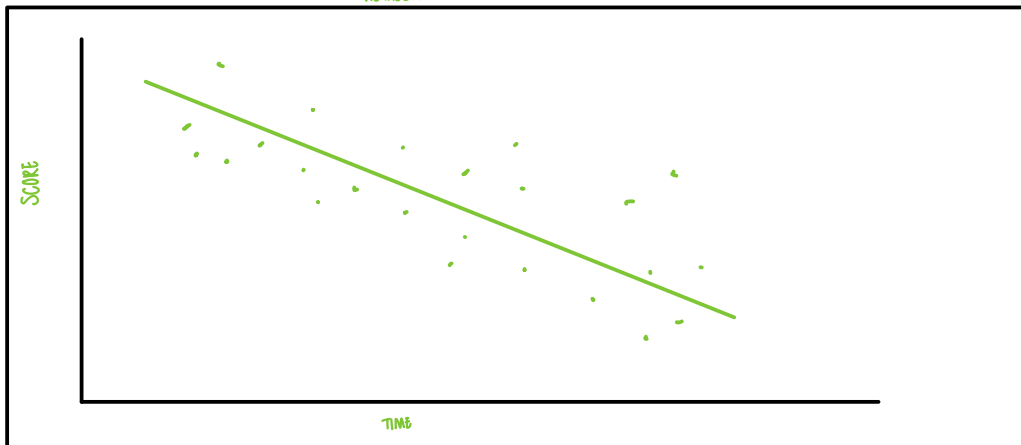
PHOTO OF COUNTRY / FLAG



CHECK OUT SOME COUNTRIES
WITH SIMILAR SCORES



REGRESSION



COUNTRY

TIME

REGION

END DATE

RADIO
BUTTONS

- ☐ WITH INTERCEPTS
- ☐ W/OUT INTERCEPTS

<input type="checkbox"/>	<input type="checkbox"/>
<input type="checkbox"/>	<input type="checkbox"/>
<input type="checkbox"/>	<input type="checkbox"/>

CHECKBOXES (WHAT FEATURES TO CONSIDER)

SET AND MONITOR TARGET SCORES

CHOOSE COUNTRY :



CURRENT SCORES FOR <COUNTRY>

~~~~~ ~~~~~ ~~~~~ ~~~~~	~~~~~ ~~~~~ ~~~~~ ~~~~~
----------------------------------	----------------------------------

INPUT TARGET SCORES :

PREVENTION ☐

HEALTH SYSTEM ☐

INTNL. NORMS COMPLIANCE ☐

RAPID RESPONSE ☐

DETECTION & REPORTING ☐

RISK ENVIRONMENT ☐

PROJECTED TIME :



PREVENTION : x yrs INTNL. NORMS COMPLIANCE : a yrs

RAPID RESPONSE : y yrs RISK ENVIRONMENT : b yrs

HEALTH SYSTEM : z yrs DETECTION & REPORTING : c yrs