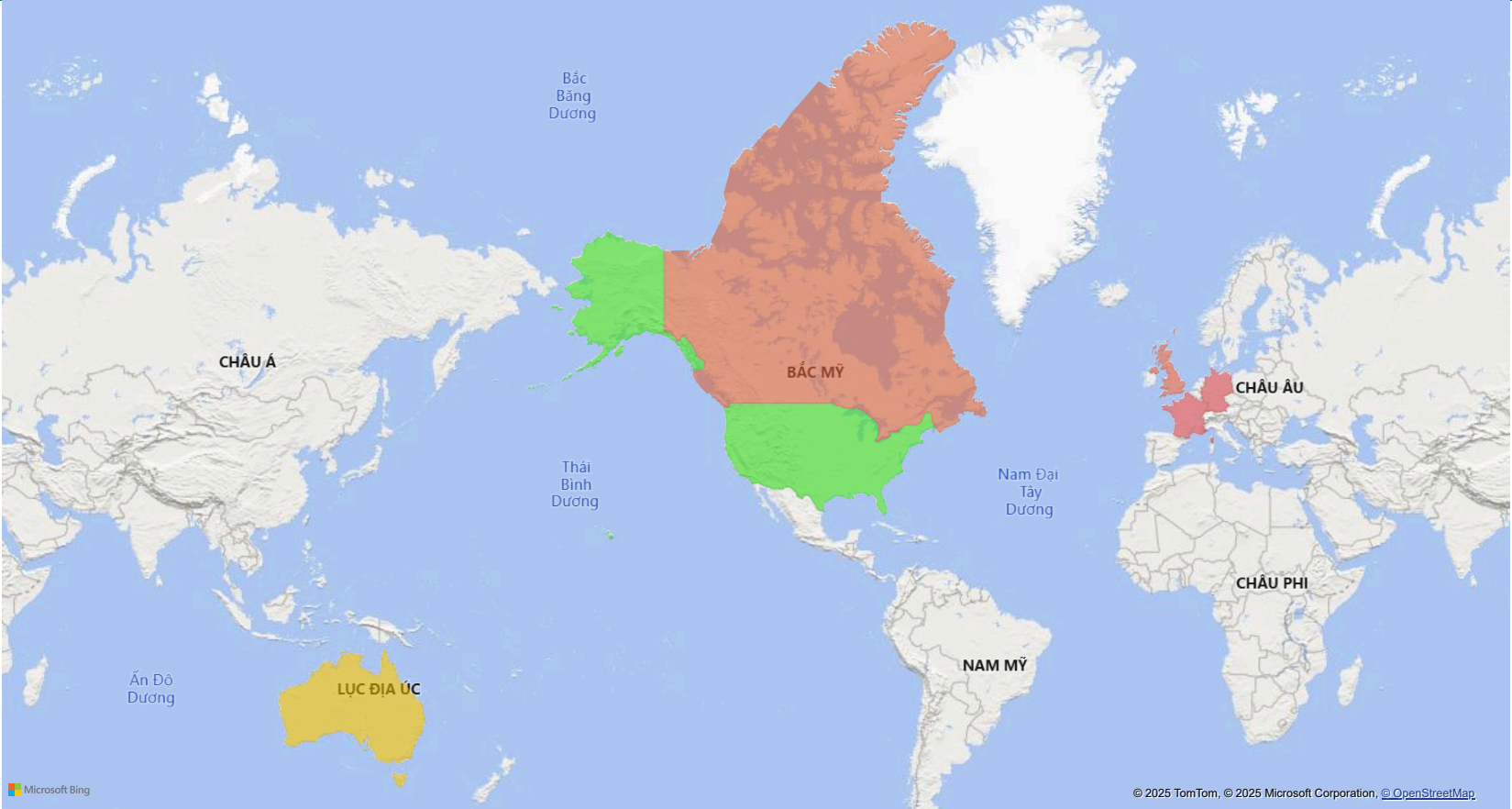
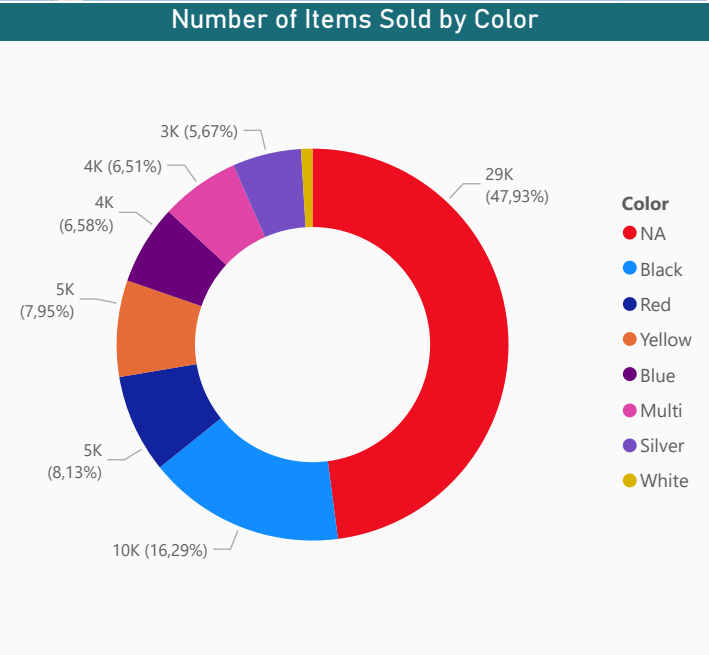


Global Sales Analysis

Analysis by Country

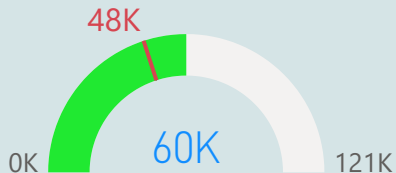


Color	Sales Amount	Items Sold	% YoY Growth
<div>+ Yellow</div>	6.254.115,35	4799	0,03
<div>+ White</div>	6.589,51	568	0,08
<div>+ Silver</div>	6.574.057,47	3421	0,03
<div>+ Red</div>	9.407.301,63	4904	0,00
<div>+ NA</div>	560.421,56	28919	0,09
<div>+ Multi</div>	142.334,19	3926	0,09
<div>+ Blue</div>	2.978.460,72	3970	0,04
<div>+ Black</div>	11.152.499,22	9832	0,02
Total	37.075.779,64	60339	0,02



A	
C	
Er	

Actual Sales vs Target Sales



On Target?

5570✓

Goal: 4.456,00 (+25%)

Total Revenue

24,72M

YoY Growth %

0,02

● % YoY Growth ● Total Sales Amount

