

Tableau Public - Book1

FileDataWorksheetDashboardStoryAnalysisMapFormatServerWindowHelp

Dashboard

Layout

Default

Desktop

Tablet

Phone

Device Preview

Size - Tablet

Default

Fit all

Fit width

Height1052px

Layout - Tablet

Default

Custom

Sheet1 (2)

Primary Region

Sheet 2

Clear all

Objects

Horizontal Container

Vertical Container

Text

Extension

Data Story

Image

Blank

Tiled

Floating

Show dashboard title

Sheet1 (2)

Sheet 5

Primary Region-Central

Sheet 6

Sheet 3

Spark Line

Secondary Region-Central

Sheet 3 (2)

Sheet 4 (2)

Sheet 4

Primary Region

Central

Region

(All)

Central

East

South

West

Region

(All)

Central

East

South

West

Region

(All)

Central

East

South

West

Primary Region

Central

Secondary Region

East

Region

(All)

Central

East

South

West

Region

(All)

Central

East

South

West

Data Source

Sheet1

Sheet1 (2)

Sheet 2

Sheet 2 (2)

Sheet 3

Sheet 3 (2)

Sheet 4

Sheet 4 (2)

Sheet 5

Sheet 6

Dashboard 1

29°C

Haze

Search

ENG

IN

10:46 AM

21-04-2024

## Dashboard

Layout &lt;

Default

Desktop

Tablet

Phone

Device Preview

## Size - Tablet

☐ Default☐ Fit all

☒ Fit width

Height 1052 px

### Layout - Tablet

Default

Custom

Sheet 4

Region

Sheet 4 (2)

Clear all

## Objects

## Horizontal Container

## Vertical Container

A Text

 Extension

 Data Story

 Image☐ Blank

Tiled

Floating

☐ Show dashboard title

📄 Data Source
Sheet1
Sheet1 (2)
Sheet 2
Sheet 2 (2)
Sheet 3
Sheet 3 (2)
Sheet 4
Sheet 4 (2)
Sheet 5
Sheet 6
📊 Dashboard 1
📄
📊
📄

51 marks    17 rows by 3 columns    SUM of Measure Values: 562,088

Tableau Public - Book1

FileDataWorksheetDashboardStoryAnalysisMapFormatServerWindowHelp

Analytics

Orders (Sample - Superstore)

Search

Tables

Product ID

Product Name

Region

Row ID

Segment

Ship Date

Ship Mode

Sub-Category

Measure Names

Avg Sales /Order

Discount

First Order Date

Max Sales

Min Sales

No Of Customer

No Of Order

No Of Product Sales

Profit

Quantity

Sales

Latitude (generated)

Longitude (generated)

Orders (Count)

Measure Values

Parameters

Primary Region

Secondary Region

Pages

Columns

Rows

AGG(First Order Dat..

Filters

Marks

Line

Color

Size

Label

Detail

Tooltip

Path

Sheet 6

First Order ..

03-01-2014

Primary Region

Central

Secondary Region

East

1 or more Dimensions

1 mark1 row by 1 column

Sheet1Sheet1 (2)Sheet 2Sheet 2 (2)Sheet 3Sheet 3 (2)Sheet 4Sheet 4 (2)Sheet 5Sheet 6Dashboard 1

29°C  
Haze

Search

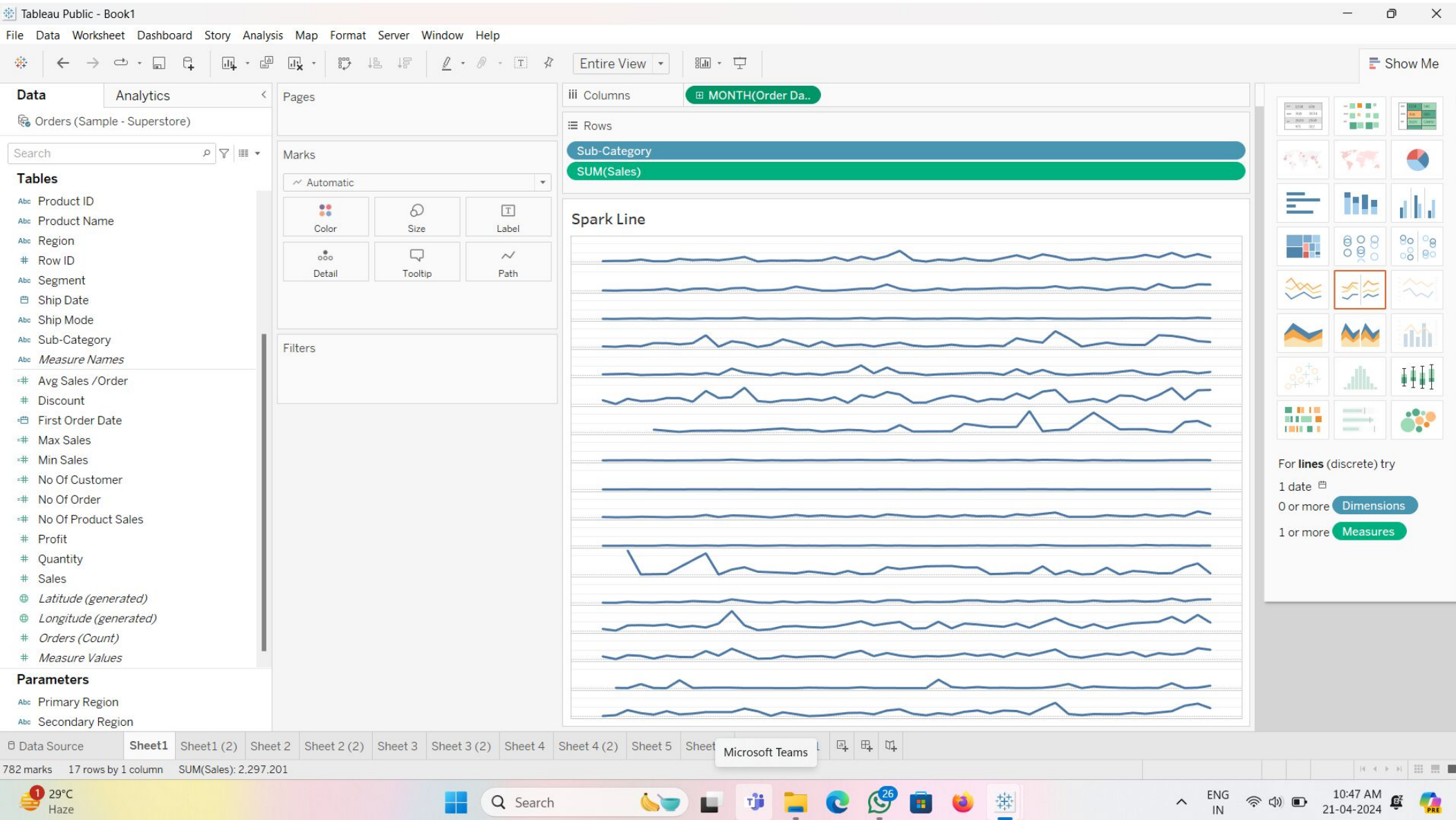
ENG  
IN

10:49 AM  
21-04-2024

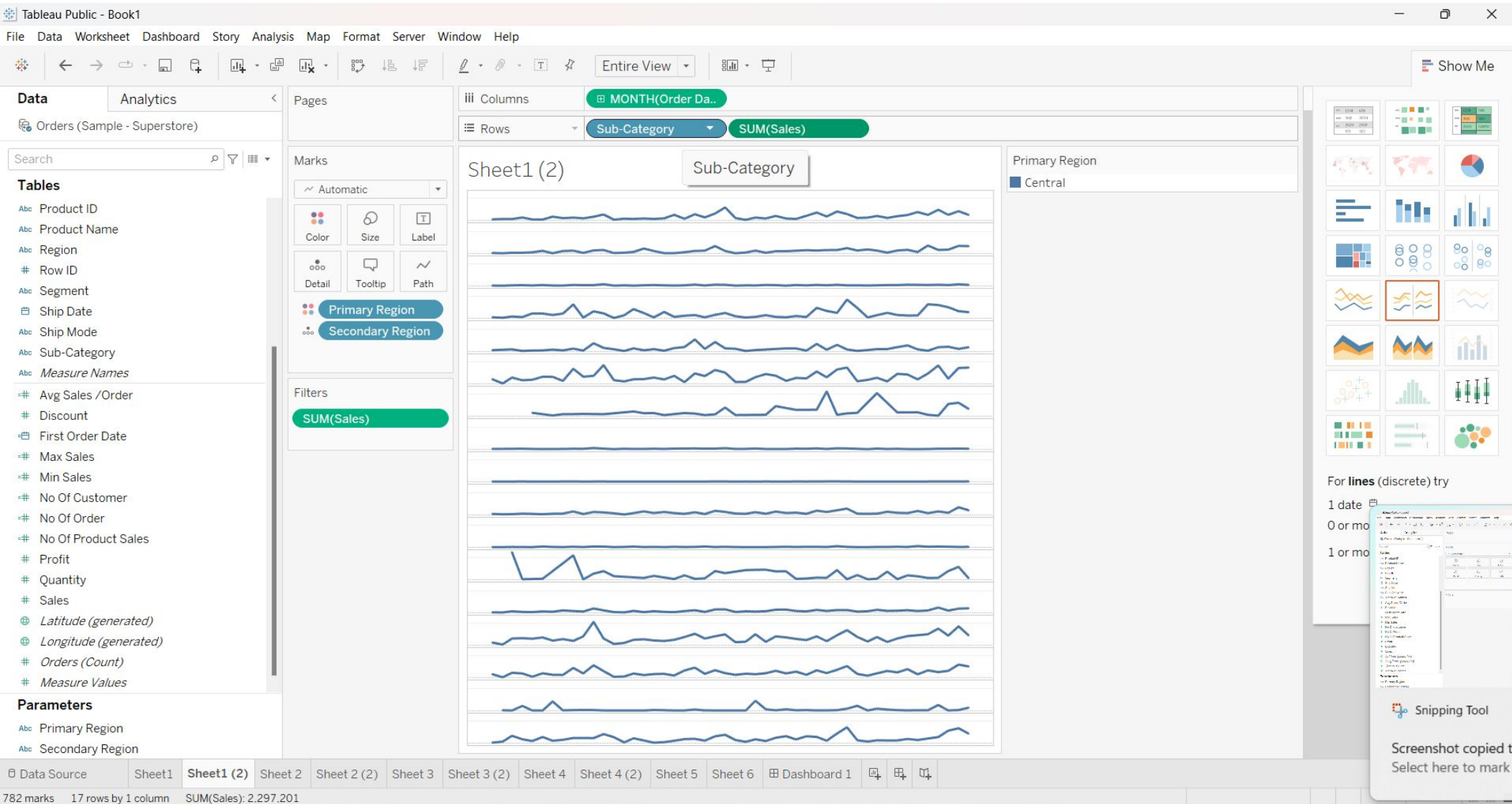
Snipping Tool

Screenshot copied to clipboard and saved  
Select here to mark up and share.









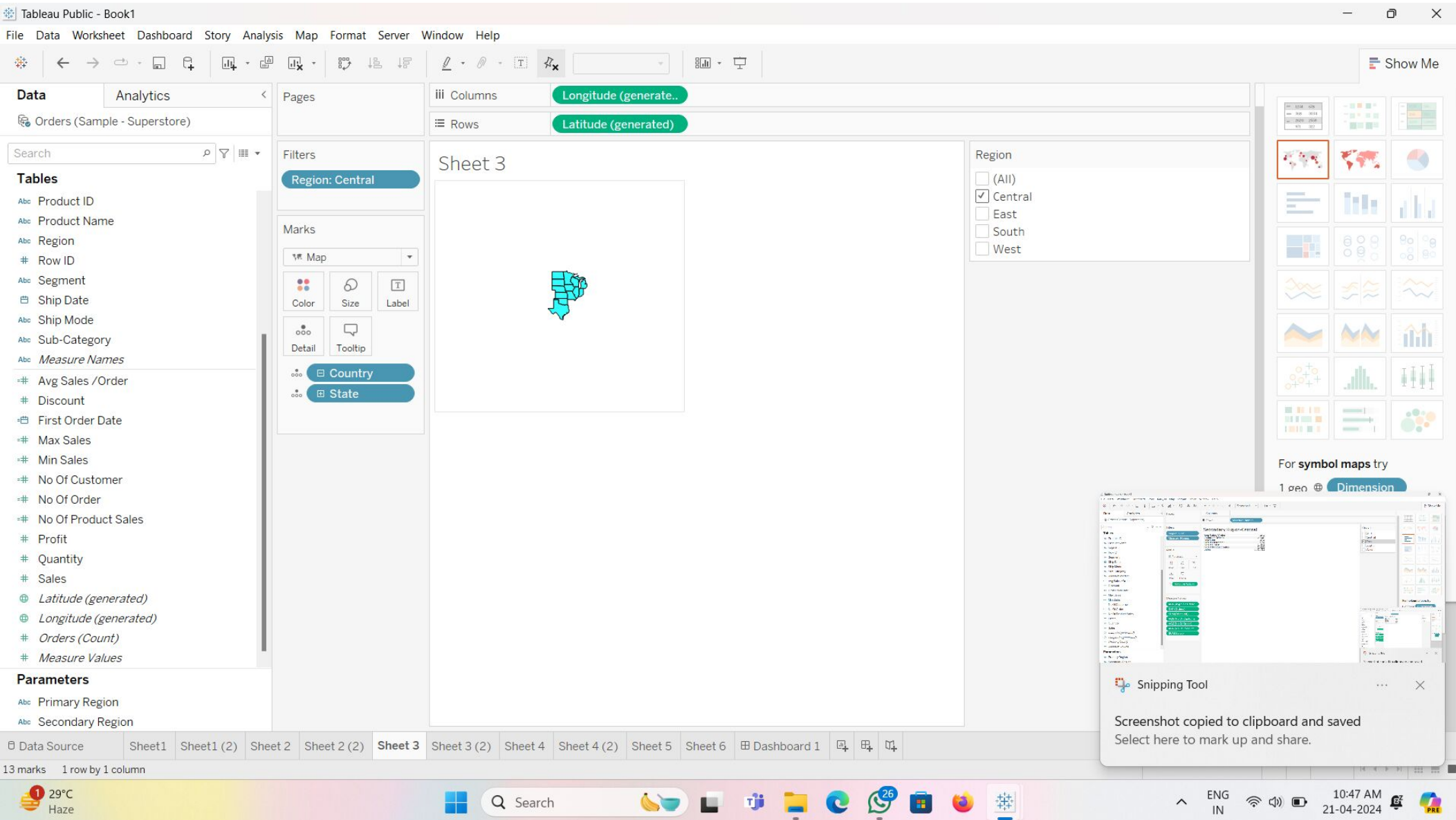




Tableau Public - Book1

FileDataWorksheetDashboardStoryAnalysisMapFormatServerWindowHelp

Analytics

Orders (Sample - Superstore)

Search

Tables

Product ID

Product Name

Region

Row ID

Segment

Ship Date

Ship Mode

Sub-Category

Measure Names

Avg Sales /Order

Discount

First Order Date

Max Sales

Min Sales

No Of Customer

No Of Order

No Of Product Sales

Profit

Quantity

Sales

Latitude (generated)

Longitude (generated)

Orders (Count)

Measure Values

Parameters

Primary Region

Secondary Region

Pages

Filters

Region: Central

Measure Names

Marks

Automatic

Color

Size

Text

Detail

Tooltip

Measure Values

AGG(Avg Sales /Ord..

CNT(Orders)

SUM(Discount)

AGG(No Of Custome..

AGG(No Of Order)

AGG(No Of Product ..

SUM(Sales)

Columns

Rows

Measure Names

Primary Rigion-Central

Avg Sales /Order427

Count of Orders2,323

Discount558

No Of Customer629

No Of Order1,175

No Of Product Sales1,310

Sales501,240

Region

(All)

Central

East

South

West

Show Me

For horizontal bars try

0 or moreDimensions

1 or moreMeasures

Data Source

Sheet1

Sheet1 (2)

Sheet 2

Sheet 2 (2)

Sheet 3

Sheet 3 (2)

Sheet 4

Sheet 4 (2)

Sheet 5

Sheet 6

Dashboard 1

7 marks

7 rows by 1 column

SUM of Measure Values: 507.662

29°C

Haze

Search

ENG IN

10:47 AM

21-04-2024







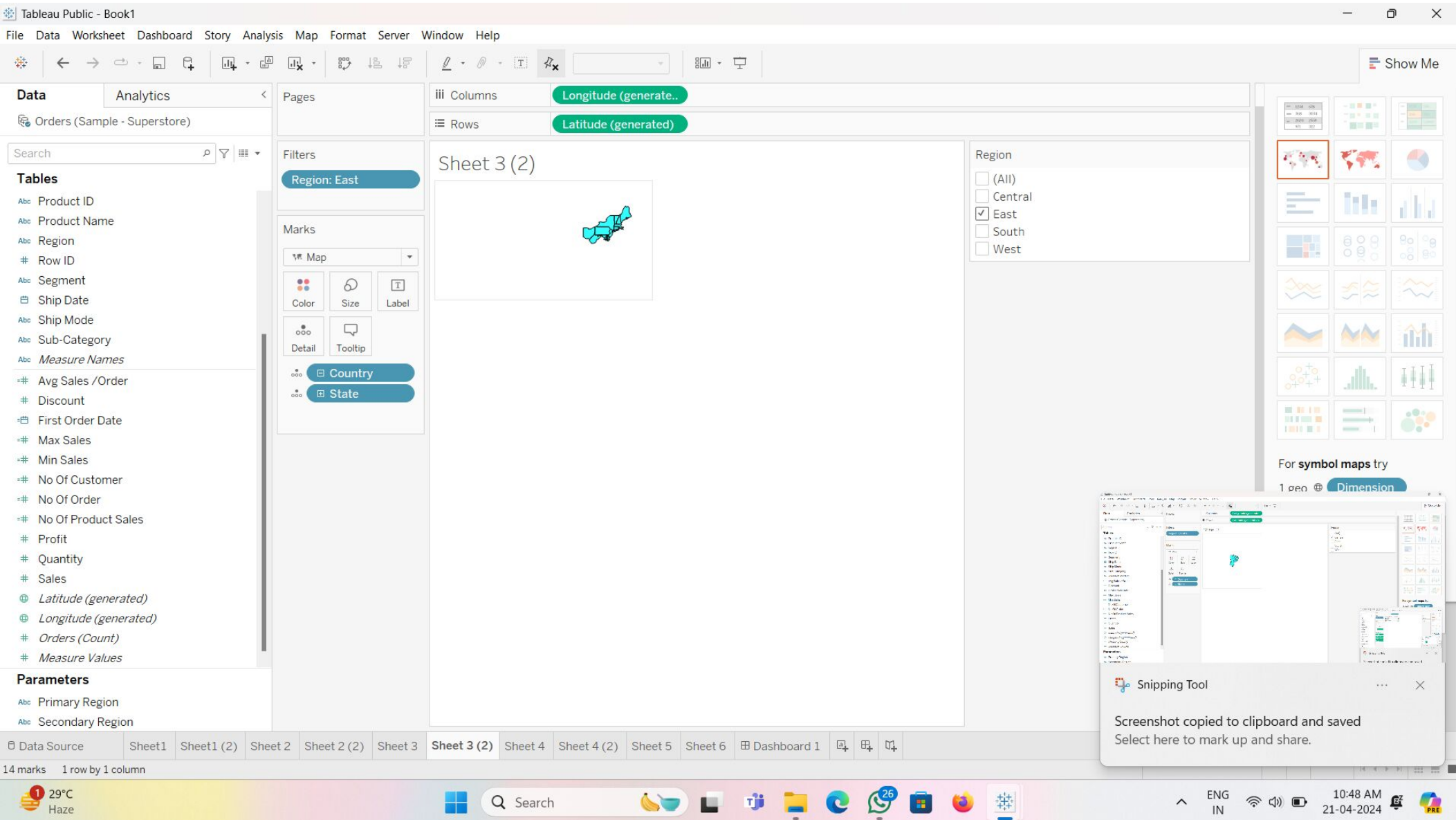


Tableau Public - Book1

FileDataWorksheetDashboardStoryAnalysisMapFormatServerWindowHelp

Analytics

Orders (Sample - Superstore)

Search

Tables

Product ID

Product Name

Region

Row ID

Segment

Ship Date

Ship Mode

Sub-Category

Measure Names

Avg Sales /Order

Discount

First Order Date

Max Sales

Min Sales

No Of Customer

No Of Order

No Of Product Sales

Profit

Quantity

Sales

Latitude (generated)

Longitude (generated)

Orders (Count)

Measure Values

Parameters

Primary Region

Secondary Region

Pages

Filters

Region: East

Measure Names

Marks

Automatic

Color

Size

Text

Detail

Tooltip

Measure Values

AGG(Avg Sales /Ord..

CNT(Orders)

SUM(Discount)

AGG(No Of Custome..

AGG(No Of Order)

AGG(No Of Product ..

SUM(Sales)

Columns

Rows

Measure Names

Secondary Region-Central

Avg Sales /Order

Count of Orders

Discount

No Of Customer

No Of Order

No Of Product Sales

Sales

Region

(All)

Central

East

South

West

For horizontal bars try

0 or more Dimensions

Sheet1

Sheet1 (2)

Sheet2

Sheet2 (2)

Sheet3

Sheet3 (2)

Sheet4

Sheet4 (2)

Sheet5

Sheet6

Dashboard1

7 marks

7 rows by 1 column

SUM of Measure Values: 686.025

29°C

Haze

Search

ENG IN

10:47 AM

21-04-2024

Snipping Tool

Screenshot copied to clipboard and saved

Select here to mark up and share.



