

Filter by City

All

Filter by Room

All

Filter by Room

All

May 22

W 19

W 20

W 21

W 22

W 23

W 24

W 25

W 26

W 27

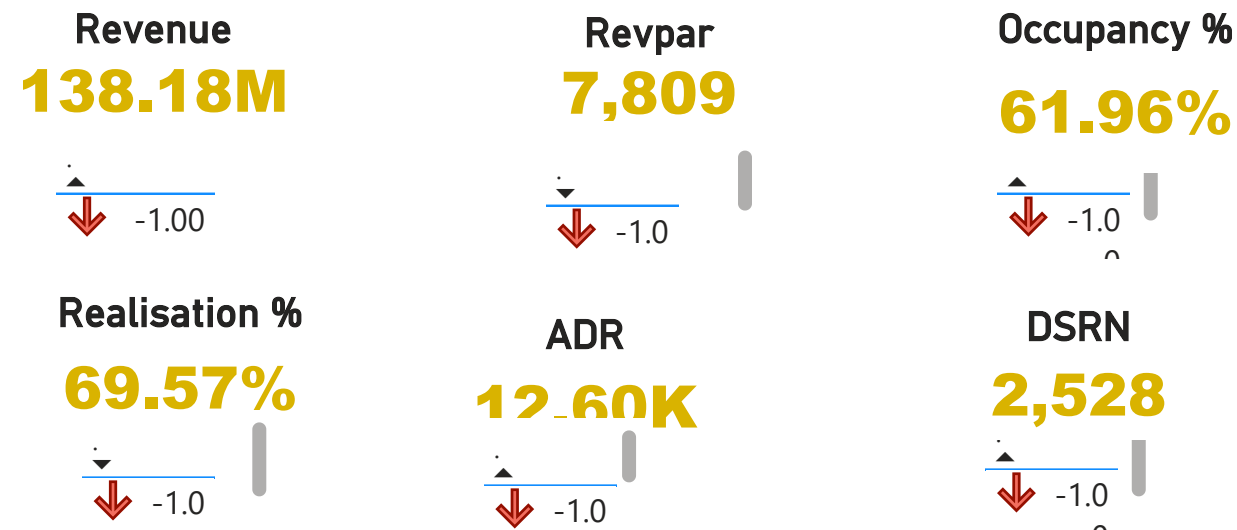
W 28

W 29

W 30

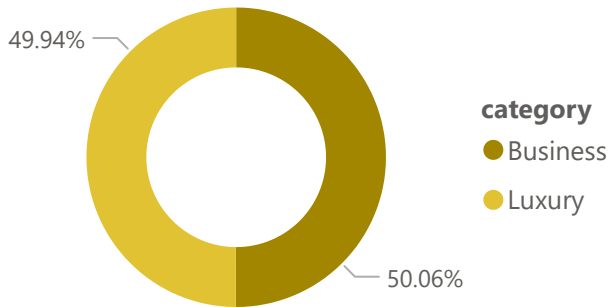
W 31

W 32

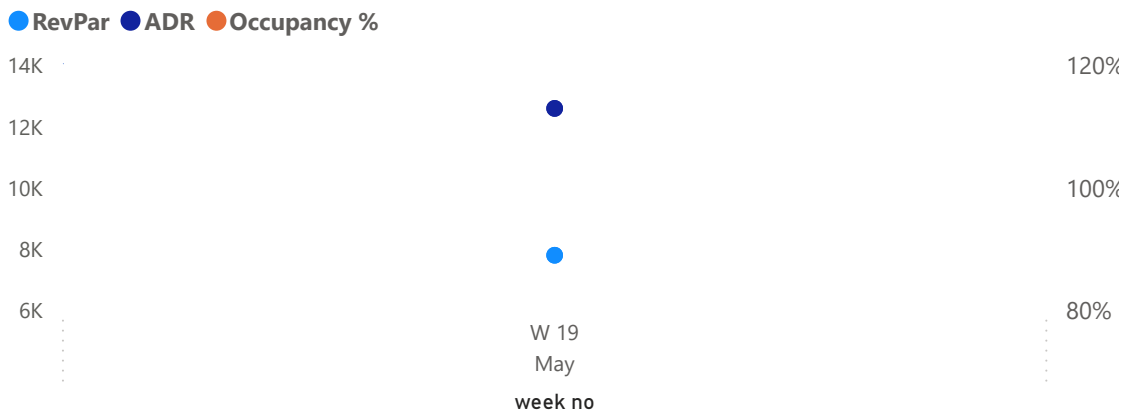


day_type	RevPar	Occupancy %	ADR	Realisation %
weekday	7,558.01	59.94%	12,608.31	69.62%
weekend	8,435.30	67.01%	12,588.21	69.45%
Total	7,808.66	61.96%	12,602.10	69.57%

% Revenue by category



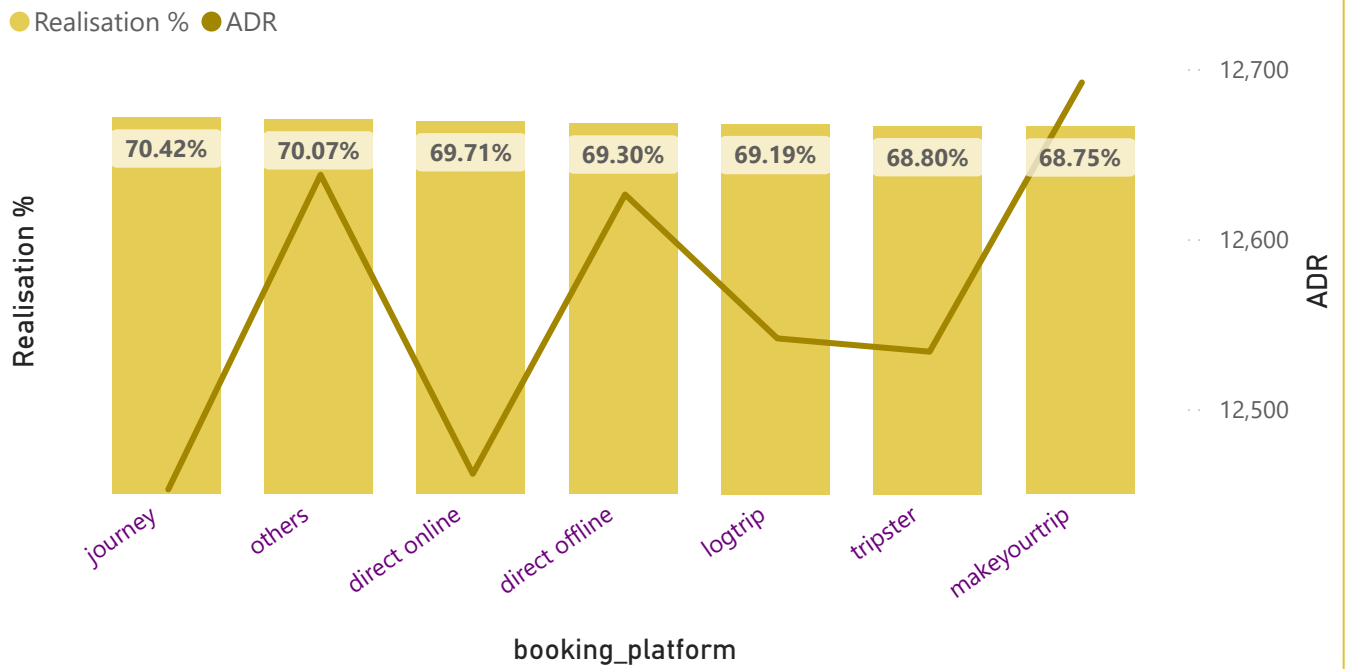
Trends by key matrix



Property by key metrics

property_id	property_name	city	Revenue	RevPar	Occupancy %	ADR	DSRN	DBRN	DURN	Realisation %	cancellation %
17563	Atliq Palace	Mumbai	8M	10,754	70.05%	15,351	104	73	48	66.47%	27.45%
16559	Atliq Exotica	Mumbai	9M	11,103	69.54%	15,967	121	84	58	69.10%	25.81%
16558	Atliq Grands	Delhi	3M	7,994	71.70%	11,149	52	37	26	69.73%	26.05%
18562	Atliq Bay	Hyderabad	6M	6,631	71.07%	9,330	121	86	59	68.27%	27.41%
19562	Atliq Bay	Bangalore	7M	10,369	72.02%	14,397	96	69	50	72.52%	21.49%
19560	Atliq City	Bangalore	7M	9,721	70.27%	13,833	99	70	50	71.87%	23.61%
17559	Atliq Exotica	Mumbai	7M	10,526	70.01%	15,034	101	71	50	70.91%	25.45%
16563	Atliq Palace	Delhi	7M	9,047	72.16%	12,537	117	84	59	69.71%	24.03%
18560	Atliq City	Hyderabad	5M	6,564	71.43%	9,190	109	78	56	71.56%	23.67%
16561	Atliq Blu	Delhi	5M	9,203	70.84%	12,991	73	52	36	70.44%	26.80%
17561	Atliq Blu	Mumbai	6M	9,936	68.57%	14,490	85	58	42	72.06%	23.77%
18561	Atliq Blu	Hyderabad	4M	5,990	71.43%	8,386	107	76	53	69.16%	26.73%
16562	Atliq Bay	Delhi	4M	6,371	56.27%	11,323	98	55	36	64.51%	30.83%
17560	Atliq City	Mumbai	7M	8,085	55.63%	14,533	123	68	47	68.27%	25.68%
18563	Atliq Palace	Hyderabad	4M	5,352	56.41%	9,488	97	55	38	70.23%	25.07%
16560	Atliq City	Delhi	5M	6,936	58.05%	11,950	95	55	41	75.13%	21.50%
17558	Atliq Grands	Mumbai	6M	8,531	58.82%	14,503	102	60	39	65.00%	28.81%
16559	Atliq Exotica	Mumbai	9M	11,103	69.54%	15,967	121	84	58	69.10%	25.81%
Total			138M	7,809	61.96%	12,602	2,528	1,566	1,090	69.57%	25.34%

Realisation % and ADR by booking\_platform



RevPar - revenue per available room | ADR - Average daily rate | DSRN - daily sellable room nights | DURN - Daily utilized room nights | DBRN - Daily booked room nights

Revenue by week no and category

