

# Credit Card Customer Report

Total Revenue

55M

Total Interest

8M

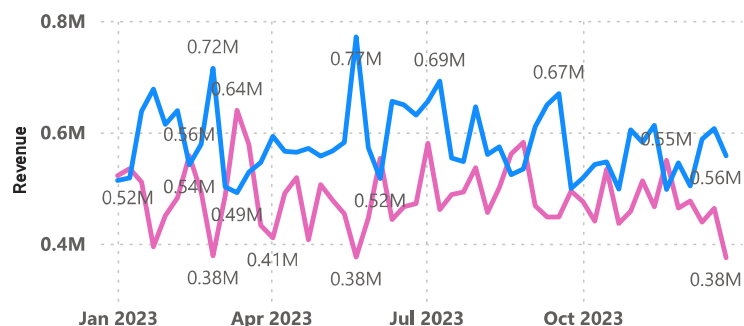
Income

576M

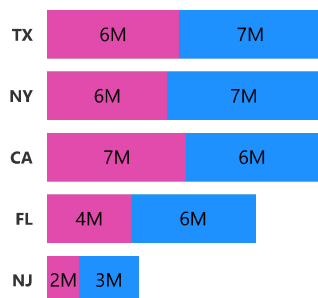
CSS

3.19

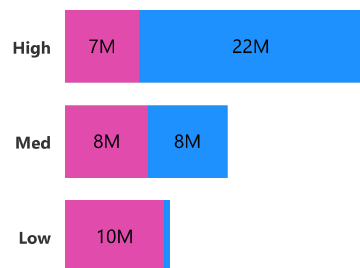
## Revenue vs Gender



## Top 5 states



## Revenue By Income Group



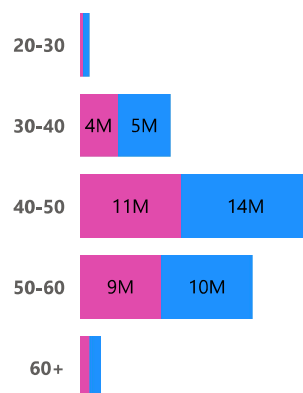
Q4

Q3

Q2

Q1

## Age Group



M

30M

F

25M

Week\_start\_date

All

Swipe

Online

Chip

Silver

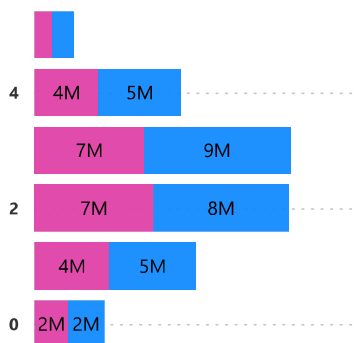
Blue

Gold

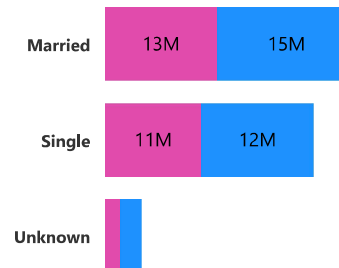
Platinum

| customer_job  | Sum of Revenue | Sum of income | Sum of interest_earned |
|---------------|----------------|---------------|------------------------|
| Businessman   | 17387832.3     | 186959919     | 2539390.3              |
| White-collar  | 10114655.9     | 103930055     | 1441073.9              |
| Selfemployeed | 8261757.8      | 75313288      | 1119741.8              |
| Govt          | 8111701.4      | 88773989      | 1160016.4              |
| Blue-collar   | 6904278.6      | 72262158      | 952800.6               |
| Retirees      | 4535184.2      | 48675030      | 630359.2               |
| Total         | 55315410.2     | 575914439     | 7843382.2              |

## Dependent count



## Marital Status



## Education Level

