

GLOBAL STORE SALES REPORT

Total Sales.

3.41M

Total Profit.

406.94K

Total Qty

48K

Total Shipping cost

364.55K

Select all

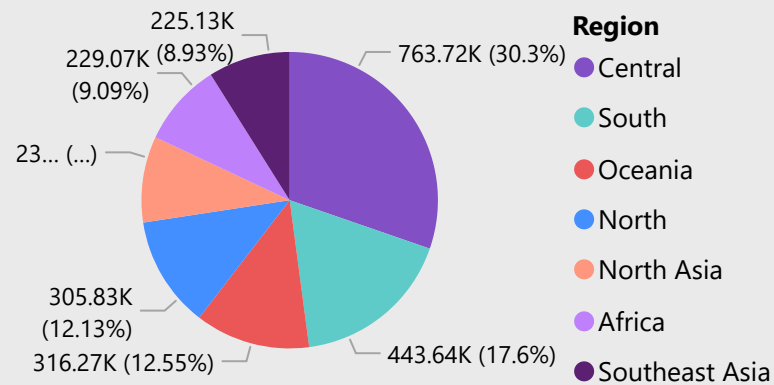
2011

2012

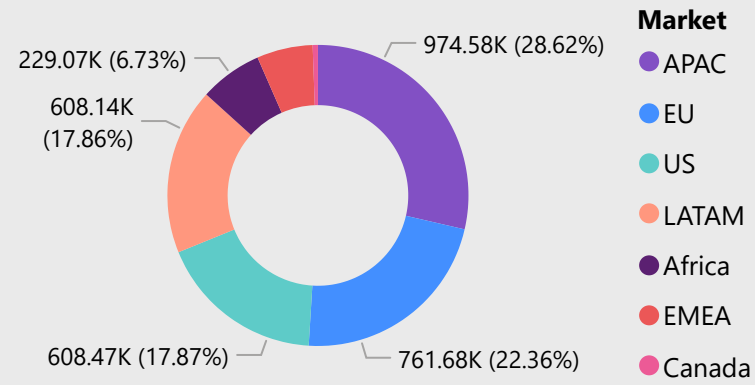
2013

2014

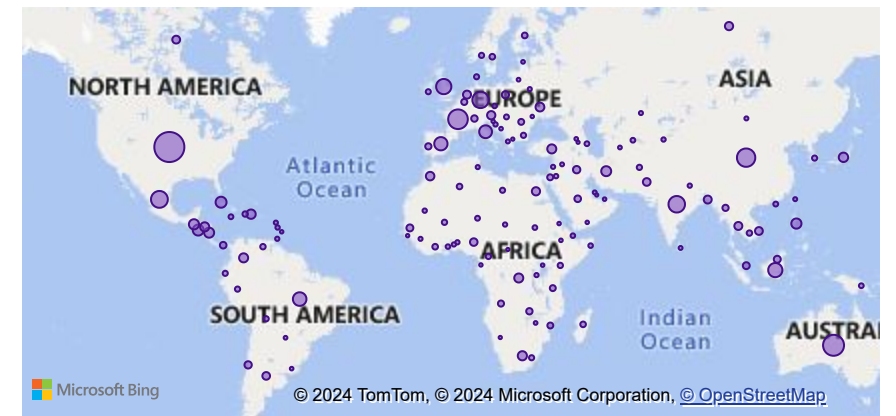
Sum of Sales by Region



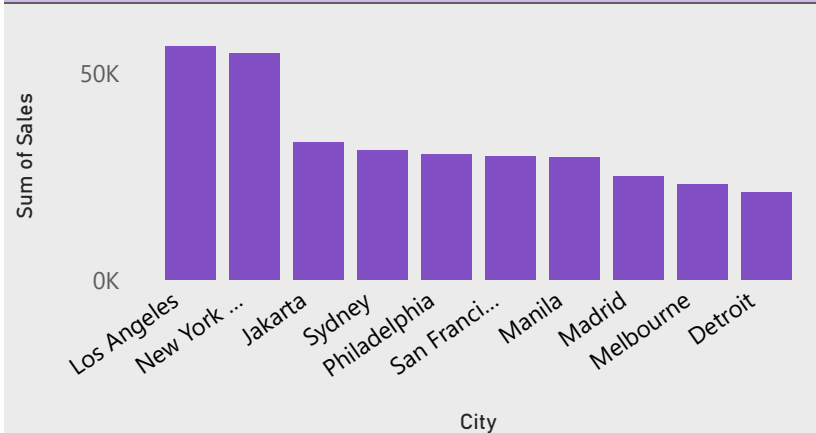
Sum of Sales by Market



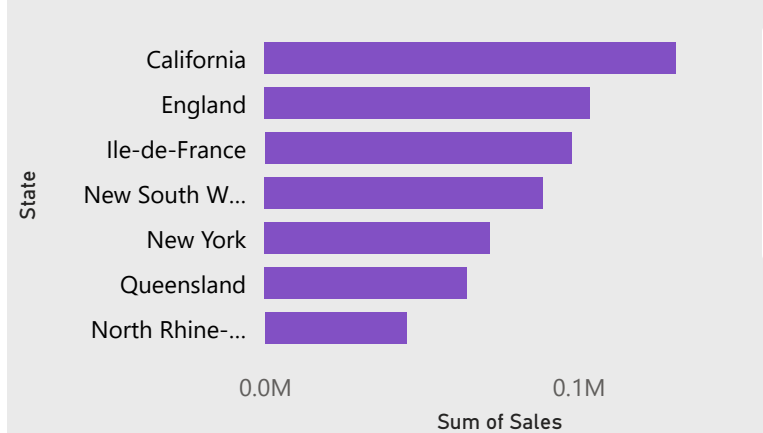
Sum of Sales by Country



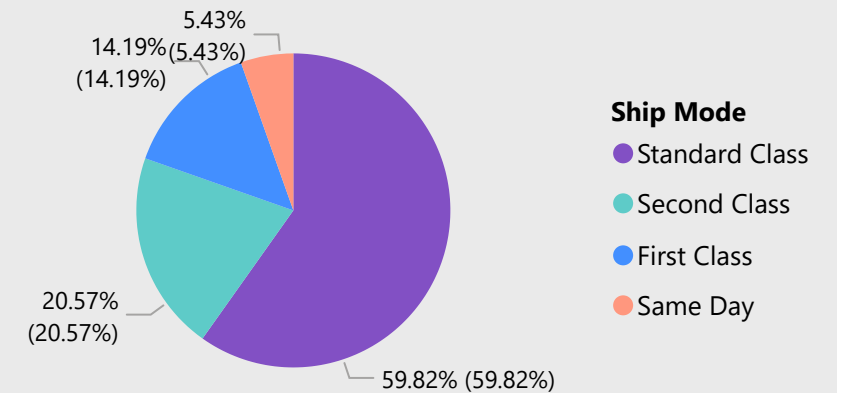
Top 10 cities by sale.



Top 10 states by sales



Percentage of shipping based on ship mode



Market	Sum of Sales
Africa	7,83,773.21
APAC	35,85,744.13
Canada	66,928.17
EMEA	8,06,161.31
EU	29,38,089.06
LATAM	21,64,605.17
US	22,97,200.86
Total	1,26,42,501.91

Ship Mode	%GT Count of Order ID
First Class	15.26%
Same Day	5.38%
Second Class	20.45%
Standard Class	60.53%
Total	100.00%

Region	Sum of Sales
Africa	7,83,773.21
Canada	66,928.17
Caribbean	3,24,280.86
Central	28,22,302.52
Central Asia	7,52,826.57
East	6,78,781.24
EMEA	8,06,161.31
North	12,48,165.60
North Asia	8,48,309.78
Oceania	11,00,184.61
South	16,00,907.04
Southeast Asia	8,84,423.17
West	7,25,457.82
Total	1,26,42,501.91

City	Sum of Sales
Zwolle	150.5
Zwickau	99.0
Zwedru	49.4
Zurich	10,687.8
Zunyi	1,560.0
Zlatoust	1,390.3
Zinder	362.7
Zilina	60.1
Zihuatanejo	537.2
Ziguinchor	617.4
Zigong	2,961.6
Zielona Gora	503.0
Zhytomyr	4,481.0
Zhukovo	701.0
Total	1,26,42,501.9

State	Sum of Shipping Cost
Abia	122.45
Abruzzi	487.07
Abuja Capital Territory	8.07
Aceh	45.48
Acre	91.02
Ad Dawhah	689.25
Adamaoua	75.73
Adamawa	19.37
Adana	450.46
Adiyaman	53.40
Afyonkarahisar	3.67
Aichi	144.42
'Ajman	18.09
Total	13,52,815.70

