



Global Financial Performance Dashboard: Sales, Profit, and Discounts Analysis

Total Profit	Total Sales	Total Units Sold	Total COGS
13.02M	92.31M	861.13K	79.30M

Product

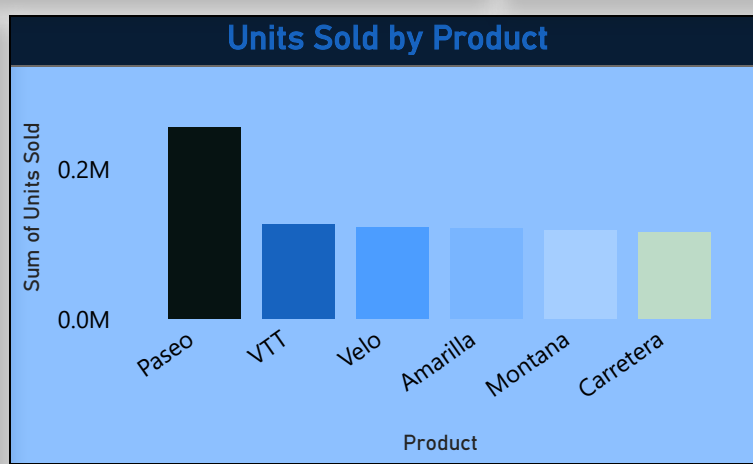
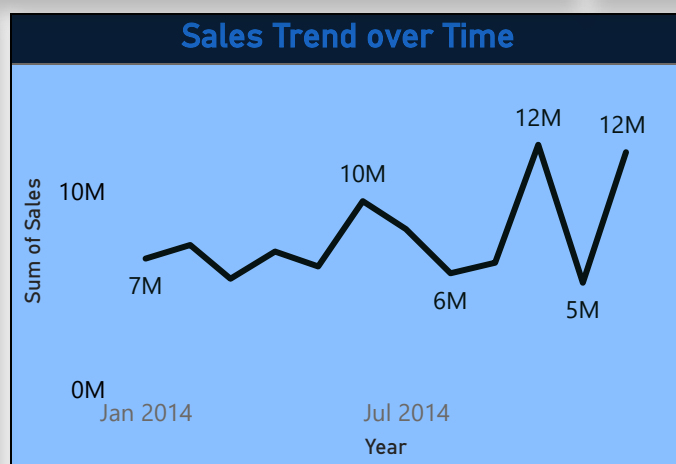

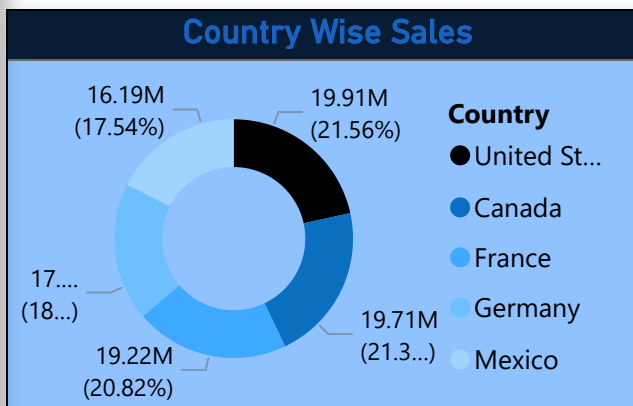
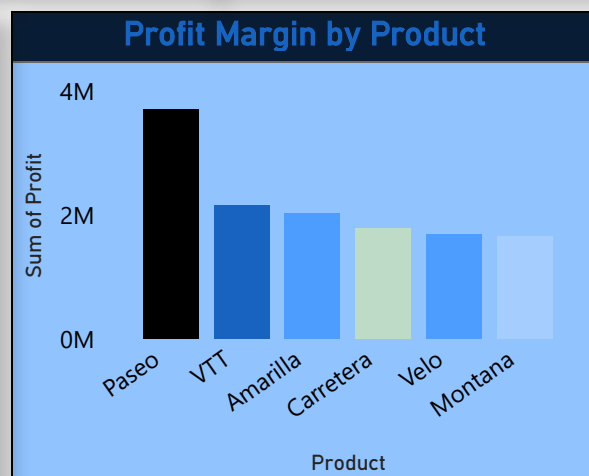
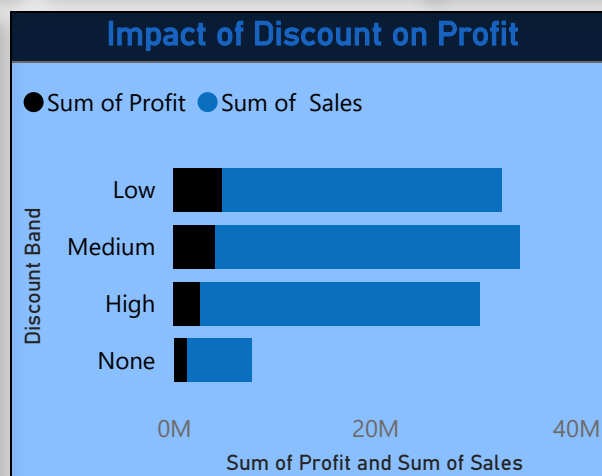
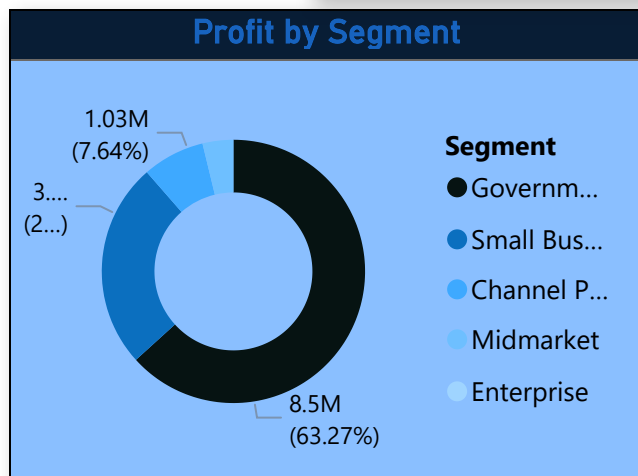
Select all Amarilla Carretera

Montana Paseo Velo

VTT

Year

Select all 2013 2014



- REPORT OF SALE IN 2013
- REPORT OF SALE IN 2014
- REPORT OF TOP SELLING PRODUCT PASEO



Segment	Sum of Profit
Channel Partners	13,16,803.14
Enterprise	-6,14,545.63
Government	1,13,88,173.17
Midmarket	6,60,103.08
Small Business	41,43,168.50
Total	1,68,93,702.26

Product	Sum of Profit
Paseo	47,97,437.95
VTT	30,34,608.02
Amarilla	28,14,104.06
Velo	23,05,992.47
Montana	21,14,754.88
Carretera	18,26,804.89
Total	1,68,93,702.26

Product	Sum of Units Sold
Amarilla	1,55,315.00
Carretera	1,46,846.00
Montana	1,54,198.00
Paseo	3,38,239.50
Velo	1,62,424.50
VTT	1,68,783.00
Total	11,25,806.00

Country	Sum of Sales
Canada	2,48,87,654.89
France	2,43,54,172.28
Germany	2,35,05,340.82
Mexico	2,09,49,352.11
United States of America	2,50,29,830.17
Total	11,87,26,350.26