

Wholesaler Customer Analysis

Sheet 1

MILK
2,550,357

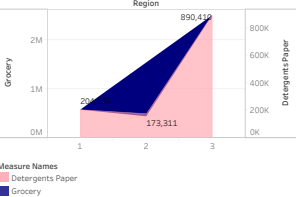
Sheet 2

GROCERY
3,498,562

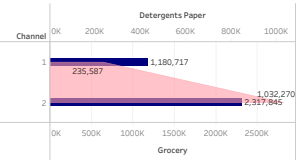
Sheet 3

FRESH
5,280,131

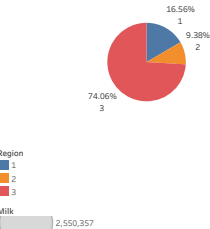
Sheet 4



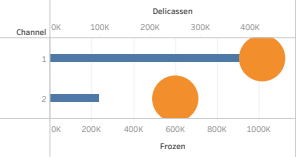
Sheet 5



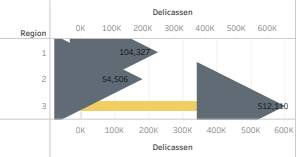
Sheet 6



Sheet 7



Sheet 8



Sheet 9

