

# Credit Card Customer Report

Revenue

55M

Total Interest

8M

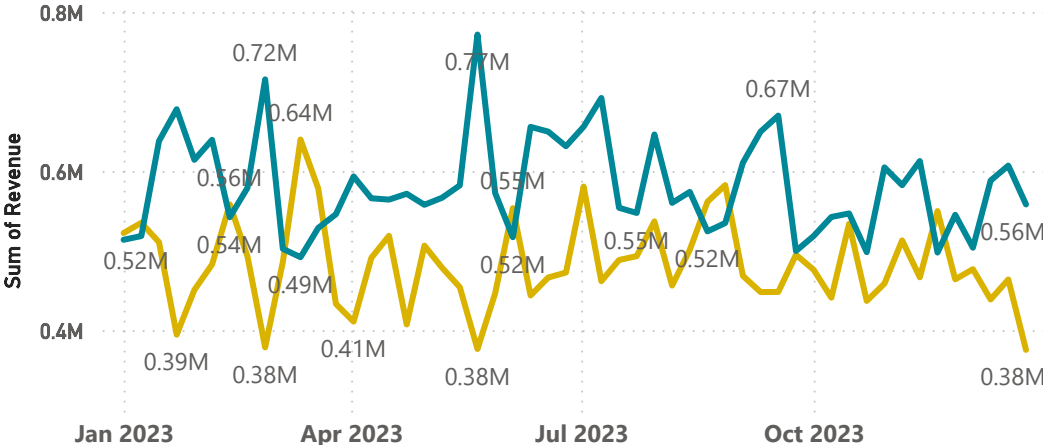
Total Income

576M

Customer S.S

3.19

Revenue vs Gender



Q4

Q3

Q2

Q1

Week\_Start\_Date

All

Low

Medium

High

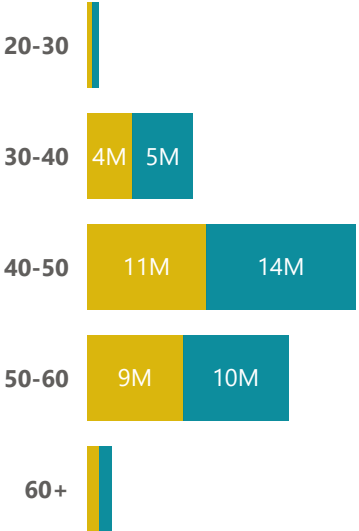
Silver

Blue

Gold

Platinum

Age Group



M

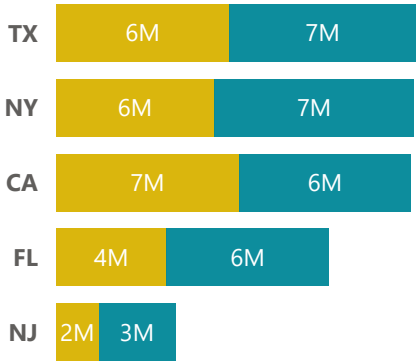
F

30M

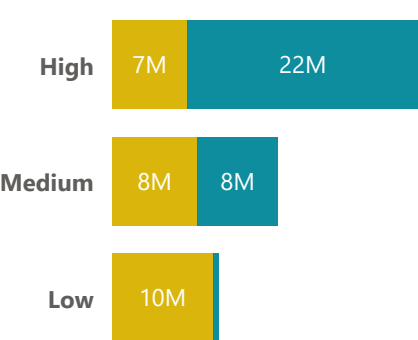
25M

Customer_Job	Revenue	Total_Trans_Amt	Total Income
White-collar	10114656	8221742	103930055
Selfemployed	8261758	6395026	75313288
Retirees	4535184	3623120	48675030
Govt	8111701	6507875	88773989
Businessman	17387832	14285412	186959919
Blue-collar	6904279	5488838	72262158
Total	55315410	44522013	575914439

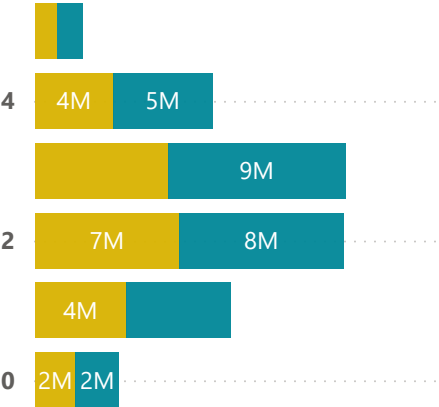
Top 5 States



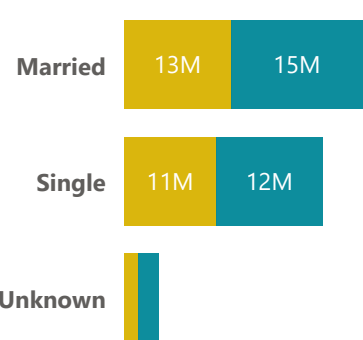
Salary Group



DependentCount



Marital Statues



Education Level

