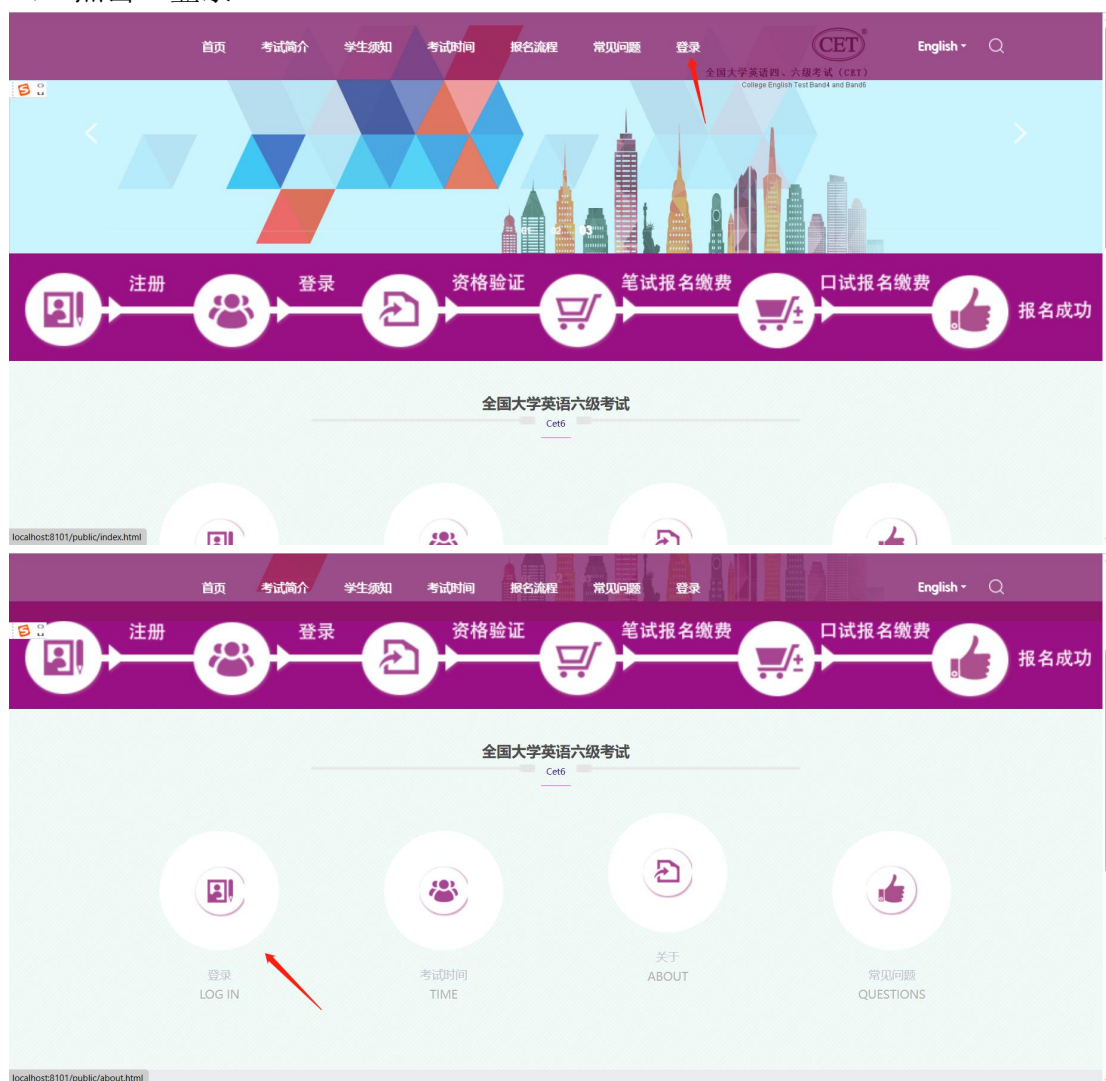


# 全国大学英语四六级考试（CET）报名流程截图

## 一. 报名流程

1、登录全国大学英语四、六级考试（CET）报名网站：  
<http://10.130.7.110:9527/public/index.html> 推荐浏览器：火狐浏览器、谷歌浏览器、IE9+、360 浏览器（选择极速模式）

2、点击“登录”



3. 选择考点省份，输入用户名及密码，点击“登录”：（若没有账号点击“立即注册”。）



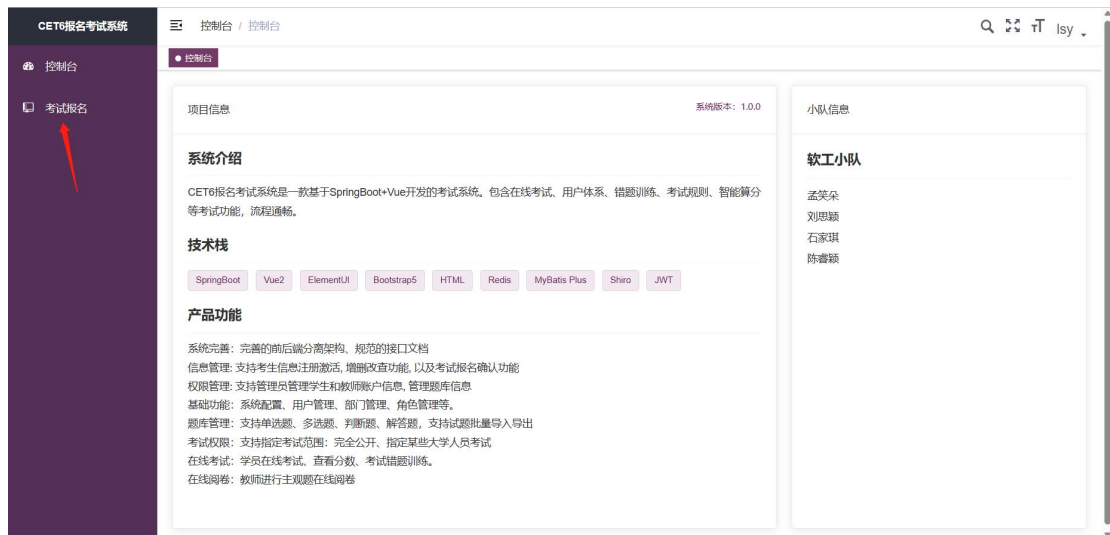
The image shows the login page of the CET6 Registration Exam System. The page has a purple background with a white central box. At the top of the box is the title "CET6报名考试系统". Below the title is a tab labeled "用户登录". There are two input fields: the first is for the username, containing the placeholder text "person", and the second is for the password, containing six dots. Below these fields is a large purple button labeled "登录". A red arrow points to this button. To the right of the button is a link labeled "立即注册".

4. 若没有账号点击“立即注册”，输入用户名、真实姓名、密码后，点击“注册”。

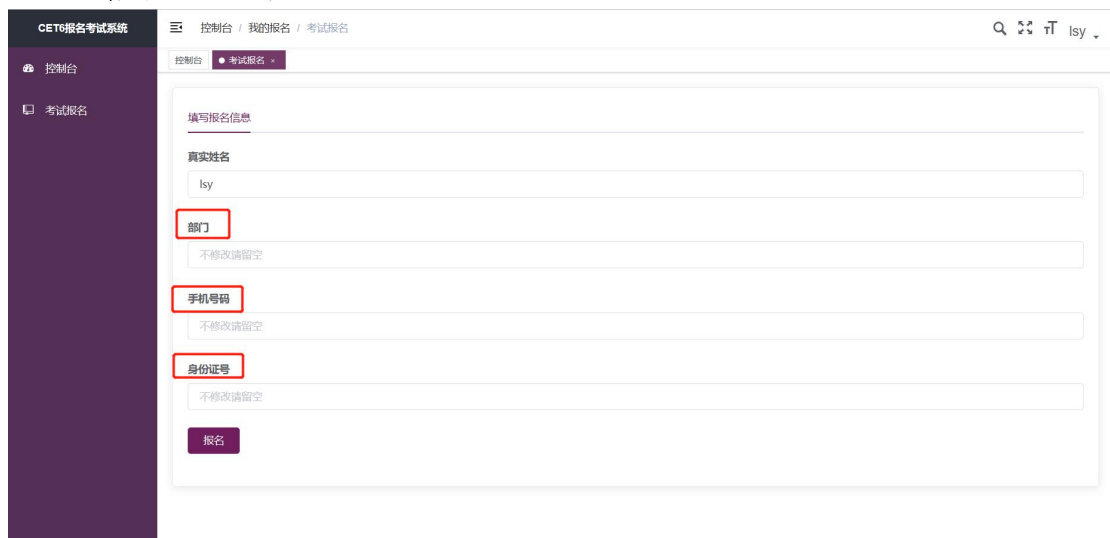


The image shows the registration page of the CET6 Registration Exam System. The page has a purple background with a white central box. At the top of the box is the title "CET6报名考试系统". Below the title is a tab labeled "用户注册". There are three input fields: the first is for the username, containing the placeholder text "用户名"; the second is for the real name, containing the placeholder text "person"; and the third is for the password, containing six dots and an eye icon to toggle visibility. Below these fields is a large purple button labeled "注册". A red arrow points to this button. To the right of the button is a link labeled "已有账号".

5. 进入后台系统中，点击“考试报名”：



6. 进入“考试报名”界面，输入考生部门、手机号码、身份证号等相关信息，点击“报名”进行报名：



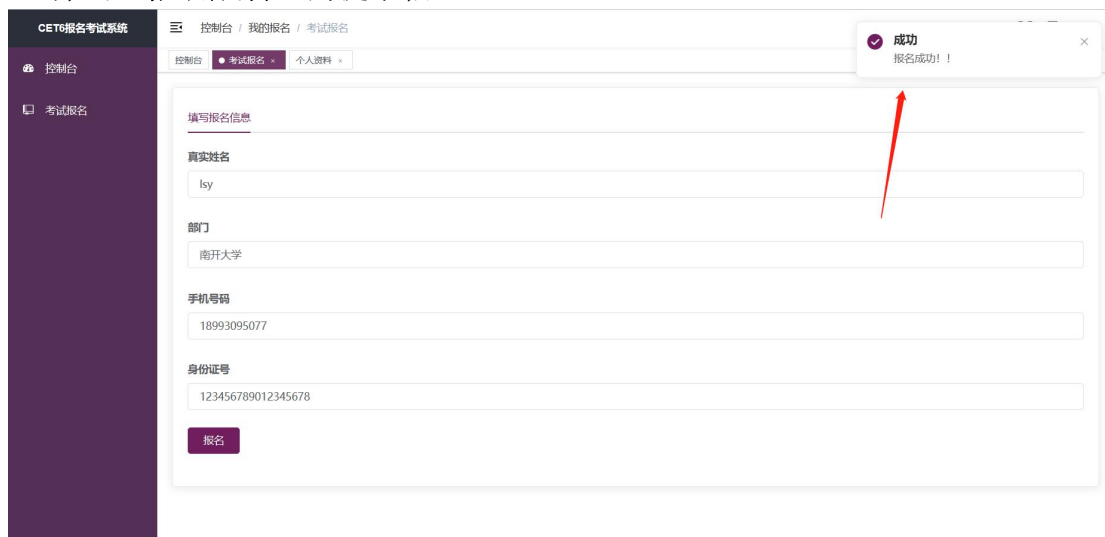
7. 扫描弹出的二维码图片，进行缴费：



8. 支付完成后，点击右上角关闭二维码图片：

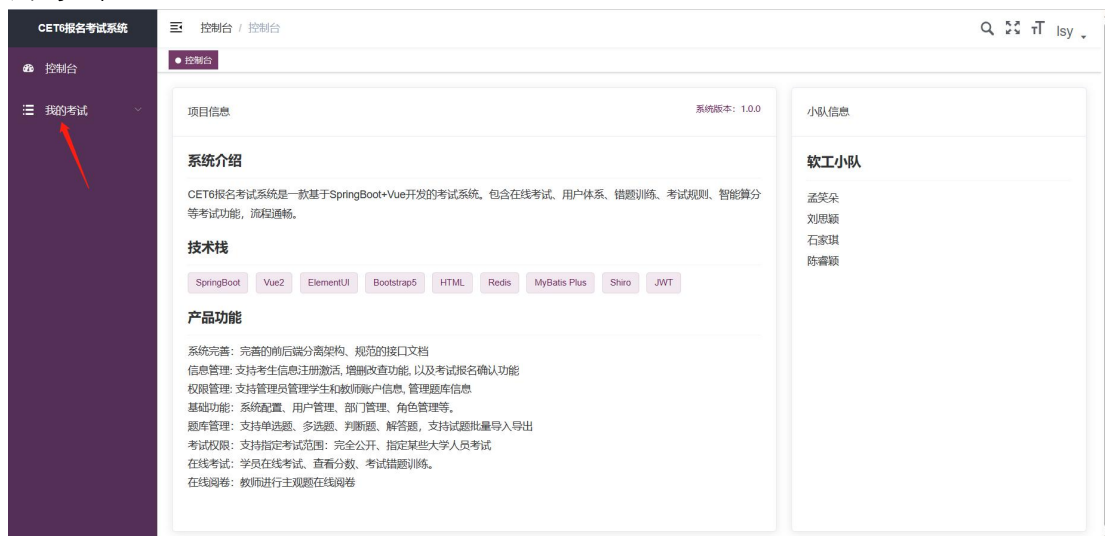


9. 弹出“报名成功”的提示信息：

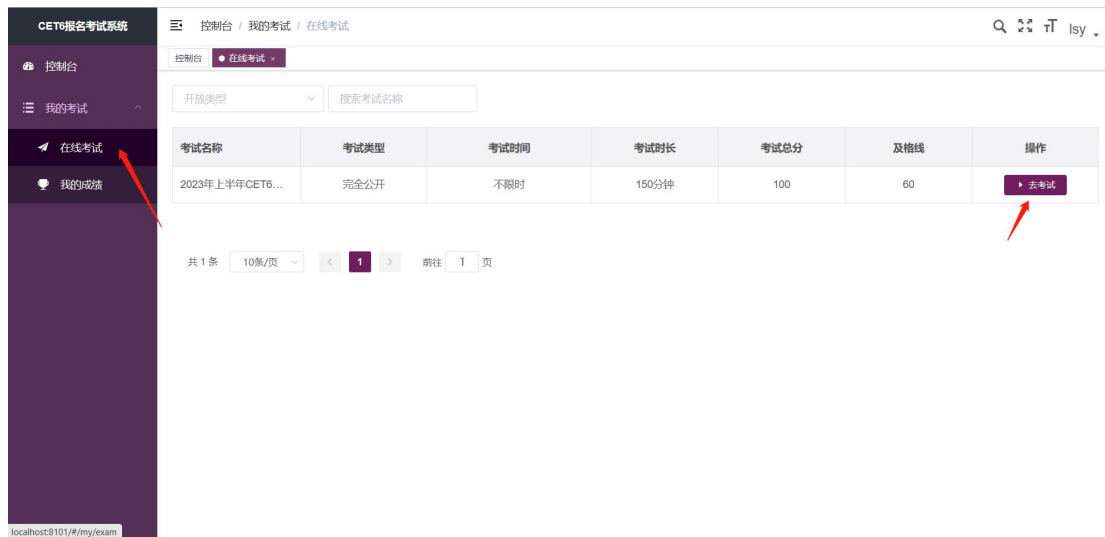


10. 缴费完成后，需要等待管理员对报名资格进行核验。

11. 资格核验完成后，考生需再次登录后台系统，如果报名成功，即可看到“我的考试”：



12. 点击“在线考试”后，点击“去考试”：



13. 点击“开始考试”，即可进入考试界面：

