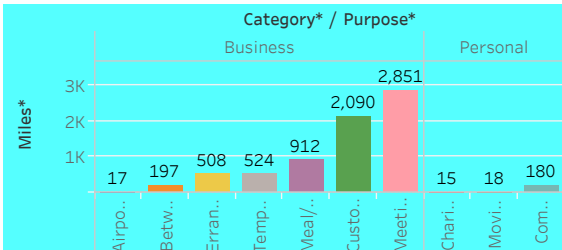
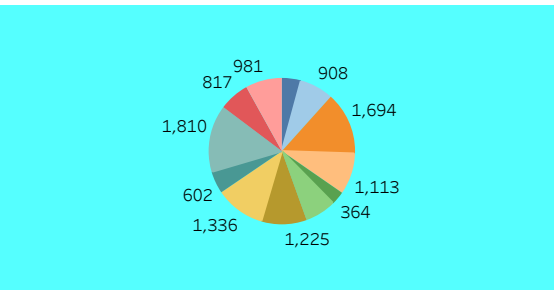


Miles Covered per Category and Purpose Analysis



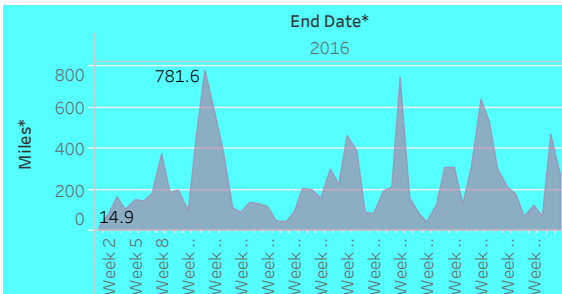
Month wise Uber Miles Analysis




Month of End Date*

- January 2016
- February 2016
- March 2016
- April 2016
- May 2016
- June 2016
- July 2016
- August 2016
- September 2016
- October 2016
- November 2016
- December 2016

Week wise Uber Miles Analysis



Hour wise Uber Trips Analysis



Miles*

12,205

Purpose*

- Airport/Travel
- Between Offices
- Charity (\$)
- Commute
- Customer Visit
- Errand/Supplies
- Meal/Entertain
- Meeting
- Moving
- Temporary Site

Quarter wise Uber Trips Analysis

