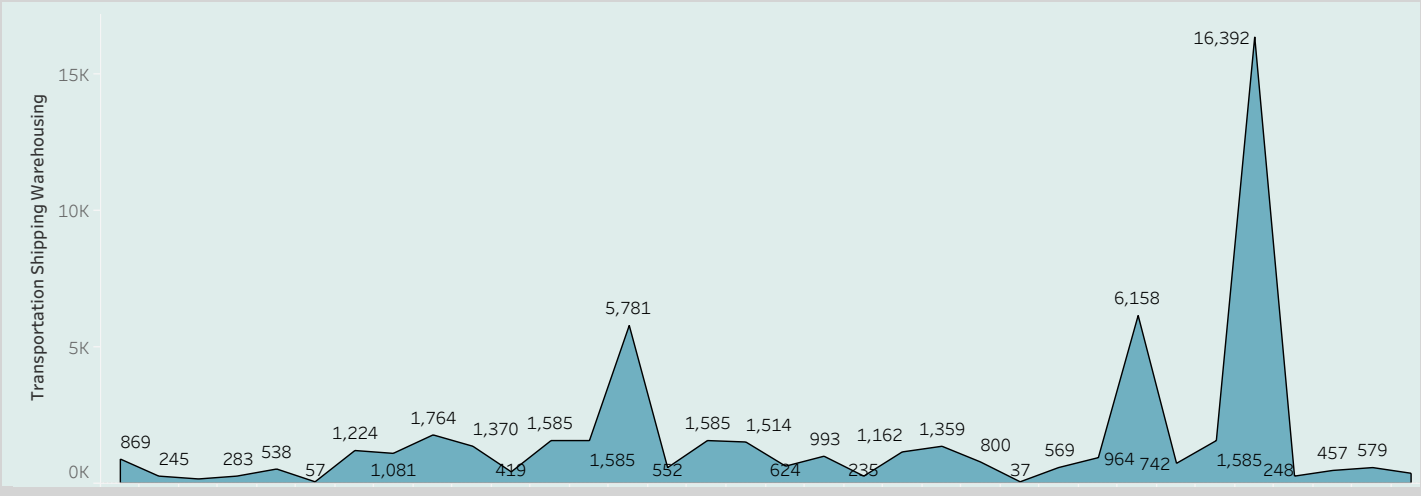


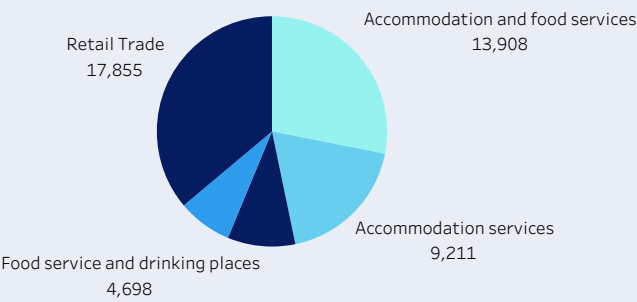
EXPENSES - 2

Transportation :This density map repres..	Taxes And Licenses	Employee Cost: the split bar chart repre..	Fuel : This pie illustrates represen..	Maintenance Of Building
---	--------------------	--	--	-------------------------



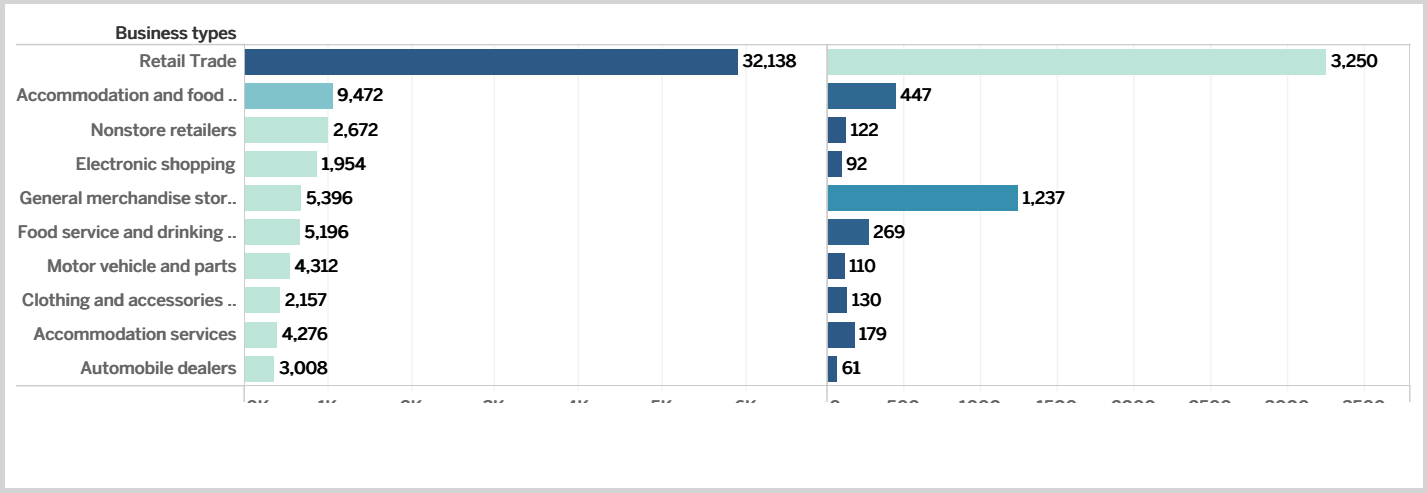
EXPENSES - 2

Transportation :This density map repres..	Taxes And Licenses	Employee Cost: the split bar chart repre..	Fuel : This pie illustrates represen..	Maintenance Of Building
---	--------------------	--	--	-------------------------



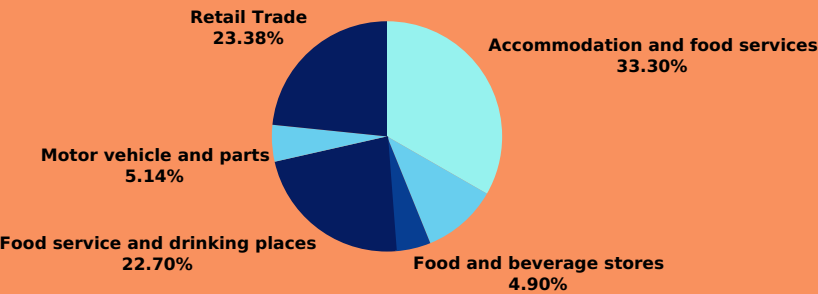
EXPENSES - 2

Transportation :This density map repres..	Taxes And Licenses	Employee Cost: the split bar chart repre..	Fuel : This pie illustrates represen..	Maintenance Of Building
---	--------------------	--	--	-------------------------



EXPENSES - 2

Transportation :This density map repres..	Taxes And Licenses	Employee Cost: the split bar chart repre..	Fuel : This pie illustrates represen..	Maintenance Of Building
---	--------------------	--	--	-------------------------



EXPENSES - 2

Transportation :This density map repres..	Taxes And Licenses	Employee Cost: the split bar chart repre..	Fuel : This pie illustrates represen..	Maintenance Of Building
---	--------------------	--	--	-------------------------

