

# Cucumber Report

Jan 9, 2024, 7:12:33 PM

Start : Jan 09, 7:12:07.095 PM

End : Jan 09, 7:12:32.325 PM

Duration : 25.230 s

Features

Scenarios

Steps

PASSED - 0  
FAILED - 1  
SKIPPED - 0

PASSED - 0  
FAILED - 1  
SKIPPED - 0

PASSED - 5  
FAILED - 1  
SKIPPED - 1



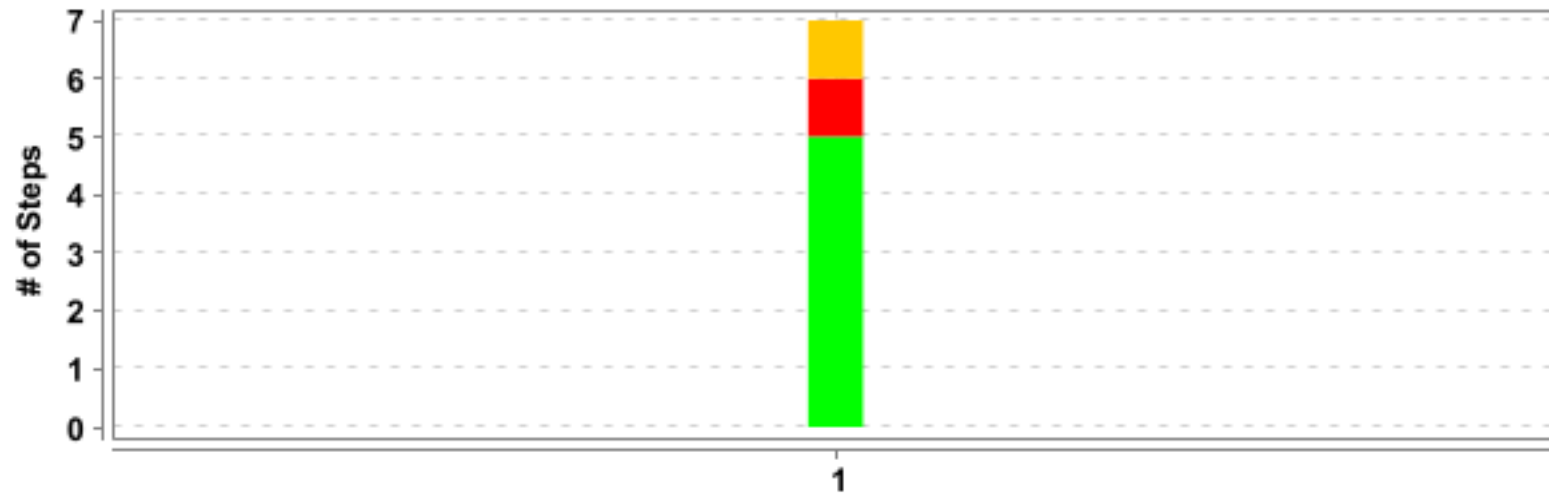
Feature		Scenario				Step			
Name	Duration	T	P	F	S	T	P	F	S
<u>Add to Cart functionality on Tutorialsninja website</u>	25.230 s	1	0	1	0	7	5	1	1

#	Feature Name	Scenario Name
1	<u>Add to Cart functionality on Tutorialsninja website</u>	<u>Adding a product to the cart</u>

<b>TAG</b>	<b>Scenario</b>				<b>Feature</b>			
<b>Name</b>	<b><i>T</i></b>	<b><i>P</i></b>	<b><i>F</i></b>	<b><i>S</i></b>	<b><i>T</i></b>	<b><i>P</i></b>	<b><i>F</i></b>	<b><i>S</i></b>
@AddingProductToCart	1	0	1	0	1	0	1	0
@TutorialsNinjaAddtoCart	1	0	1	0	1	0	1	0





#	Feature Name	T	P	F	S	Duration
1	Add to Cart functionality on Tutorialsninja website	1	0	1	0	25.230 s

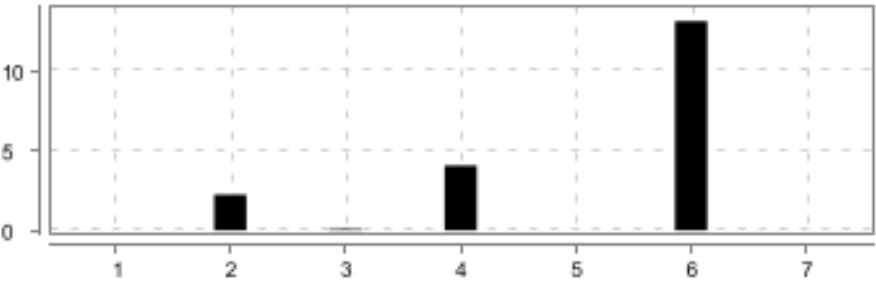



#	Feature Name	Scenario Name	T	P	F	S	Duration
1	<u>Add to Cart functionality on Tutorialsninja website</u>	<u>Adding a product to the cart</u>	7	5	1	1	25.224 s

## Add to Cart functionality on Tutorialsninja website

<b>FAILED</b>	<b>DURATION - 25.230 s</b>	Scenarios Total - 1 Pass - 0 Fail - 1 Skip - 0		Steps Total - 7 Pass - 5 Fail - 1 Skip - 1	
/ 7:12:07.095 PM // 7:12:32.325 PM /					

## Adding a product to the cart

<b>FAILED</b>	<b>DURATION - 25.224 s</b>		Steps Total - 7 Pass - 5 Fail - 1 Skip - 1	
/ 7:12:07.101 PM // 7:12:32.325 PM /				
Add to Cart functionality on Tutorialsninja website				
@AddingProductToCart @TutorialsninjaAddtoCart				

#	Step / Hook Details	Status	Duration
1	Given I have navigated to the Tutorialsninja homepage	PASSED	0.000 s
2	When I enter a valid product name "Samsung Galaxy" in the search bar	PASSED	2.242 s
3	And I initiate the product search clicking on the search button	PASSED	0.088 s
4	Then I should see a list of products related to the search term in the product search	PASSED	4.059 s
5	When I click on the add to cart button for "Samsung Galaxy"	PASSED	0.004 s
6	Then I should see the product added successfully to the cart message  org.openqa.selenium.NoSuchElementException: no such element: Unable to locate element: {"method":"xpath","selector":"//div[@class='alert alert-success alert-dismissible']"} (Session info: chrome=120.0.6099.199) For documentation on this error, please visit: https://www.selenium.dev/documentation/webdriver/troubleshooting/errors#no-such-element-exception Build info: version: '4.15.0', revision: '1d14b5521b' System info: os.name: 'Windows 11', os.arch: 'amd64', os.version: '10.0', java.version: '19.0.1' Driver info: org.openqa.selenium.chrome.ChromeDriver Command: [bb6840c79f48643957697347bb051118, findElement {using=xpath, value=//div[@class='alert alert-success alert-dismissible']}] Capabilities {acceptInsecureCerts: false, browserName: chrome, browserVersion: 120.0.6099.199, chrome: {chromedriverVersion: 120.0.6099.109 (3419140ab66..., userDataDir: C:\Users\Owner\AppData\Loca...}, fedcm:accounts: true, goog:chromeOptions: {debuggerAddress: localhost:62086}, networkConnectionEnabled: false, pageLoadStrategy: none, platformName: windows, proxy: Proxy(), se:cdp: ws://localhost:62086/devtoo..., se:cdpVersion: 120.0.6099.199, setWindowRect: true, strictFileInteractability: false, timeouts: {implicit: 0, pageLoad: 300000, script: 30000}, unhandledPromptBehavior: dismiss and notify, webauthn:extension:credBlob: true, webauthn:extension:largeBlob: true, webauthn:extension:minPinLength: true, webauthn:extension:prf: true, webauthn:virtualAuthenticators: true} Session ID: bb6840c79f48643957697347bb051118	FAILED	13.115 s

#	Step / Hook Details	Status	Duration
	<pre> at java.base/jdk.internal.reflect.DirectConstructorHandleAccessor.newInstance(DirectConstructorHandleAccessor.java:67) at java.base/java.lang.reflect.Constructor.newInstanceWithCaller(Constructor.java:500) at java.base/java.lang.reflect.Constructor.newInstance(Constructor.java:484) at org.openqa.selenium.remote.codec.w3c.W3CHttpResponseCodec.createException(W3CHttpResponseCodec.java:200) at org.openqa.selenium.remote.codec.w3c.W3CHttpResponseCodec.decode(W3CHttpResponseCodec.java:133) at org.openqa.selenium.remote.codec.w3c.W3CHttpResponseCodec.decode(W3CHttpResponseCodec.java:52) at org.openqa.selenium.remote.HttpCommandExecutor.execute(HttpCommandExecutor.java:191) at org.openqa.selenium.remote.service.DriverCommandExecutor.invokeExecute(DriverCommandExecutor.java:200) at org.openqa.selenium.remote.service.DriverCommandExecutor.execute(DriverCommandExecutor.java:175) at org.openqa.selenium.remote.RemoteWebDriver.execute(RemoteWebDriver.java:607) at org.openqa.selenium.remote.ElementLocation\$ElementFinder\$2.findElement(ElementLocation.java:165) at org.openqa.selenium.remote.ElementLocation.findElement(ElementLocation.java:59) at org.openqa.selenium.remote.RemoteWebDriver.findElement(RemoteWebDriver.java:364) at org.openqa.selenium.remote.RemoteWebDriver.findElement(RemoteWebDriver.java:358) at com.tutorialsninja.pages.ShoppingCartPage.isAlertSuccessMessageDisplayed(ShoppingCartPage.java:56) at com.tutorialsninja.stepdefinitions.AddToCard.i_should_see_the_product_added_successfully_to_the_cart_message(AddToCard.java:88) at ?.I should see the product added successfully to the cart message(file:///C:/Users/Owner/eclipse-workspace/FRAMEWORK_DESIGN_BDD_Cucumber_part2/src/test/resources/com/tutorialsninja/featureFiles/AddToCart.feature:15) * Not displayable characters are replaced by '?'. </pre>		
7	And I click on the checkout button	SKIPPED	0.000 s