

201M

Work\_load\_Average\_day

At 765, 3 had the highest Sum of Absenteeism\_time\_in\_hours and was Infinity higher than 0, which had the lowest Sum of Absenteeism\_time\_in\_hours at 0.

3 accounted for 14.93% of Sum of Absenteeism\_time\_in\_hours.

Across all 5 Day\_of\_the\_week, Sum of Work\_load\_Average\_day ranged from 34039474 to 43297756.

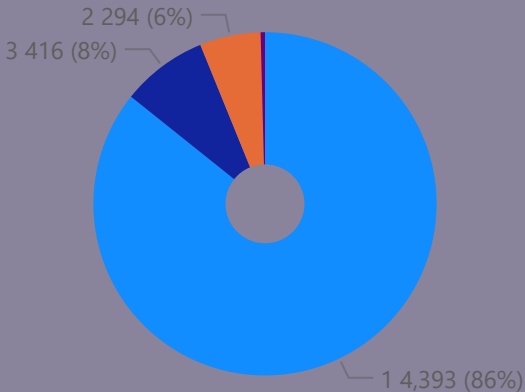
740

Count of ID

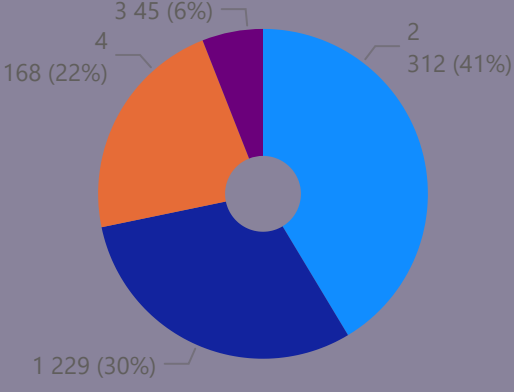
5,124

Sum of Absenteeism ime  
in hours

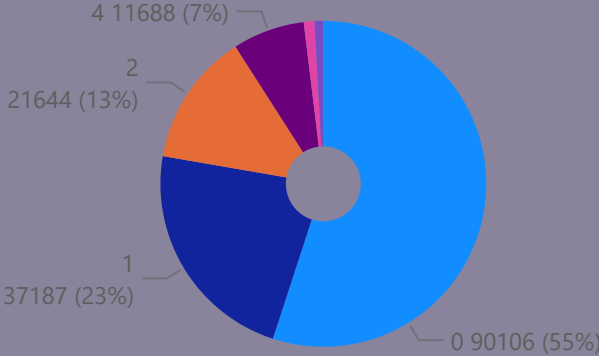
Education



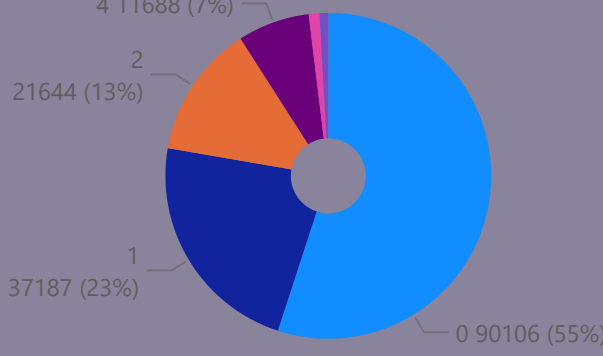
Pets



Pets



Pets

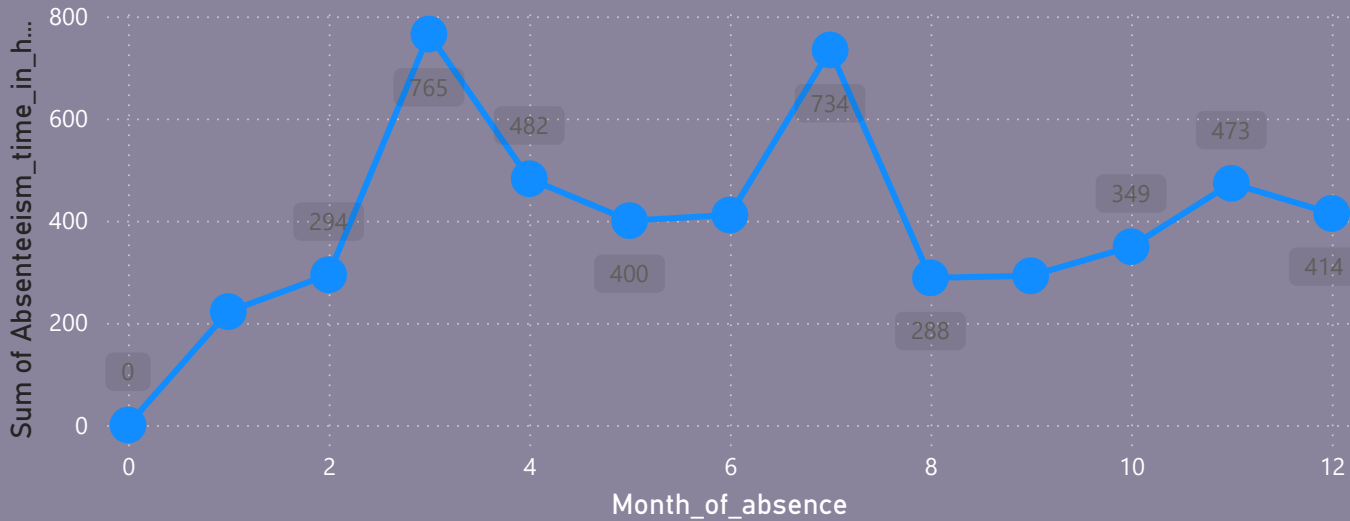


Seasons

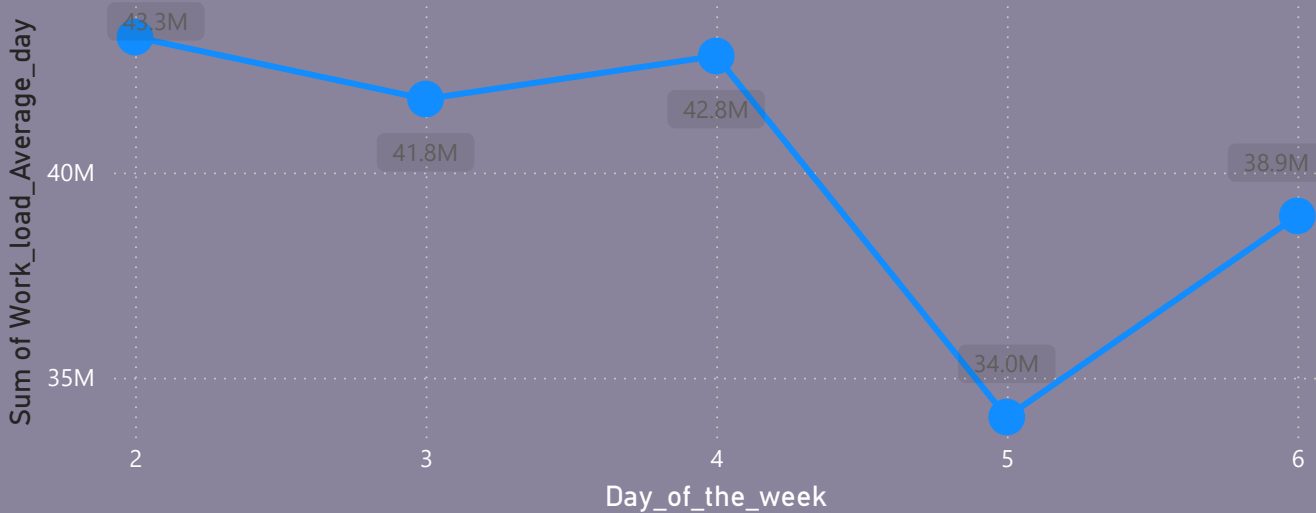
1

4

Sum of Absenteeism\_time\_in\_hours by Month\_of\_absence



Sum of Work\_load\_Average\_day by Day\_of\_the\_week



Reason

medical consultation	3427
dental consultation	3136
physiotherapy	1863
unjustified absence	858
patient follow-up	836
laboratory examination	775
Injury, poisoning and certain other consequences of external causes	760
Diseases of the musculoskeletal system and connective tissue	715
Symptoms, signs and abnormal clinical and laboratory findings, not elsewhere classified	378
Diseases of the digestive system	286
Diseases of the genitourinary system	266
Diseases of the respiratory system	250
Factors influencing health status and contact with health services.	126
Diseases of the eye and adnexa	105
Diseases of the skin and subcutaneous tissue	96
blood donation	72
Certain conditions originating in the perinatal period	48
Diseases of the ear and mastoid process	48
Diseases of the nervous system	48
Diseases of the circulatory system	36

Total

14220

Sum of Reason\_for\_absence

Sum of Transportation\_expense by Work\_load\_Average\_day

