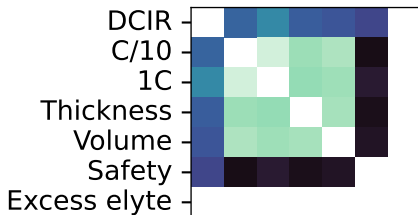
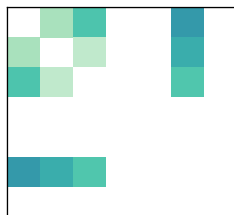


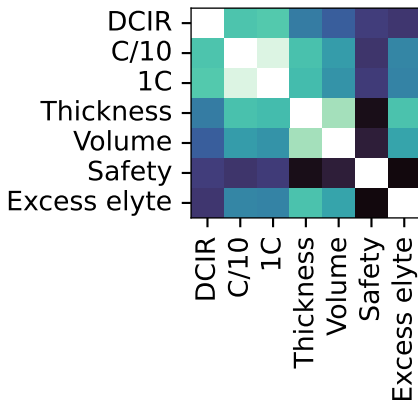
Cell Type A



Cell Type B



Cell Type C



Cell Type D



Absolute correlation

1.0
0.8
0.6
0.4
0.2
0.0