

App Trader Analysis

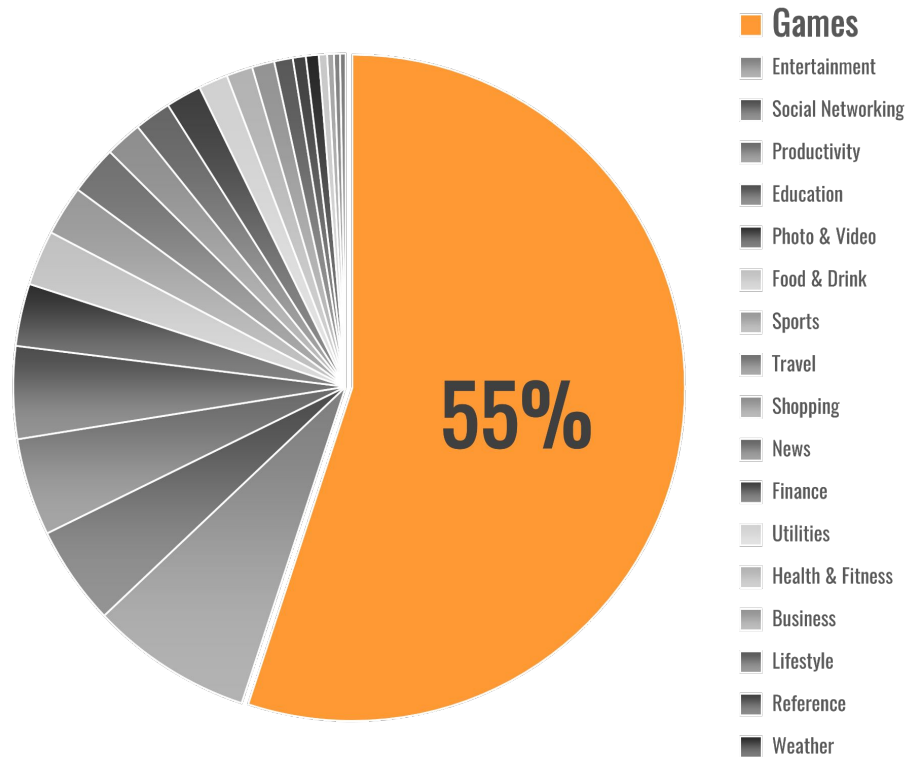
the hackstreet boys

** data is from apps in both the app store and play store*

- **55% of the total estimated profit is from the games category**
- **82% of games have a content rating of Everyone**

Category of Apps

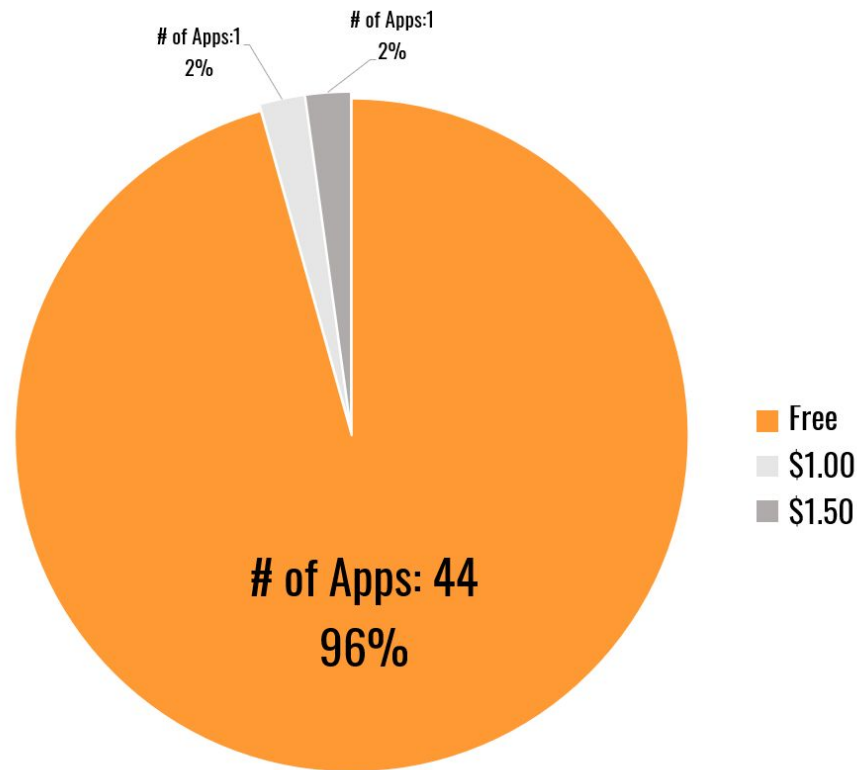
Total Estimated Profit by Category



- **Defining “Highest”:**
 - **Expected Profit > \$1 million**
 - **Rating at least 4.5 stars**
 - **Reviews > 1,000,000**
- **96% of apps are Free**

Price of Apps

(Highest Profit, Highest Rating, Highest Reviews)



- 9 of the top 10 apps are FREE
- 60% of top 10 apps fall into the Games genre
- 4.78 average rating per app
- \$1,092,100 average estimated profit per app

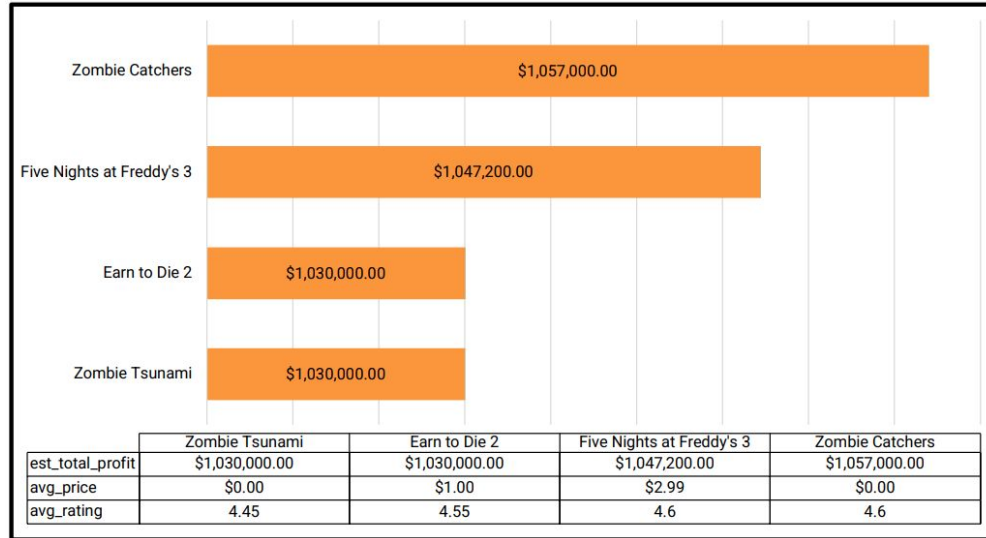
Top 10 Apps Based on Estimated Profitability/Return on Investment

Rank*	App Name	Estimated Total Profit	Average Rating From 0 - 5	Total # Of Reviews
1	PewDiePie's Tuber Simulator	\$1,111,000.00	4.90	1,590,317
2	Domino's Pizza USA	\$1,111,000.00	4.85	1,291,559
3	Egg, Inc.	\$1,111,000.00	4.85	659,234
4	Cytus	\$1,111,000.00	4.85	549,657
5	The Guardian	\$1,111,000.00	4.85	256,168
6	ASOS	\$1,111,000.00	4.85	191,536
7	Geometry Dash Lite	\$1,084,000.00	4.75	6,552,010
8	Fernanfloo	\$1,057,000.00	4.65	529,481
9	Bible	\$1,057,000.00	4.60	3,426,615
10	Toy Blast	\$1,057,000.00	4.60	1,965,238

*Apps ranked in order of estimated profitability, rating and review count

Top 4 Halloween Themed Apps Based on Estimated Profitability

- 3 out of the top 4 games feature Zombies
- All 4 games are included in the Top 100 Profitable Apps
- 4.55 average rating per app
- \$1,041,050 average estimated profit per app



- **Considering the expected profitability, ratings, and category, App Trader should purchase apps that meet the following criteria:**
 - **App found in both stores (Apple and Google)**
 - **Price of App: Free**
 - **Rating: Everyone**
 - **Category: Game**

Conclusions