


- Student
- Courses
- Instructors
- Financials


Overview



869

Total Students


— (0.00)



74.9%

Attendance Rate

— (0.00)



25M

Total Revenue

— (0.00)

All

74.46

25.54%


Short

Average GPA

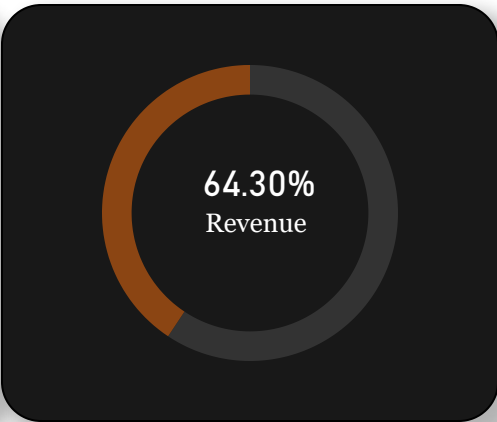
— (0.00)

Students Performance

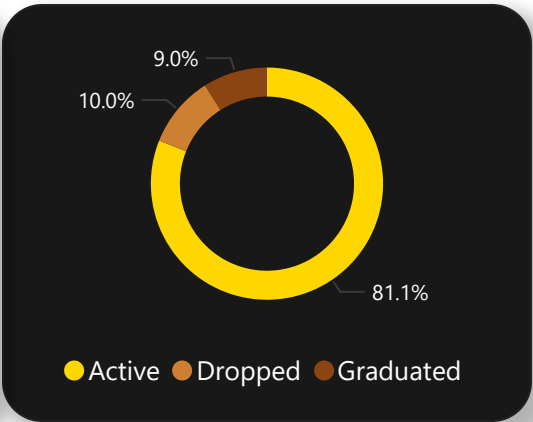
TopLeast



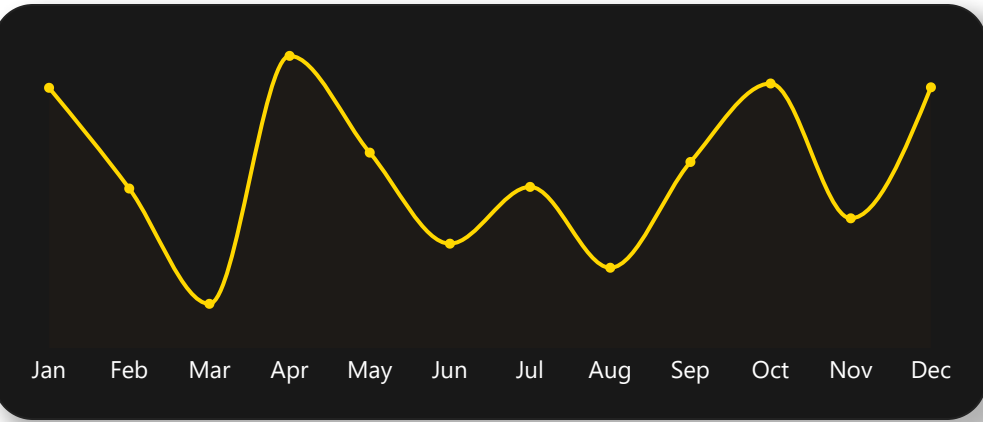
Pending Payments



Enrollment Status



Performance Trends



Students Table

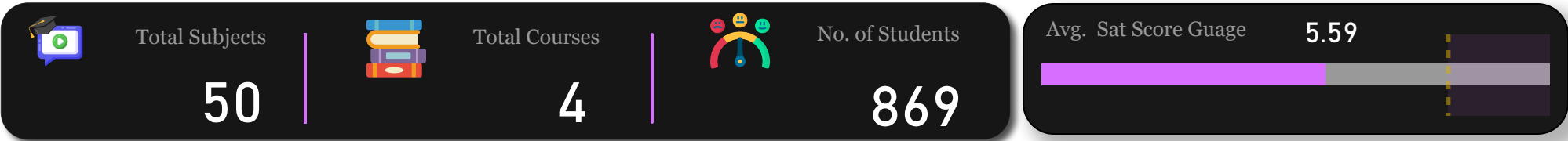
Search

Student_ID	Name	Instructor_Name	Course	Grade_Lett
S0001	Jon Hickman	Melissa Jackson	Data Science	B
S0004	Jasmine Lane	Timothy Watson	Data Analytics	A
S0005	Timothy Hicks	Melissa Jackson	Data Science	C
S0005	Timothy Hicks	Sean Nichols	Data Engineering	D
S0006	Eugene Knight	Melissa Jackson	Data Science	C
S0006	Eugene Knight	Melissa Jackson	Data Science	F
S0007	Margaret Tucker	Melissa Jackson	Data Science	B

- Student
- Courses
- Instructors
- Financials

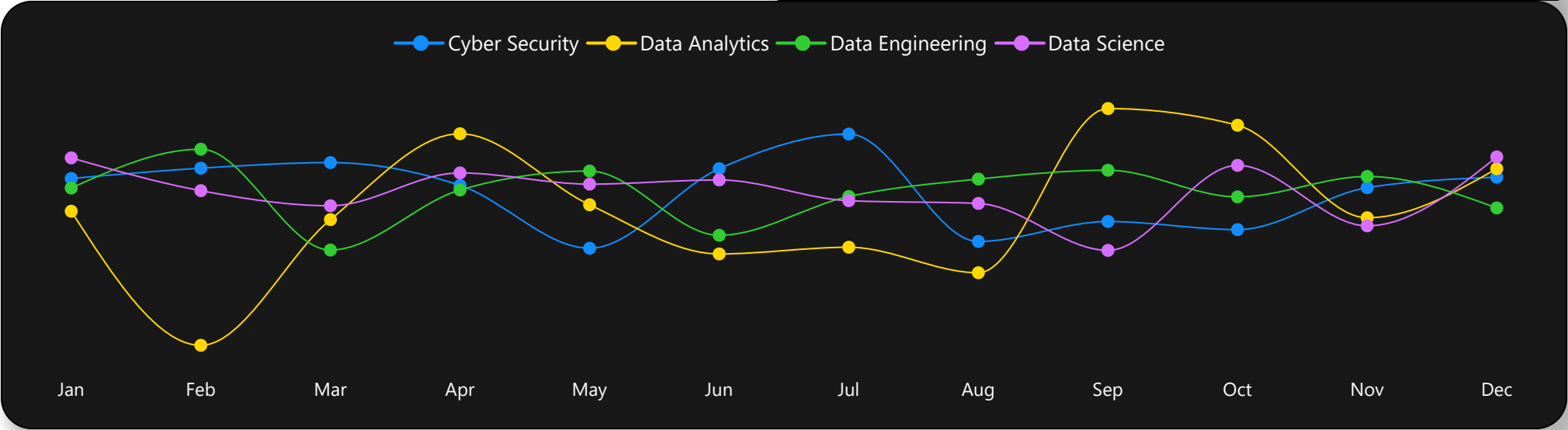
Overview

All All




Course Performance Overtime

Cyber Security Data Analytics Data Engineeri... Data Science

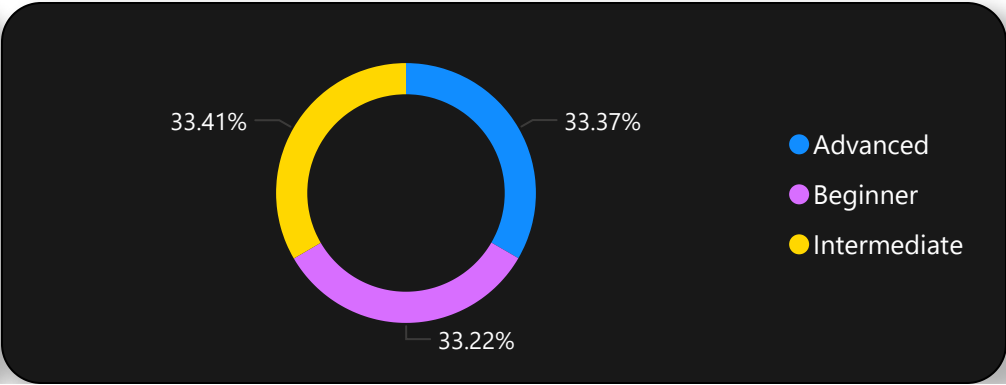


Subject Performance

Top Least




Course Difficulty Performance




- Student
- Courses
- Instructors
- Financials


Overview

Total Instructors

4

Total Students

869

Average Instructor Rating

5.01

All

Rating Guage

Highest Rating : 9

Lowest Rating : 1

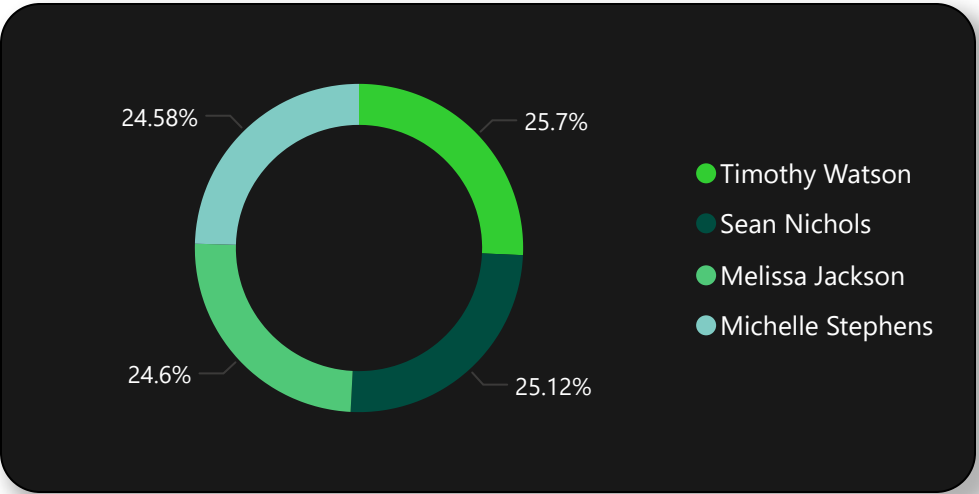
All

Instructor Rating

All



Instructor Satisfaction Score



Instructor Information

Instructor_Name	Years_of_Experience	Instructor_Department	Student_per_instructor	Average of Credit_Load	Average of Instructor_Rating	Average
Melissa Jackson	5	Data Science	503	2.89	4.98	
Michelle Stephens	12	Cyber Security	243	3.13	5.18	
Sean Nichols	13	Data Engineering	506	3.00	5.01	
Timothy Watson	8	Data Analytics	281	3.50	4.95	

- Student
- Courses
- Instructors
- Financials

Overview

All All



25M

Total Revenue - (0.00)



17M

Pending Payments - (0.00)



5M

Scholarships - (0.00)

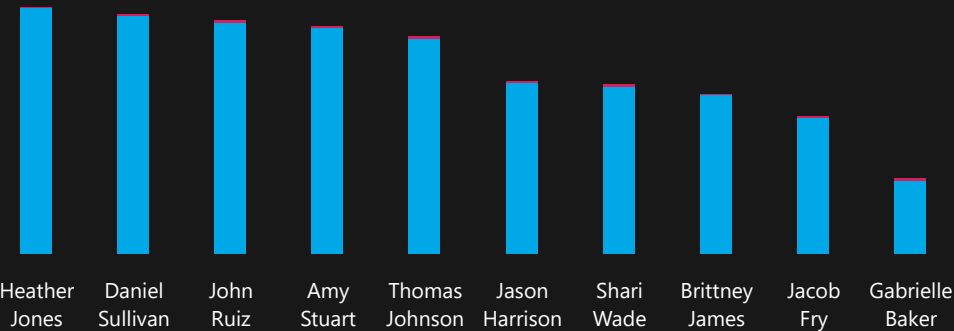


20M

Payable Amount - (0.00)

Financial Burden

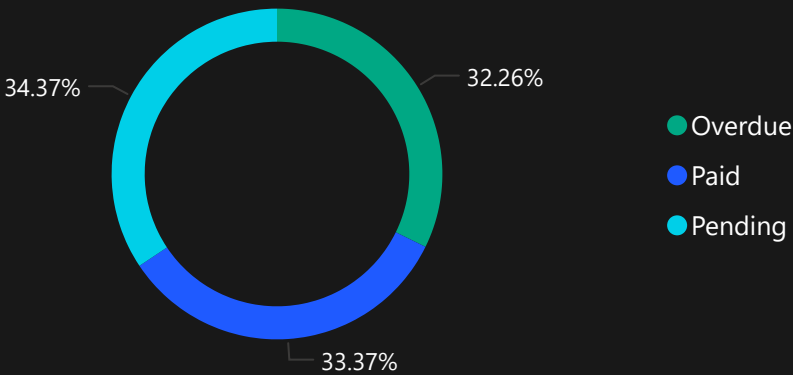
Sum of Tuition_Fees Sum of Scholarship_Amount



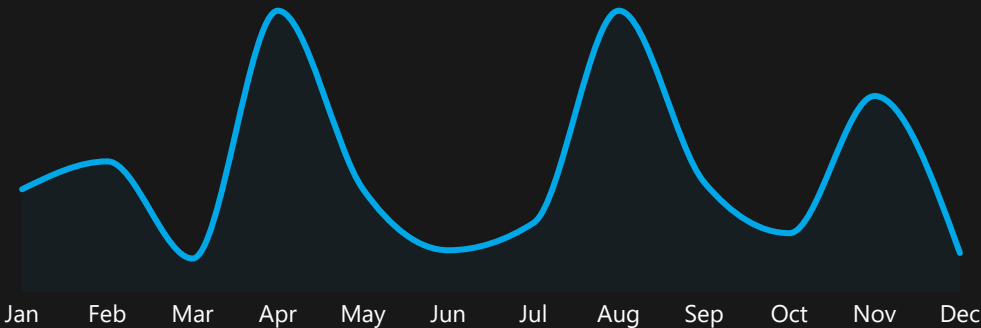
Payment Distribution

Payable Scholarship

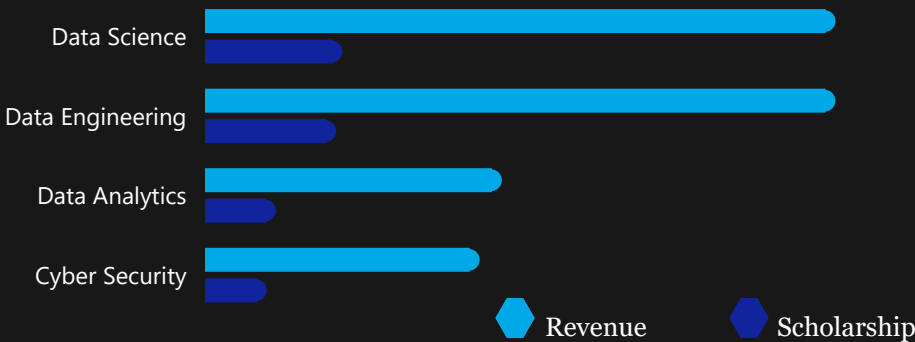
20M



Payable amount Trends



Tuition Fees by Department

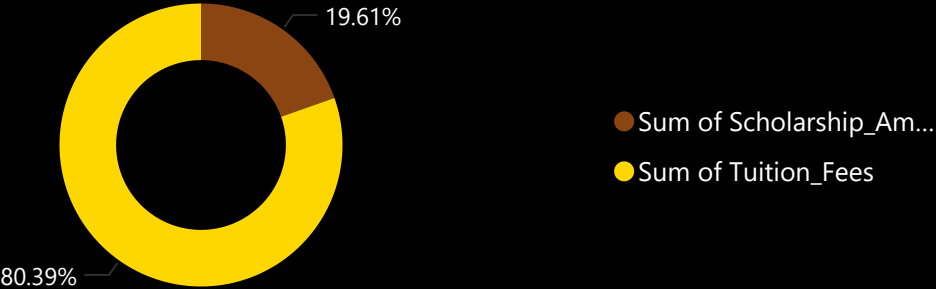




Student Card

Dawn Russell Name	22 Age	Other Gender	Business Major
8/28/2021 Enrollment_Date	S0983 Student_ID	Sean Nichols Instructor_Name	Active Enrollment_Status
Paid Payment_Status	Sophomore Grade_Level	70.00% AVG_Attendance	8.00 Avg_Sat_score

Financials




Watch Rate on LMS

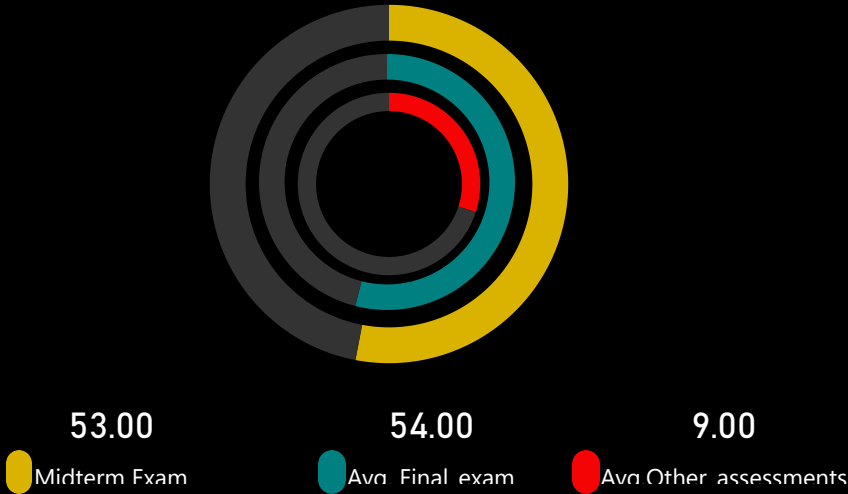


Aug

Student Performance



Assessment Performance

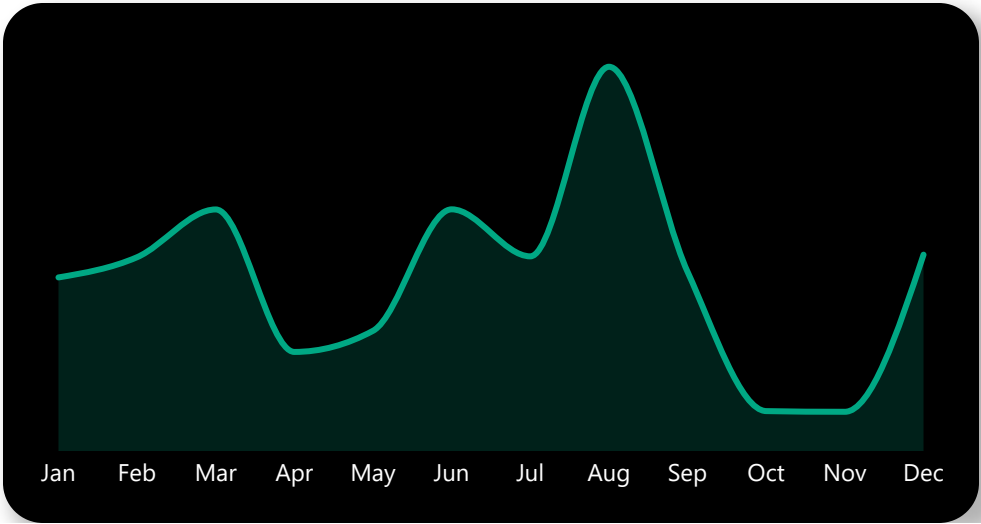




Payment Table

Student_ID	Name	Major	Gender	Sum of Tuition_Fees	Sum of Scholarship_Amount	Payment_Status	Sum of Payable Amount
S0263	Aaron Foster	Computer Science	Male	20758	4174	Overdue	16584
S0897	Adam Jennings	Psychology	Female	18887	3382	Overdue	15505
S0038	Adam Vasquez	Mathematics	Male	28208	2184	Overdue	26024
S0489	Adam Watson	Computer Science	Male	27132	6491	Overdue	20641
S0812	Adrian Perez	Psychology	Male	10647	1330	Overdue	9317
S0505	Alejandro Roth	Mathematics	Female	25878	4698	Overdue	21180
S0364	Alexander Torres	Psychology	Female	35251	5343	Overdue	29908
S0106	Alexandra Levine	Computer Science	Male	61586	18899	Overdue	42687
S0685	Alexis Davis	Business	Other	40023	5258	Overdue	34765
S0408	Alicia Ayala	Mathematics	Female	28049	8605	Overdue	19444
S0875	Alison Edwards	Computer Science	Male	25261	9982	Overdue	15279
S0820	Amanda Franklin	Computer Science	Male	40257	8718	Overdue	31539

Payment Trend



Department Payment

