

LOK SABHA ANALYSIS 2019

Party
 AAM AAP ABGP ABSKP ADAL AGP AHFBK AHP AIADMK AIFB

KPI 1

KPI 2

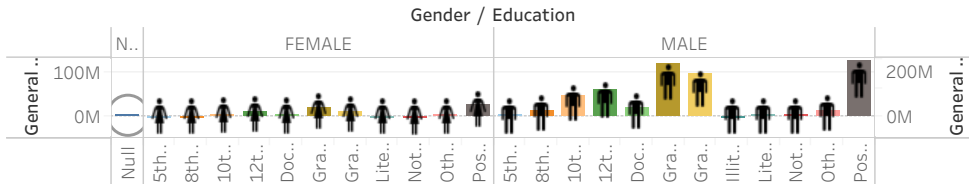
KPI 3

TOTAL WINNERS
539

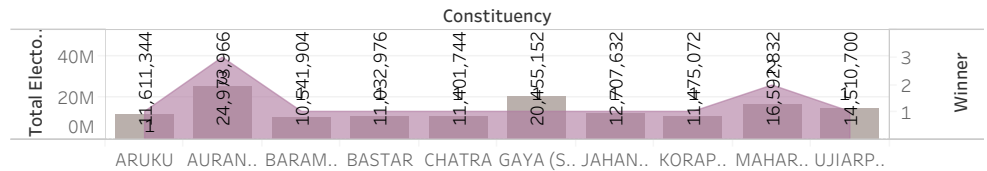
TOTAL CRIMINAL CASES
2,018

TOTAL VOTES
594,240,703

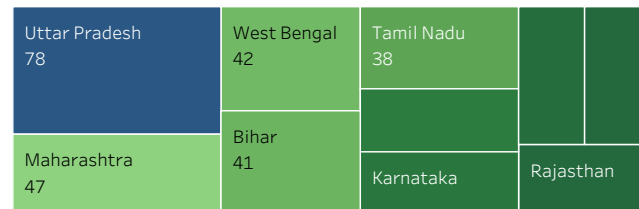
GENDER& EDUCATION WISE GENERAL VOTES - BAR CHART



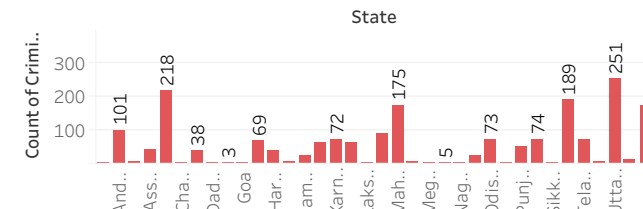
CONSTITUENCY WISE WINNERS AND ELECTORS



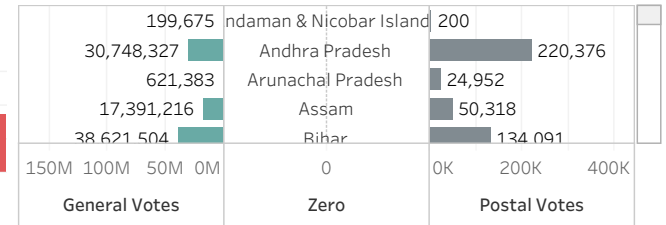
STATE WISE WINNER- TREE MAP



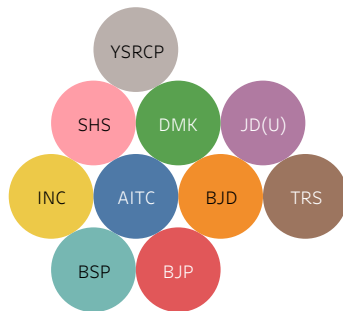
STATE WISE CRIMINAL CASES- BARCHART



STATE WISE GENERAL VOTES AND POSTAL VOTES - BUTTERFLY CHART



PARTY WISE WINNER- BUBBLE CHART



WINNERS BY EDUCATION AND CATEGORY- TABLE

Category	Null	5th Pass	8th Pass	10th Pass	12th Pass	Doctora..
Null	0					
GENERAL		2	8	35	49	17
SC		1	3	8	10	6
ST		1	1	2	10	0

PARTY WISE POSTAL VOTES- DOUNUT CHART

