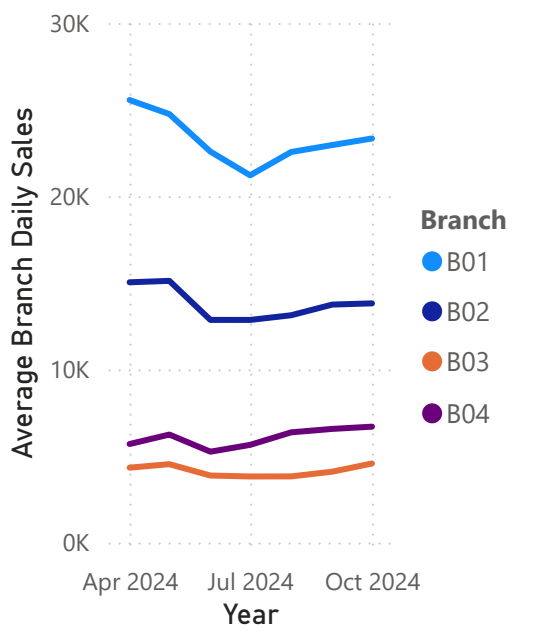
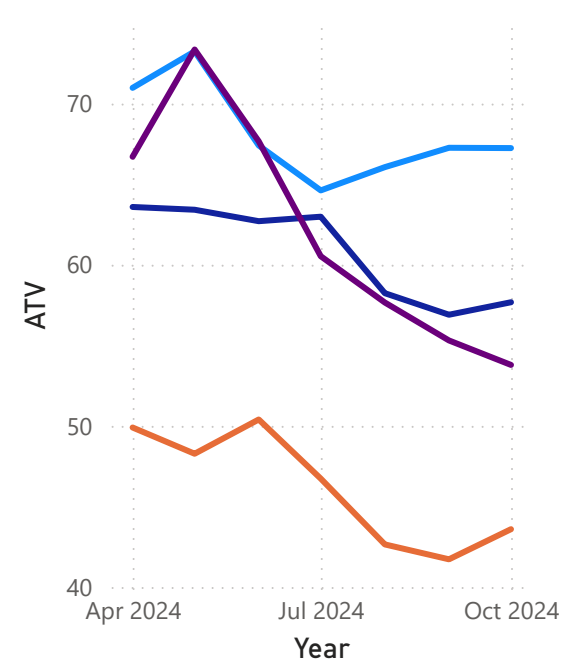


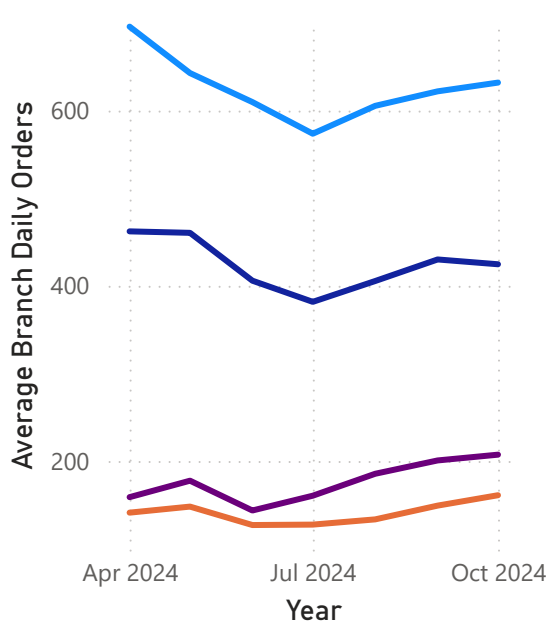
Average Daily Sales by Month and Branch



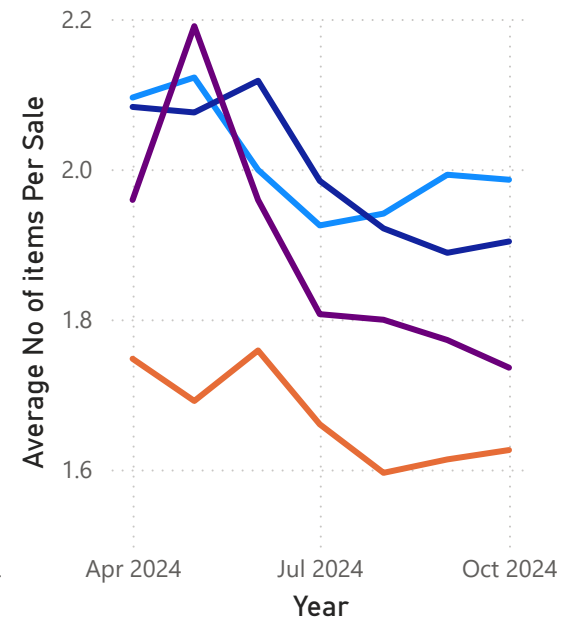
ATV by Month and Branch



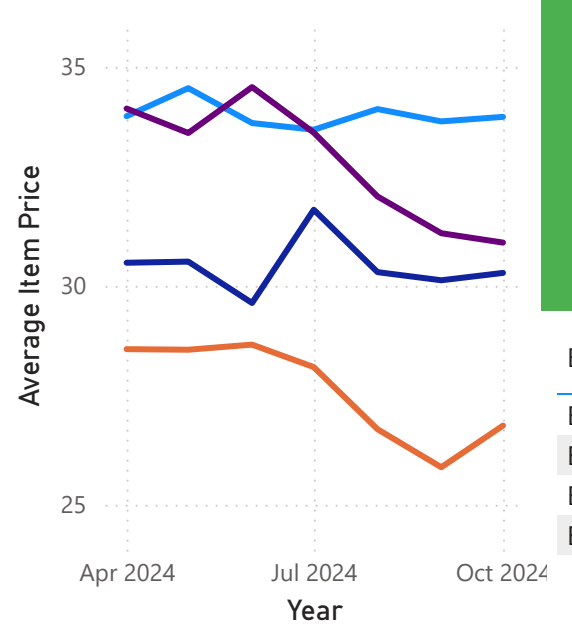
Average Daily Orders by Month and Branch



Average No of items Per Sale by Month and Branch



Average Item Price by Month and Branch



Username	April	May	June	July	August	September	October
	786						1762
	3749	4291	1706		987	4253	4676
	1349	1281	1007	1080	1184	1370	1344
			90	176	260	448	582
			2001	2643	2799	2651	1603
	726						524
		165	1298	1317	1603	1651	1672
					186		
	48	199	64		52	351	785
	1098	1146	610	126			
				2258	2821	2013	2028
	330	367	41	80	303	139	4
	564			1061	1241	1392	1449
		285	150	198		182	279
	2322	2579	3239	3246	3028	1749	565
	33	154	576	594	308	293	105
	3073	3246	2671	2482	2348	2548	2898
	1334	1462	1158	982	1191	938	1030
	1065	1355	1010	1149	1506	1501	1561
			226	360	266	409	519
	2635	1571	2137	2423	2185	1544	488
	289	1665	1290	1373	1103	546	1128
							283
		132	56		10		
		154	24				
	12	20	20	8	10	12	4

Branch	April	May	June	July	August	September	October
B01	10800	10473	10048	10174	10584	10239	10757
B02	7091	7388	6152	6328	6988	7246	7425
B03	2601	2908	2305	2533	2779	2944	3249
B04	2560	2636	2327	2890	3423	3561	3858