



# Atliq Supply Chain Dashboard



Filter by Month, Day

All

Filter by City

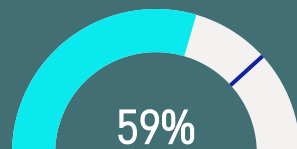
All

Filter by Customer

All

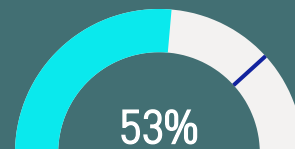
OT %

Target  
86.09%



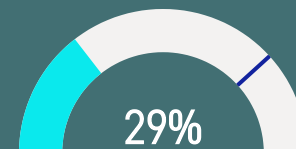
OT %

Target  
76.51%



OTIF %

Target  
65.91%



Metrics performance

Products Insights

Report Insights

city	customer_id	OT %	Target_OT %	IF %	Target_IF %	OTIF %	Target_OTIF %
Surat	789420	28%	75.00%	69%	79.00%	21%	59.00%
Vadodara	789422	28%	79.00%	67%	81.00%	20%	64.00%
Ahmedabad	789121	30%	78.00%	67%	77.00%	20%	60.00%
Vadodara	789522	29%	76.00%	67%	79.00%	20%	60.00%
Ahmedabad	789521	29%	78.00%	66%	79.00%	19%	62.00%
Vadodara	789303	70%	88.00%	64%	78.00%	42%	69.00%
Vadodara	789603	71%	92.00%	63%	75.00%	41%	69.00%
Vadodara	789403	74%	86.00%	61%	79.00%	42%	68.00%
Vadodara	789703	74%	85.00%	61%	78.00%	41%	66.00%
Ahmedabad	789721	71%	89.00%	61%	75.00%	40%	67.00%
Ahmedabad	789202	73%	85.00%	61%	81.00%	40%	69.00%
Surat	789320	71%	91.00%	60%	81.00%	39%	74.00%
Vadodara	789622	72%	90.00%	60%	79.00%	40%	71.00%
Vadodara	789503	70%	86.00%	60%	82.00%	39%	71.00%
Total		59%	86.09%	53%	76.51%	29%	65.91%

Total Product

18

Total Order

32K

Total Custmore

35

OT - On Time Deli . IF- In Full Delivery . OTIF- On Time In Full Delivery  
LIFR- Line Fill Rate . VOFR - Volume Fill Rate



# Metrics Performance Over Time

OT %

IF %

OTIF %

LIFR %

VOFR %



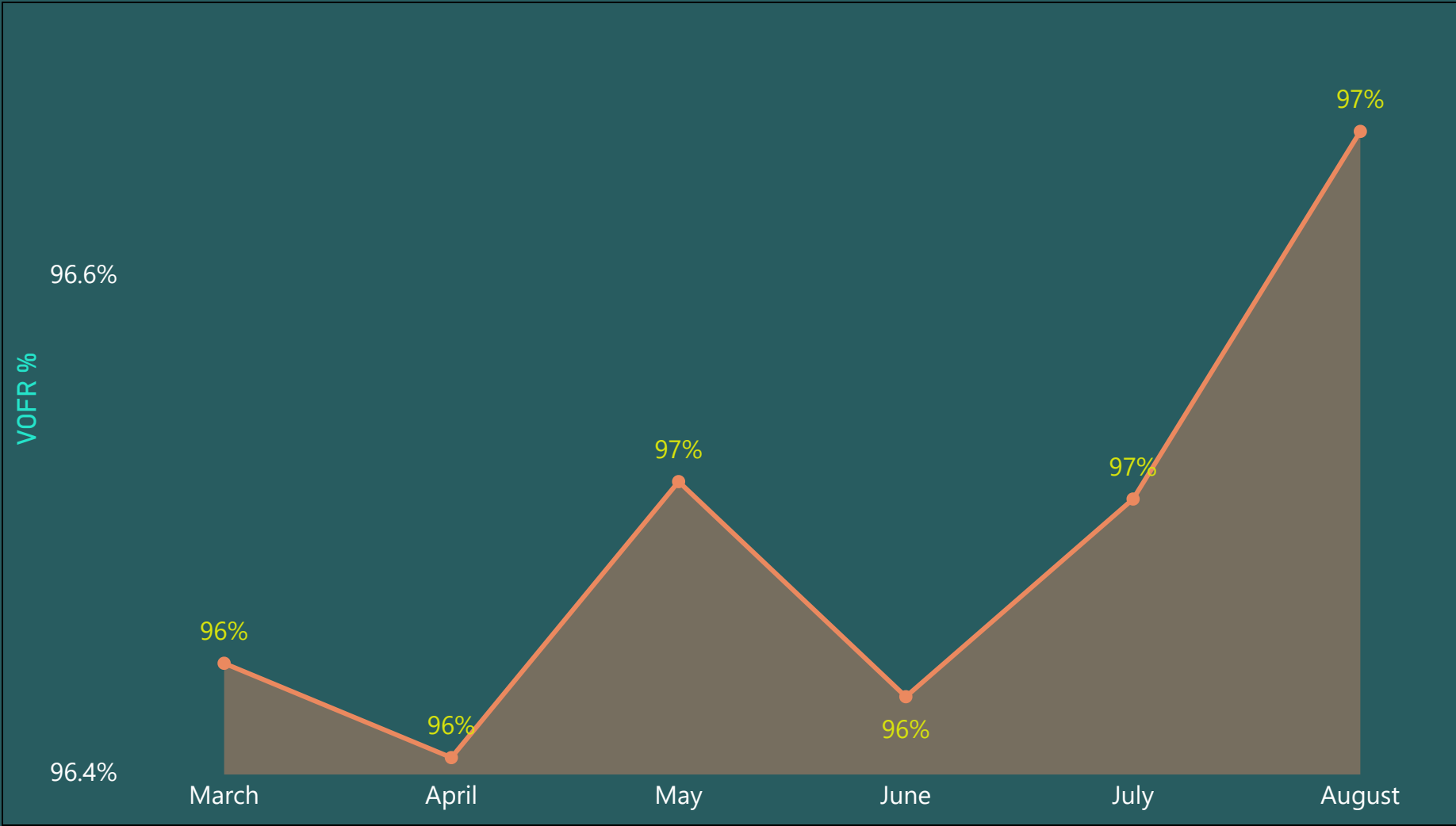
65%  
LIFR %

96%  
VOFR %

59%  
OT %

53%  
IF %

29%  
OTIF %



## Products Insights



Filter by City

All



Delayed

31K

Filter by category

All



Deliveries

32K

Filter by Month

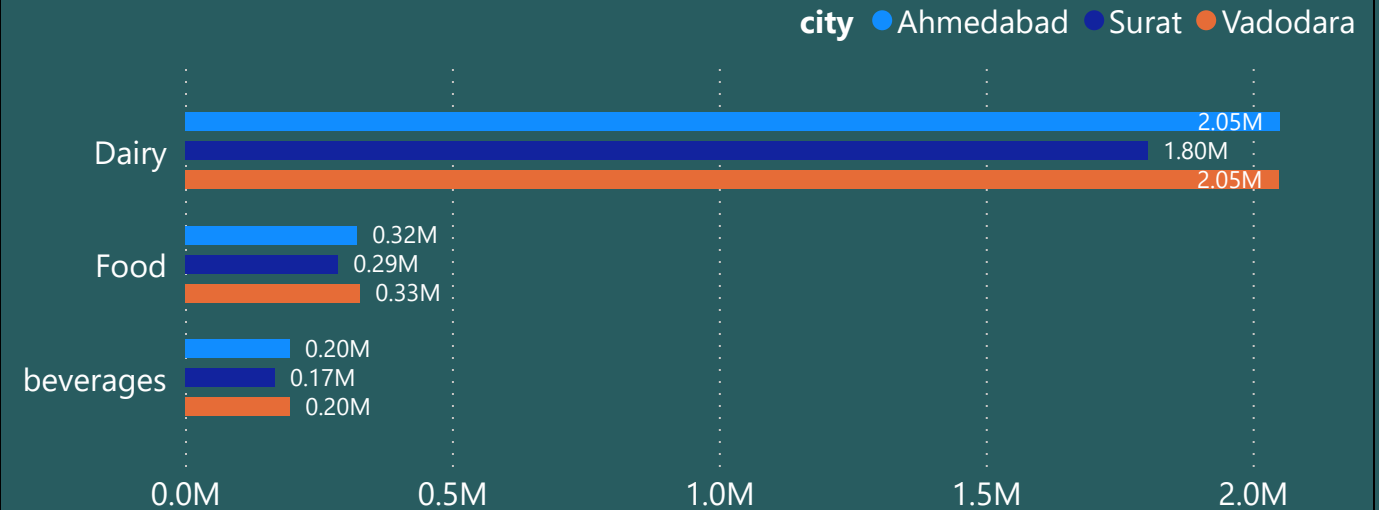
All



Product QTY

7M

Sum of order\_qty by category and city



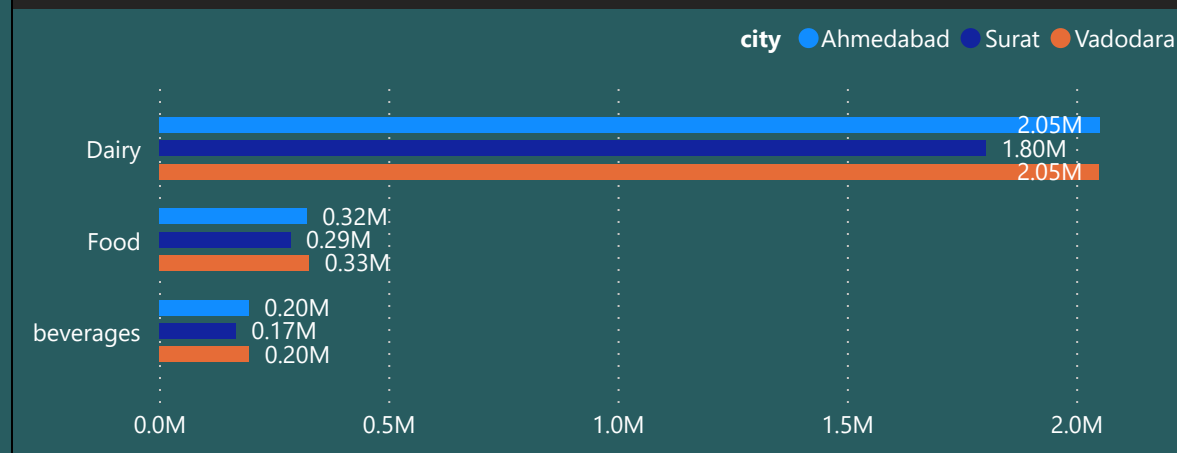
product_name	LIFR %	LIFR % by Month	VOFR %	VOFR % by Month
AM Biscuits 250	66%		97%	
AM Biscuits 500	65%		96%	
AM Biscuits 750	66%		97%	
AM Butter 100	65%		96%	
AM Butter 250	60%		96%	
AM Butter 500	65%		96%	
AM Curd 100	66%		97%	
AM Curd 250	66%		97%	
Total	65%		96%	



## Report Insights



Sum of order\_qty by category and city



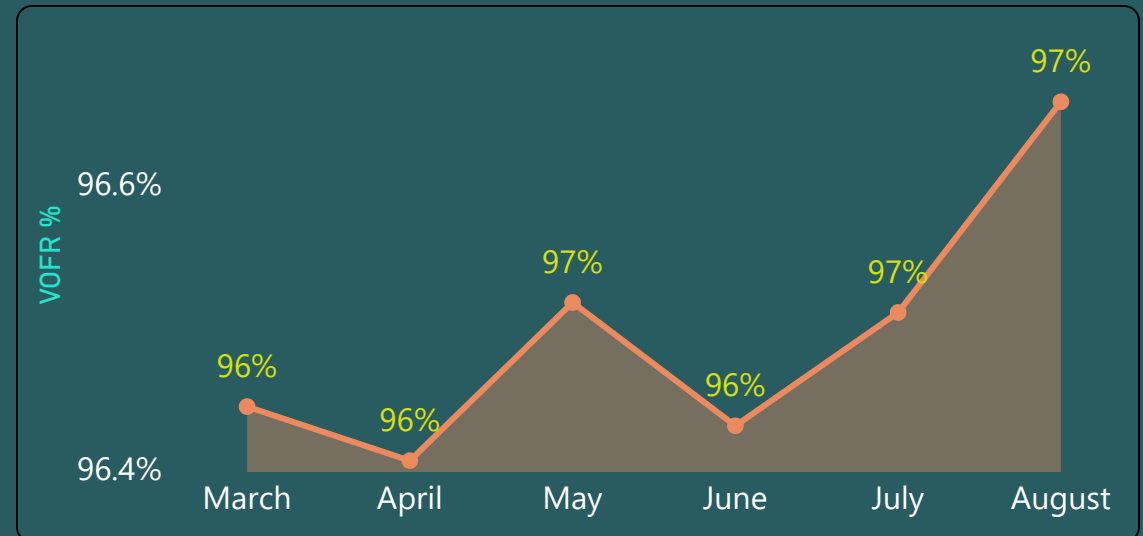
customer_name	Sum of order_qty
Acclaimed Stores	820827
Lotus Mart	833683
Rel Fresh	572351
<b>Total</b>	<b>2226861</b>

Acclaimed Stores, Lotus Mart and Rel Fresh are the top three customers who are giving most orders to Atliq Mart.

Dairy products are the most ordered products among all there categories.

Beverages are the least ordered products among all three categories.

Surat city is contributing least number of orders with compared to other two cities.



June month is the month where OT% , IF%, OTIF%, LIFR and VOFR were recorded lowest.

August month is the month where OT%, IF%, LIFR and VOFR were recorded Highest