





 Run once

☐ OFF

🕒 Every 15 minutes.







AI Assistant BETA 






← Promptor part2




A workflow diagram for 'Promptor part2'. It consists of four steps connected by horizontal lines with three colored dots (purple, green, green) in the middle. The first step is a purple circle containing a white document icon with a list and a clock icon, labeled 'Google Forms' with a small box containing the number '7' and the text 'Watch Responses'. The second step is a green circle containing a white document icon with a grid, labeled 'Google Sheets' with a small box containing the number '8' and the text 'Add a Row'. The third step is a green circle containing a white OpenAI logo, labeled 'OpenAI (ChatGPT, Whisper, DALL-E)' with a small box containing the number '15' and the text 'Create a Completion (GPT-3, GPT-3.5, GPT-4)'. The fourth step is a green circle containing a white document icon with a grid, labeled 'Google Sheets' with a small box containing the number '17' and the text 'Update a Row'.





 Run once

☐ OFF

🕒 Every 15 minutes.







AI Assistant BETA 