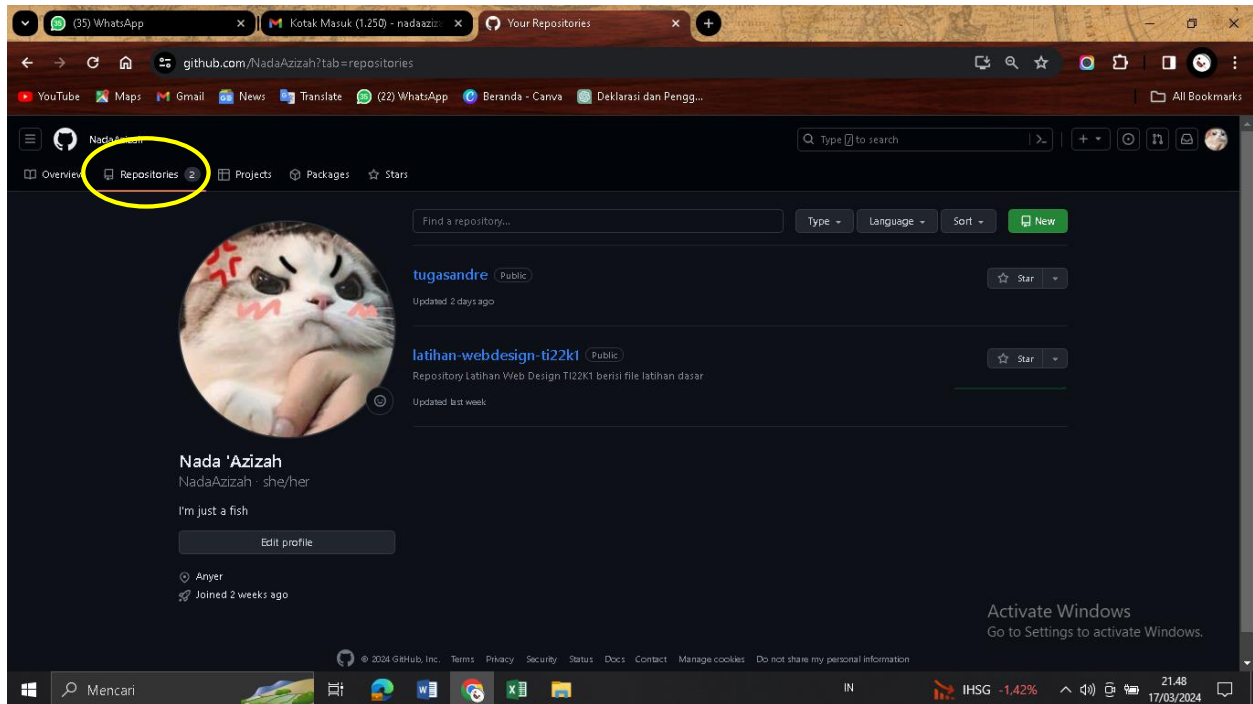


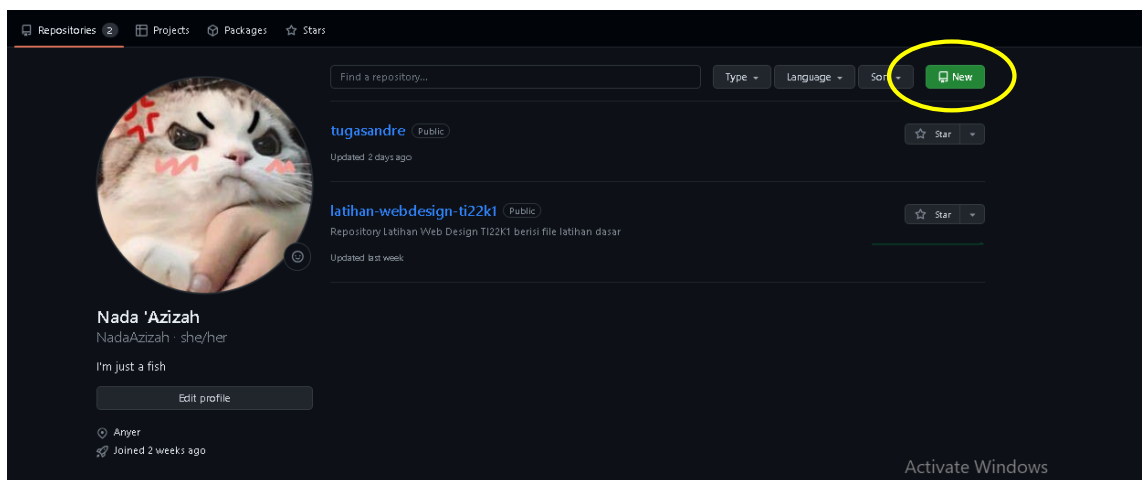
CARA MENGUPLOAD FOLDER DI AKUN GITHUB

1. Buat repository baru

🌐 Buka halaman repository di akun github



🌐 Klik icon “New”



🌐 Beri nama repository dan deskripsinya

Create a new repository

A repository contains all project files, including the revision history. Already have a project repository elsewhere? [Import a repository](#).

Required fields are marked with an asterisk (*).

Owner * NadaAzizah Repository name * Tugas-Cara-Upload-File-I
 Tugac-Cara-Upload-File-Di-Github is available.

Great repository names are short and memorable. Need inspiration? How about [verbose-bassoon](#)?

Description (optional) Cara MengUpload File Di Akun Github

☒ Public Cara MengUpload File di Aku...
 Anyone on the internet can see this repository. You choose who can commit.

☐ Private
 You choose who can see and commit to this repository.

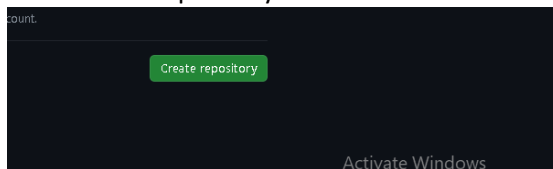
Initialize this repository with:

☐ Add a README file
 This is where you can write a long description for your project. [Learn more about READMEs](#).

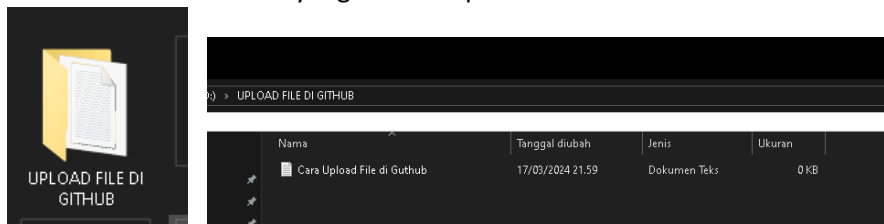
Add .gitignore
 .gitignore template: None

Activate Windows
 Go to Settings to activate Windows.

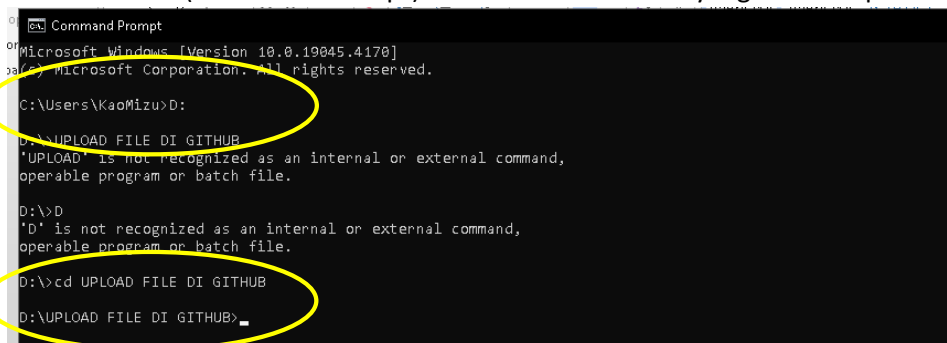
Klik "Create repository"



Pilih file di dalam folder yang akan di upload



Buka Terminal (Command Prompt) dan arahkan ke folder yang akan di upload

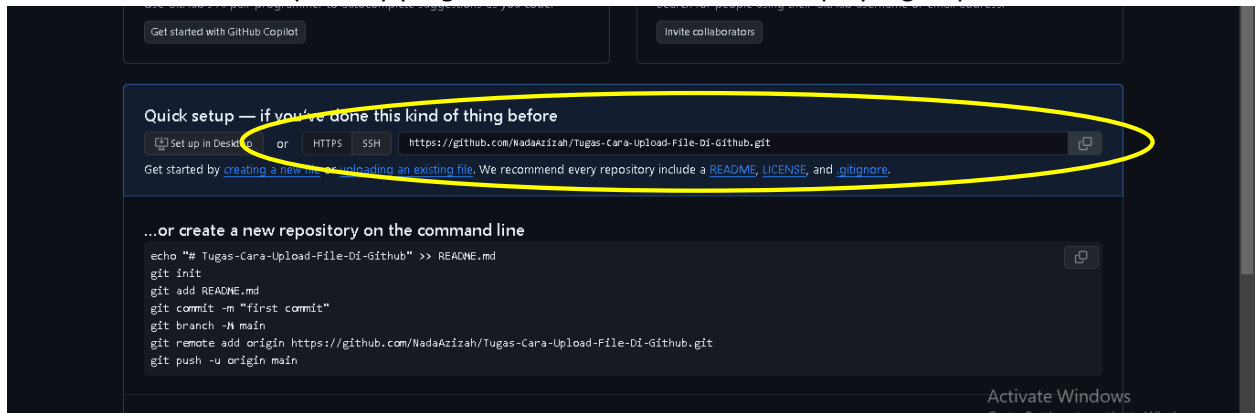


Type "Git init"

```

D:\UPLOAD FILE DI GITHUB>Git init
Initialized empty Git repository in D:/UPLOAD FILE DI GITHUB/.git/
  
```

- ✚ Kemudian kembali ke repository yang sudah dibuat dan ambil link repo yang https



- ✚ Type "Git remote add origin <link repo>"

```
D:\UPLOAD FILE DI GITHUB> git remote add origin https://github.com/NadaAzizah/Tugas-Cara-Upload-File-Di-Github.git
```

- ✚ Type "Git add."

```
D:\UPLOAD FILE DI GITHUB> git add .
```

- ✚ Type "Git commit -m"Pesan uploadnya"

```
D:\UPLOAD FILE DI GITHUB> git commit -m "Upload file cara upload file di github"
[master (root-commit) e6db042] Upload file cara upload file di github
1 file changed, 0 insertions(+), 0 deletions(-)
create mode 100644 Cara Upload File di Github.txt
```

- ✚ Type "Git push origin main"

```
D:\UPLOAD FILE DI GITHUB> git push origin main
error: src refspec main does not match any
error: failed to push some refs to 'https://github.com/NadaAzizah/Tugas-Cara-Upload-File-Di-Github.git'
```

- ✚ Type "Git push origin master"

```
D:\UPLOAD FILE DI GITHUB> git push origin master
Enumerating objects: 3, done.
Counting objects: 100% (3/3), done.
Delta compression using up to 4 threads
Compressing objects: 100% (2/2), done.
Writing objects: 100% (3/3), 246 bytes | 123.00 KiB/s, done.
Total 3 (delta 0), reused 0 (delta 0), pack-reused 0 (from 0)
To https://github.com/NadaAzizah/Tugas-Cara-Upload-File-Di-Github.git
 * [new branch]      master -> master

D:\UPLOAD FILE DI GITHUB>
```

Kembali ke web github, kemudian refresh dibagian repository, dan selesai

