



# HR Dashboard

Total Employees



1470

Active Employees



1233

Attrition



237

Home

OverTime

- ☐ No
- ☐ Yes

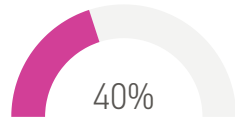
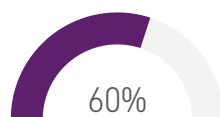
Business Travel

- ☐ Non-Travel
- ☐ Travel\_Fre...
- ☐ Travel\_Rar...

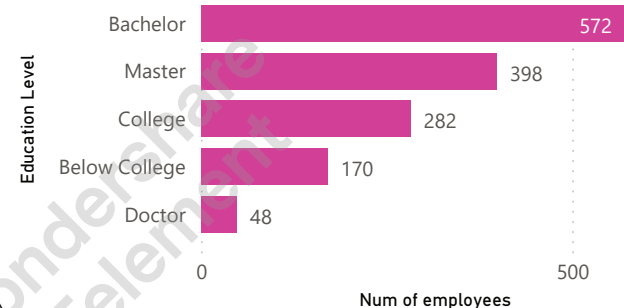
Male  
882



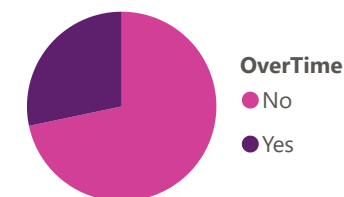
Female  
588



Num of Employees by Education Level

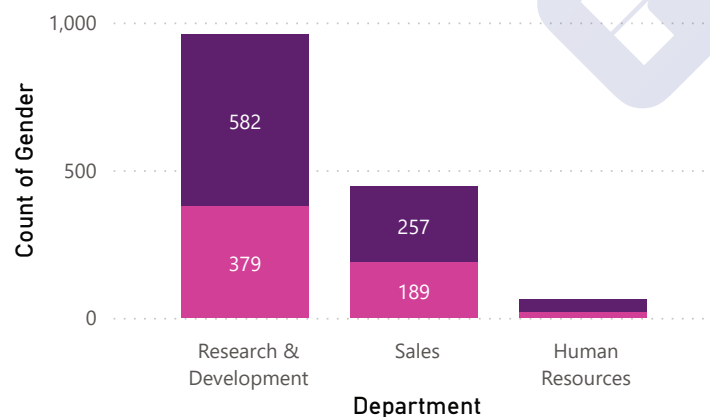


OverTime

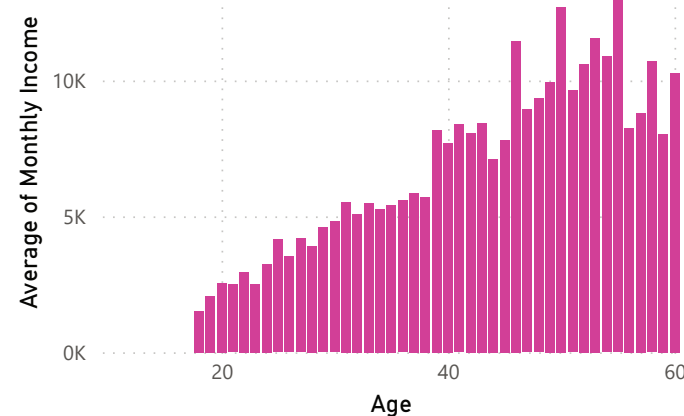


Count of Gender by Department and Gender

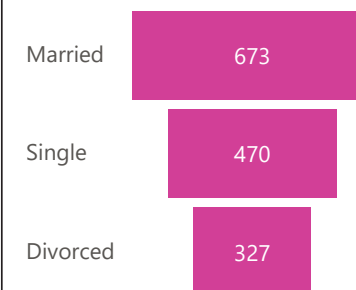
Gender ● Female ● Male



Average of Monthly Income by Age



Count of Marital Status





# HR Dashboard

Total Employees



1470

Active Employees



1233

Attrition



237

Main

OverTime

- No
- Yes

Business Travel

- Non-Travel
- Travel\_Fre...
- Travel\_Rar...

Min Percentage salary Hike

11 %

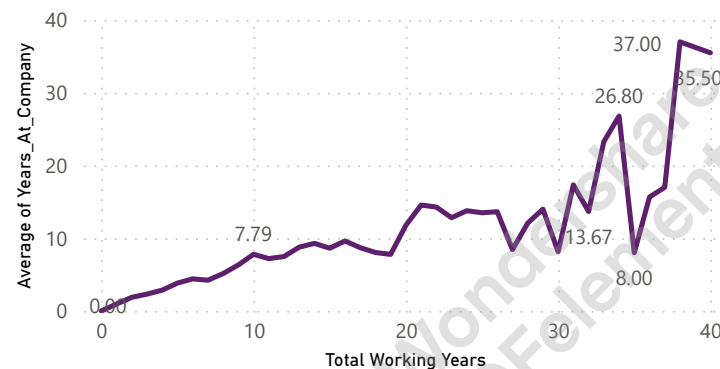
Max Percentage salary Hike

25 %

Average Age

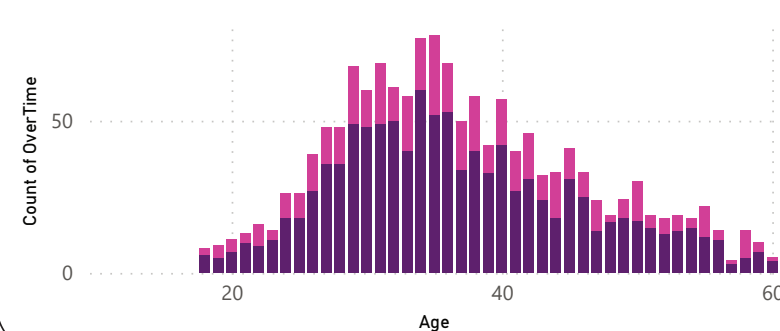
36

Average of Years At Company by Total Working Years

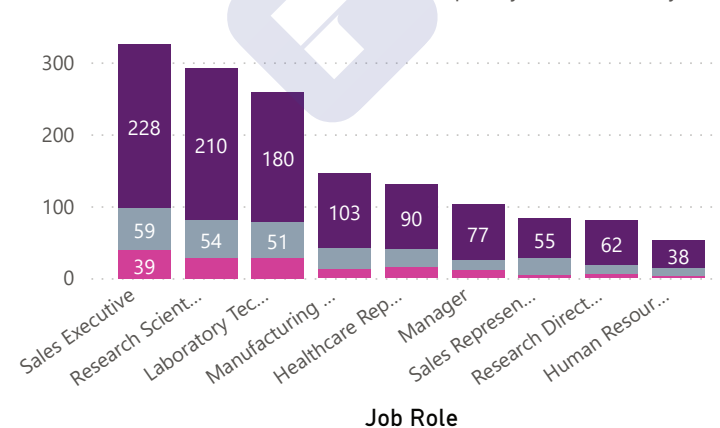


Count of OverTime by Age

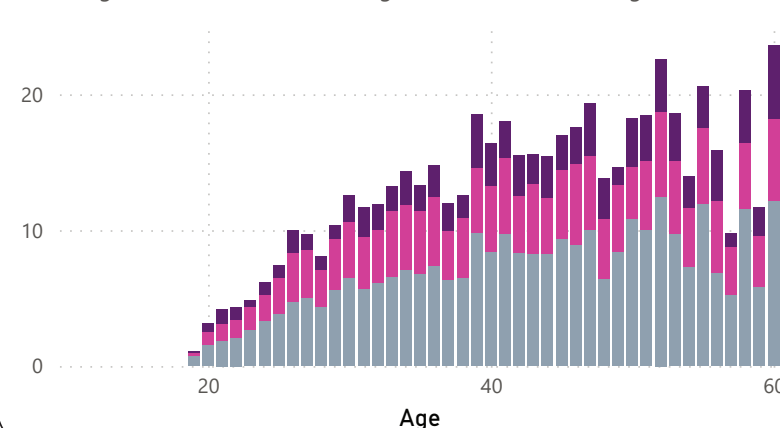
OverTime No Yes



Business Travel Non-Travel Travel\_Frequently Travel\_Rarely



Average of Years\_At\_Co... Average of Years\_In\_... Average of Years...





# HR Dashboard

Total Employees



1470

Active Employees



1233

Attrition



237

## Survey

OverTime

☐ No

☐ Yes

Business Travel

☐ Non-Travel

☐ Travel\_Fre...

☐ Travel\_Rar...

Average Hourly Rate

65.57

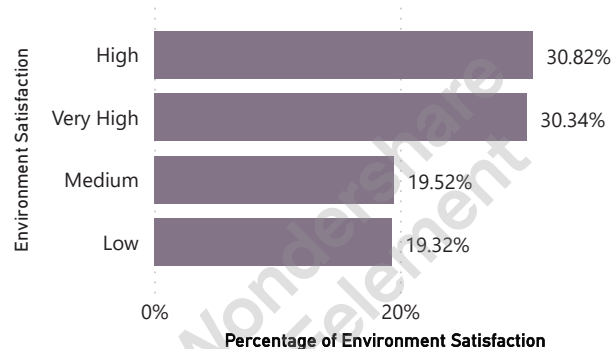
Average Daily Rate

750.36

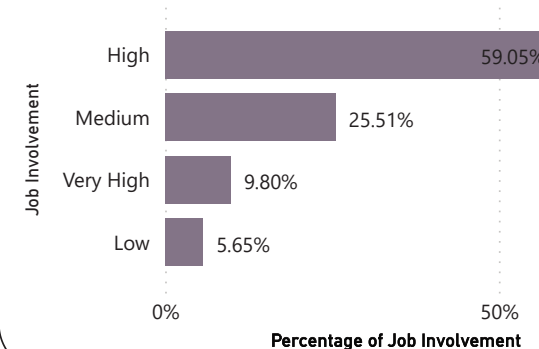
Average Monthly Rate

14.56K

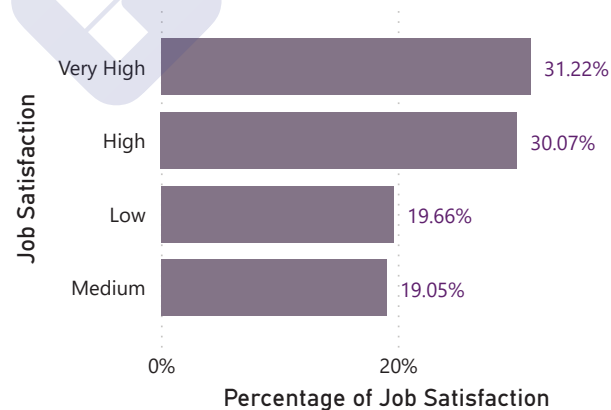
Survey of Environment Satisfaction



Survey of Job Involvement



Survey of Job Satisfaction



Survey of Work Life Balance

