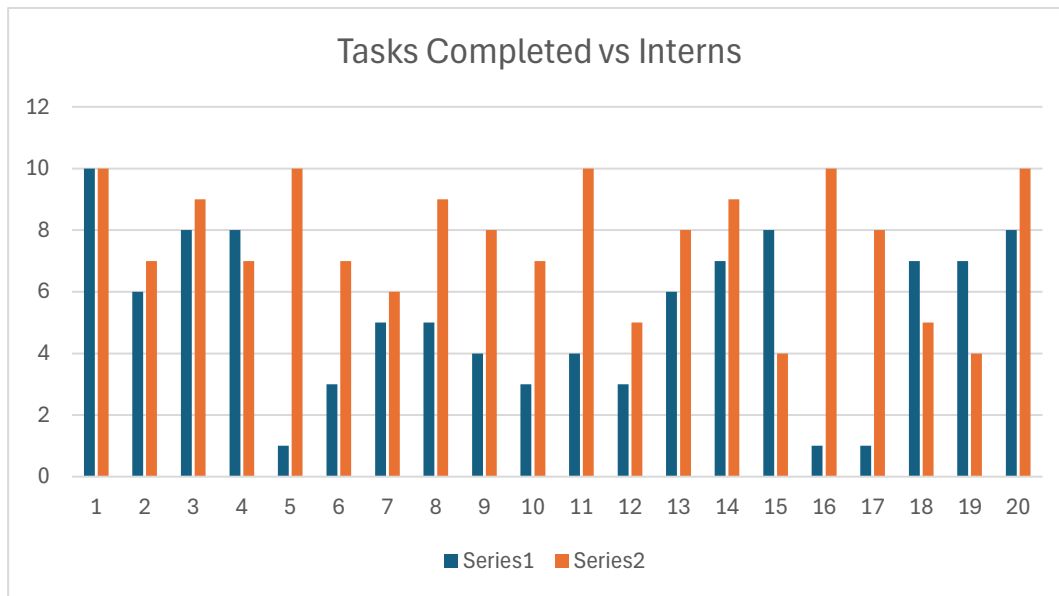
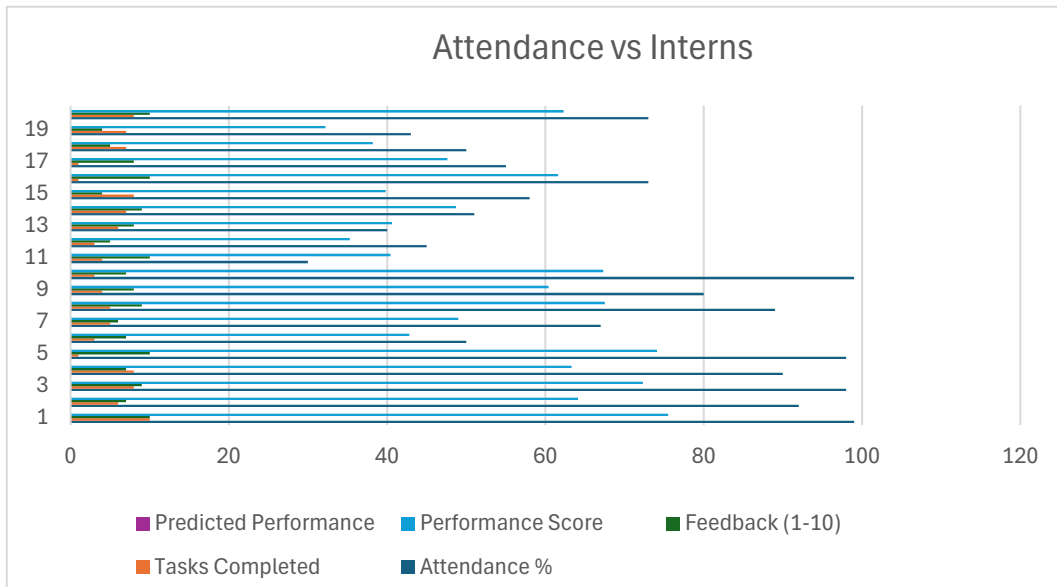
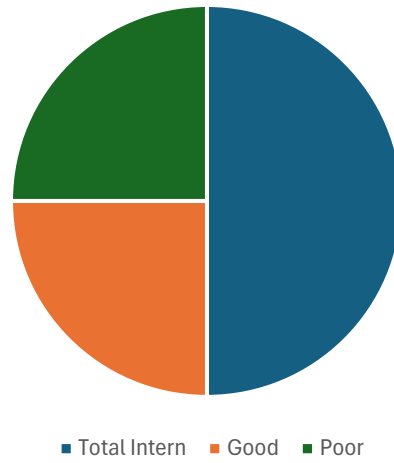


Intern Performance Prediction Report

| Intern ID | Name | Attendance % | Tasks Completed | Feedback (1-10) | Performance Score | Predicted Performance |
|-----------|---------|--------------|-----------------|-----------------|-------------------|-----------------------|
| 1 | Ali | 99 | 10 | 10 | 75.50 | Good |
| 2 | Sara | 92 | 6 | 7 | 64.10 | Good |
| 3 | Nadeem | 98 | 8 | 9 | 72.30 | Good |
| 4 | Aqsa | 90 | 8 | 7 | 63.30 | Good |
| 5 | Amir | 98 | 1 | 10 | 74.10 | Good |
| 6 | Shavaiz | 50 | 3 | 7 | 42.80 | Poor |
| 7 | Waseem | 67 | 5 | 6 | 49.00 | Poor |
| 8 | Ayesha | 89 | 5 | 9 | 67.50 | Good |
| 9 | Imran | 80 | 4 | 8 | 60.40 | Good |
| 10 | Naeem | 99 | 3 | 7 | 67.30 | Good |
| 11 | Asif | 30 | 4 | 10 | 40.40 | Poor |
| 12 | Kinza | 45 | 3 | 5 | 35.30 | Poor |
| 13 | Farha | 40 | 6 | 8 | 40.60 | Poor |
| 14 | Mohsin | 51 | 7 | 9 | 48.70 | Poor |
| 15 | Shoaib | 58 | 8 | 4 | 39.80 | Poor |
| 16 | Umer | 73 | 1 | 10 | 61.60 | Good |
| 17 | Hassan | 55 | 1 | 8 | 47.60 | Poor |
| 18 | Bilal | 50 | 7 | 5 | 38.20 | Poor |
| 19 | Shahbaz | 43 | 7 | 4 | 32.20 | Poor |
| 20 | Kashif | 73 | 8 | 10 | 62.30 | Good |



Predicted Performance



Dataset Overview

Total Interns: 20

Performance Categories:

Good: 10 interns (50%)

Poor: 10 interns (50%)