

Website goal

My website will be centered on voice recording services, where my clients will be able to know the dates and times of booking, as well as a group of packages divided by time and service so that each client can choose the package that suits him, the site is designed with the goal of organizing and benefiting clients with voice recording services. Not only that, but as a sound recording company, we strive to keep up with the development process as much as possible.

Who is the website for?

The site is intended for individuals and businesses interested in any productive audio matters. To make this clear, we will design a site that can serve any company seeking to record an advertisement voice over, for example, or even seeking to market only itself. We also offer our services to anyone who wants to record a song, a lyric poem, or any other type of audio service. This site is designed for anyone who wants to benefit from our distinguished voice services, as we will provide him with all the information, prices, and reservation times. We will strive to serve our customers as much as possible through this site to ensure that they will receive an excellent service.

What do customers/ users expect to find or do there?

Everyone should expect the best service from the website, we are working through this website to provide the best and easiest experience that any customer can get, through the features provided by the site and the speed of organization and work in terms of booking dates, prices, and audio production, in addition to the multiplicity of Packages as needed, not only

these details that the customer will find in our site, but we will also provide him with all the information and people that he needs. We will ensure that each customer has an exceptional experience, and each customer should expect to have a clear experience in terms of dealing and the final product.

Is this website's primary aim to inform, to sell (ecommerce, anyone?), or to provide a service?

The website's purpose is to offer information and services, information in the form of scheduling reservations and organizing available times, and services in the form of offering various voice services packaged according to costs and services provided.

To sum things up, we as a recording company will have our ultimate goal from the website to provide information and services to our customers in the simplest way, and not only that we are working to ensure that every customer gets the best experience and service through our website, but the goal of The website in addition to serves our customers, is to expands and increases our company's sales through online services.

Scope

Give a description of the scenarios and areas that the website will cover.

The site will cover the needs of customers, as each customer will be able to book an appointment of his own, and often this appointment will be with details of what we will offer him as a company and he is our customer, the site will also cover some details about prices and contents for each cooperation package between the company and the customer and not Only that, but we are striving to develop a site where the customer can send and receive his own audio files through our site, and I mean that without resorting to only other sites.

what the finished website will be used for?

As I mentioned earlier, the main purpose of the site is to provide the opportunity for all the company's customers to obtain the company's services online and practically. The site will answer all the inquiries that customers have, in terms of booking times and dates, and we will provide them with the available packages as each package has it own Features in terms of service and content. The website will be used to inform our customers with all the information that they may need, and also to sell them our services through our website, which will also increase our sales and market, because we will be selling them those services online.

Requirements

The requirements are so important to be recognized for every website to be made, as we are going to make an online record label website, we have to take multiple things into consideration, which are: The customers, the company and the deal between them.

Guests: guests are the normal visitor that will be able to browse our products and services but without buying them, they will also be able to read more about our company protocol and way of work, they can also have an access to “about” section, which is the section that we talk more about our company and achievements.

Customer account: every new customer must have an account before he purchases any service from our website, in account making process, he should include his name and his email address, he also must verify his email, then he will be able to choose a password to his account. If he were already having an account, we will be able to let him login into his account from the same page.

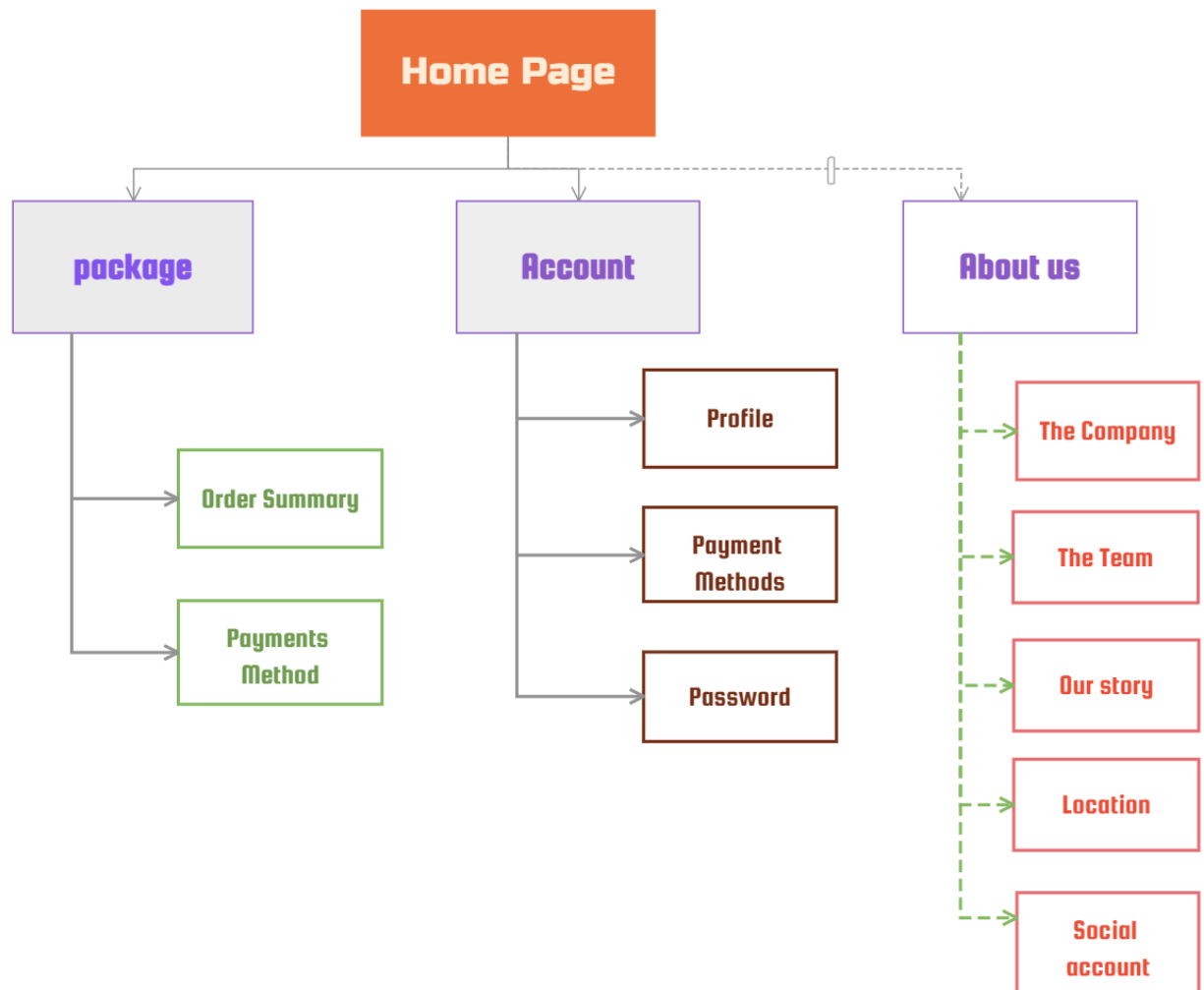
After the customer has an account or already logged in his account, he will be able to go to cart section where he can add a way to check out his product.

Cart section: in this section the user is required to add a payment method to check out his services, after he chooses his way of payment and information he will be able to check out his product.\

Rate section: Where you can rate the service after you try it, this section puts us in a great situation because we will start to test our new online website services.

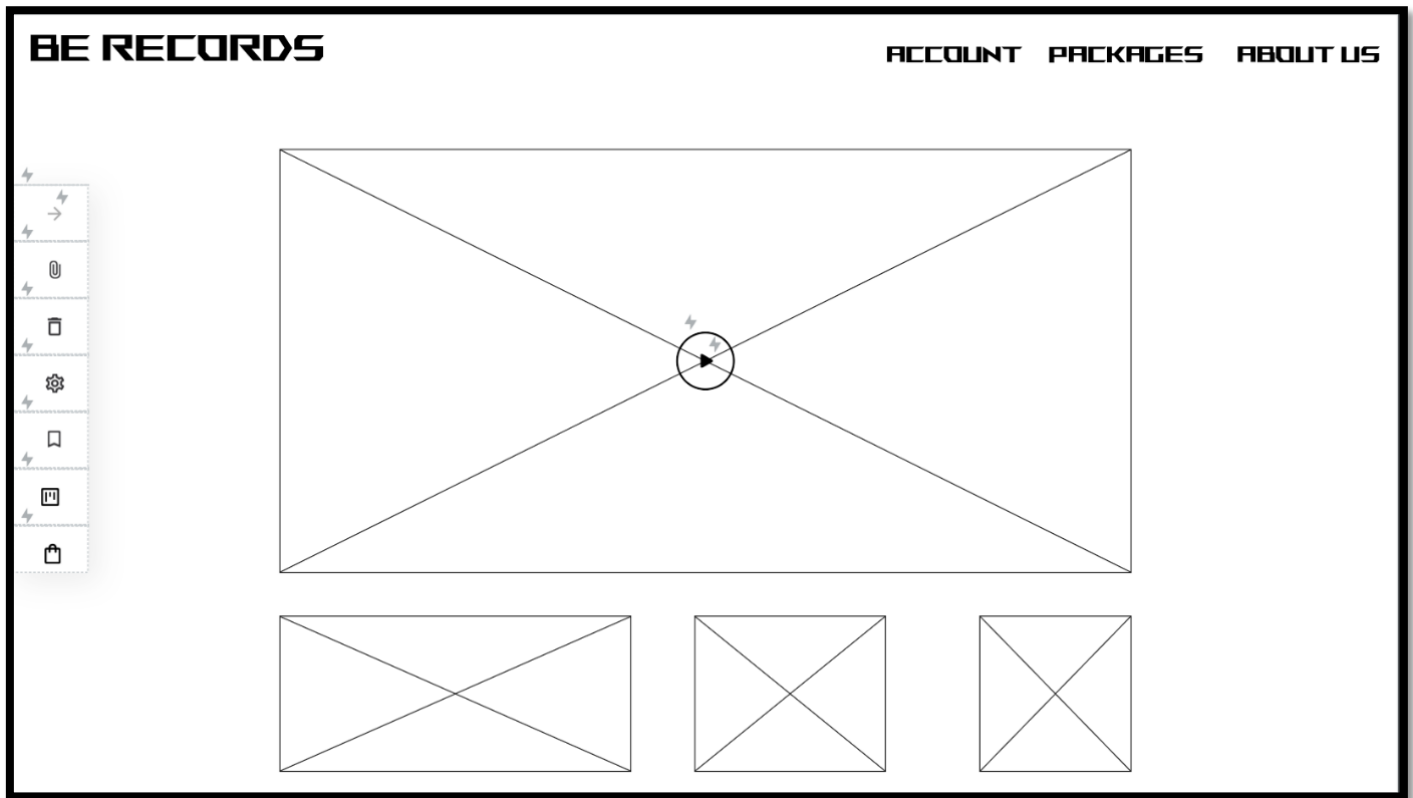
Note: Ratings section, is an extra section that I am going to work on after I finish the first three requirements.

Sitemap



Wireframe-Website

file:///C:/Users/faree/OneDrive/Desktop/GG/Prototype%201/index.html#/screens/d12245cc-1680-458d-89dd-4f0d7fb22724



file:///C:/Users/faree/OneDrive/Desktop/Prototype%201/index.html#/screens/d12245cc-1680-458d-89dd-4f0d7fb22724



ACCOUNT

JOIN BE !!

 SIGN IN

 SIGN UP

OR

 LOGIN WITH  G

 LOGIN WITH  T

 LOGIN WITH  F



PACKAGES

JOIN BE !!

15% SALE

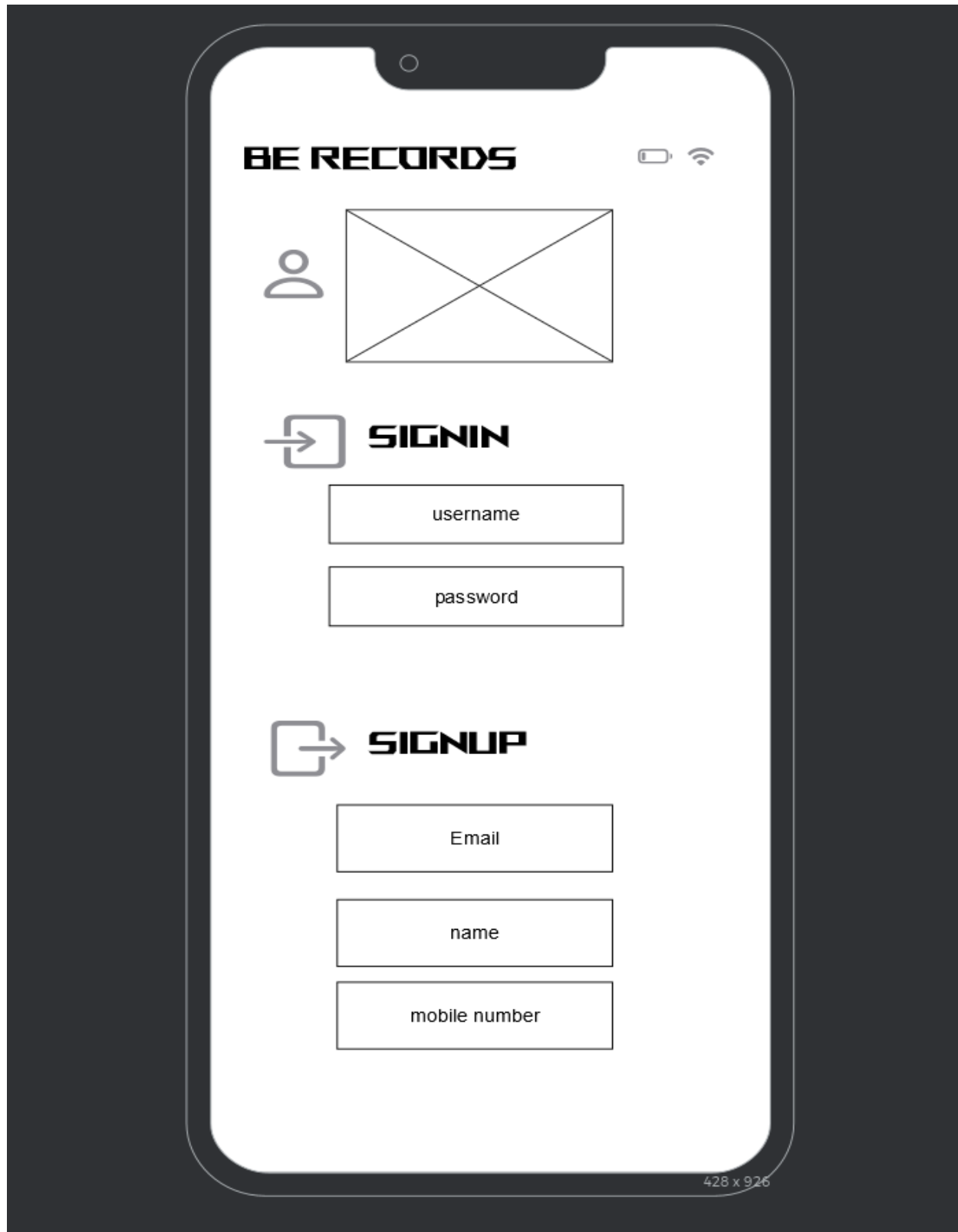
 ONLY FOR 199\$

OR

25% SALE

 ONLY FOR 299\$

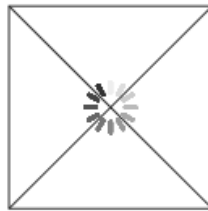
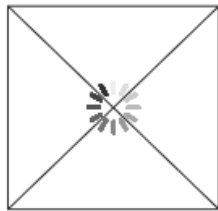
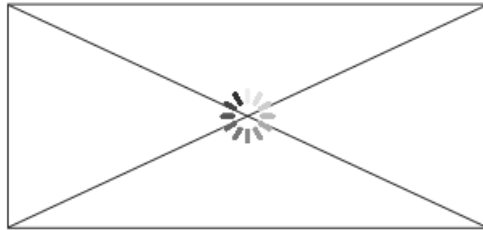
Wireframe-Mobile



BE RECORDS



WELCOME -----



ABOUT

PACKAGE

ACCOUNT

THE COMPANY

PACKAGE 1

PROFILE

THE TEAM

PAYMENT

OUR STORY

**SOCIAL
ACCOUNTS**

PACKAGE 2

PASSWORD



LOGOUT

428 x 926

Wireframe Elements

No	Element	Type	Description
1	Four Studio photo and logo	<i>image</i>	Advertisement photos of the studio
2	Sign in	<i>button</i>	A button to able users to login
3	Sign up	<i>button</i>	A button to able users to register
4	Sign out	<i>Button/footer</i>	A button to able users to sign out
5	About	<i>Nav bar</i>	To read more about the company
6	Packages	<i>Nav bar</i>	To look up for available packages
7	Account	<i>Nav bar</i>	Able the user to manage his account

Launching

purchased website domain name: naderdweik.80proof

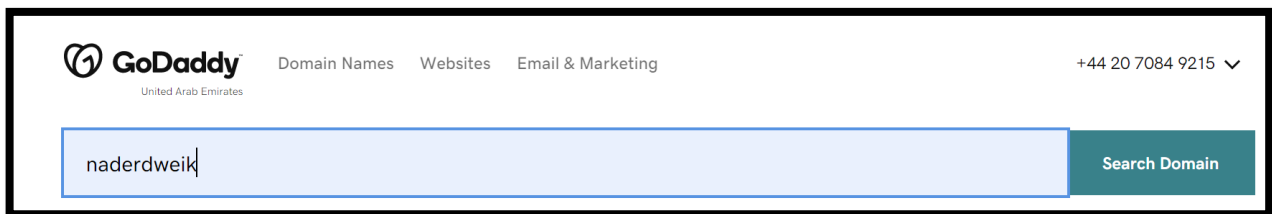
the host used to publish your website: Freehosting.com

The process that I had followed to publish my website:

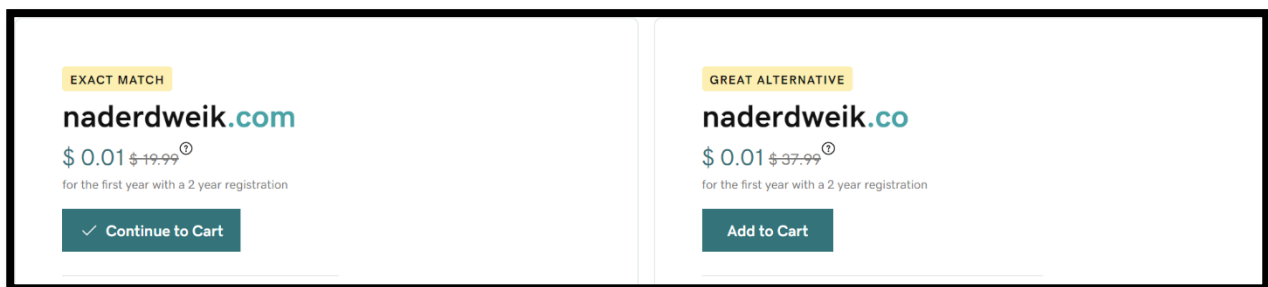
First thing you must do is to buy a domain from a trusted domain publisher, there is too many famous websites that offer you domains, such as: GoDaddy.com, porkbun.com, domain. Google.

To buy a domain:

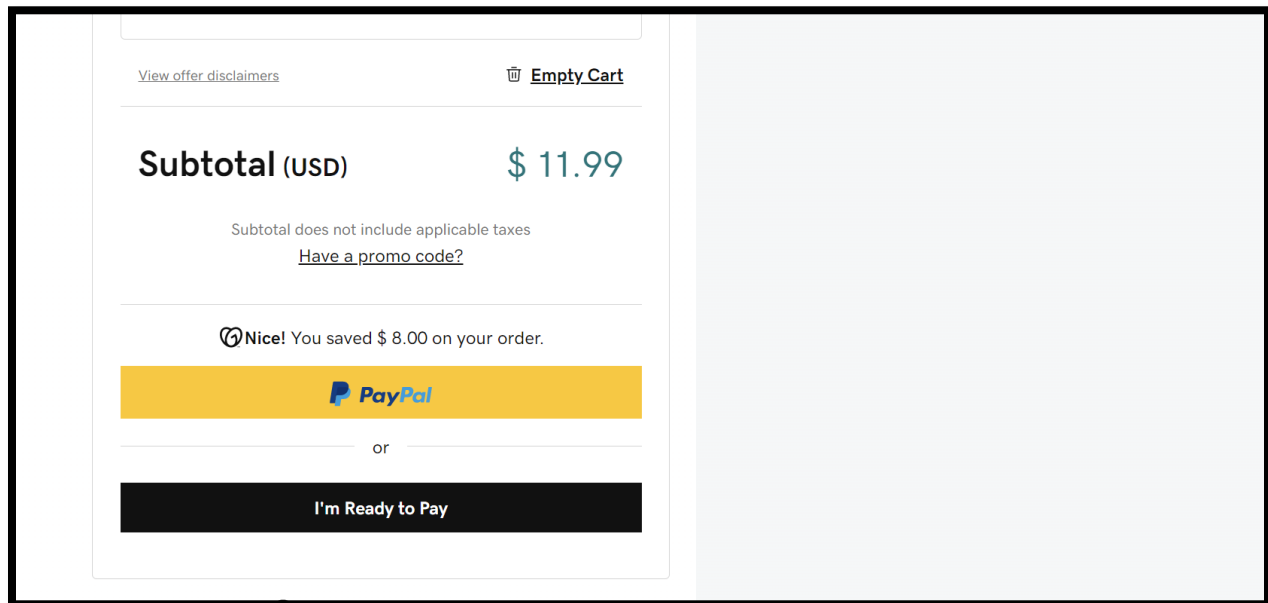
Step -1 go to GoDaddy.com and type a domain name that you would like to buy.

A screenshot of the GoDaddy website's domain search interface. The header shows the GoDaddy logo, navigation links for 'Domain Names', 'Websites', and 'Email & Marketing', and a phone number '+44 20 7084 9215' with a dropdown arrow. Below the header is a search bar with the text 'naderdweik' entered. To the right of the search bar is a teal button labeled 'Search Domain'.

Step -2 choose your domain:

A screenshot of the GoDaddy domain selection interface, showing two options for the domain 'naderdweik'. The left option is labeled 'EXACT MATCH' and shows 'naderdweik.com' for \$0.01 (original price \$19.99) for the first year with a 2-year registration. It has a teal button labeled 'Continue to Cart'. The right option is labeled 'GREAT ALTERNATIVE' and shows 'naderdweik.co' for \$0.01 (original price \$37.99) for the first year with a 2-year registration. It has a teal button labeled 'Add to Cart'.

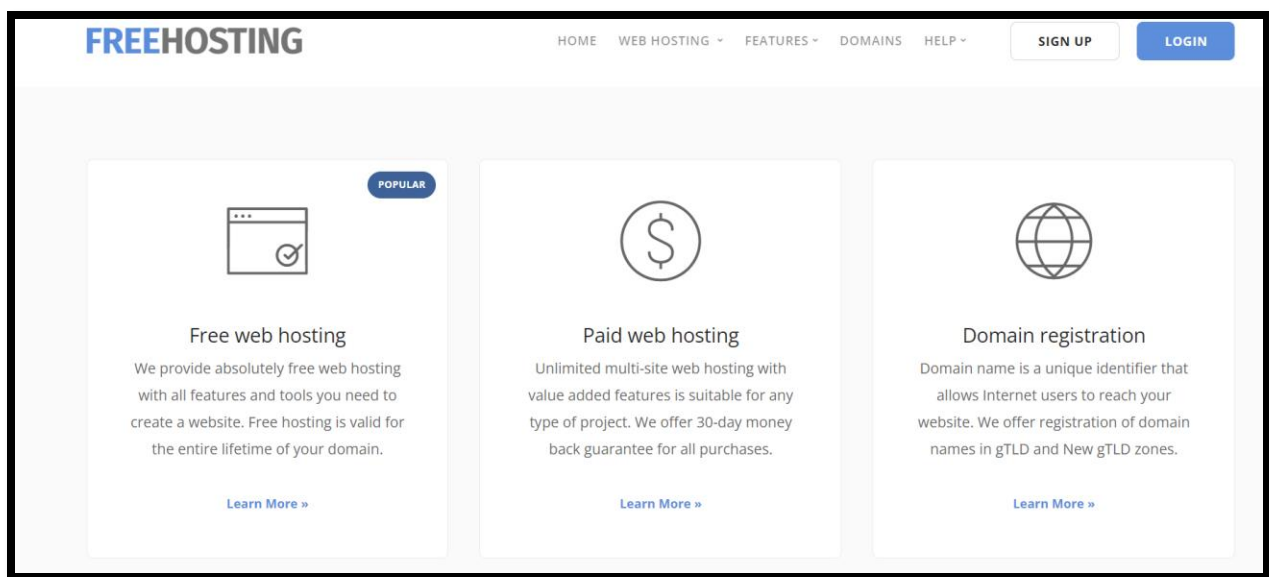
Step -3 proceed to check out



Host your Domain:

There is more than one choice you could go for a paid web hosting or for a free one, in my case I am going for a free one, and here are the steps for it.

Step -1 Go for freehosting.com, choose free web hosting



Step -2 choose the third choice, “using existing domain”

Shopping Cart

Categories

Website Hosting

+ Actions

Register a New Domain

Transfer in a Domain

View Cart

Choose a Domain...

☐ Register a new domain

☐ Transfer your domain from another registrar

☒ I will use my existing domain and update my nameservers

www.

Use

Step -3 proceed to check out

Shopping Cart

Categories

Website Hosting

+ Actions

Register a New Domain

Transfer in a Domain

View Cart

Configure

Configure your desired options and continue to checkout.

Free Hosting
10 GB of disk space
Unlimited bandwidth
1 hosted website
1 e-mail account
1 MySQL database
No subdomains
No domain aliases

Hosting on free servers.
PHP mail() and SSL are not included.

Available Addons

Order Summary

Free Hosting
Website Hosting

Free Hosting

Setup Fees:

\$0.00 USD

\$0.00 USD

\$0.00 USD
Total Due Today

Continue →

Review & Checkout

Product/Options	Price/Cycle
<div>Free Hosting Edit</div> <div>Website Hosting</div> <div>nader.com</div>	<div>\$0.00 USD</div> <div>Free</div>

Apply Promo Code

Enter promo code if you have one

Validate Code

Empty Cart

Order Summary

Subtotal

Totals

\$0.00 USD
Total Due Today

Checkout →

Continue Shopping

Step -4 order confirmation

Order Confirmation

Thank you for your order. You will receive a confirmation email shortly.

Your Order Number is: 2235524105

If you have any questions about your order, please open a support ticket from your client area and quote your order number.

[Continue To Client Area](#)

Step -5 get our hosting number

Your Info

htu
keeoe dojoj
2320232
3
amman, wife, 12132
Jordan

[Update](#)

Contacts

No Contacts Found

[+ New Contact...](#)

Shortcuts

Hosted domains status [Update All](#)

This panel displays whether your hosted domains are properly configured and linked with hosting account on our servers.

No active accounts found.

If you see Failed status above, possible reason can be that domain is:

- not using our DNS servers:
 - NS1.FREEHOSTING.COM (144.217.241.178)
 - NS2.FREEHOSTING.COM (94.130.110.63)
- not registered or expired;
- suspended;

Note: Although DNS server changes are realtime, DNS cache propagation can take up to 24 hours.

Step -6 put your hosting number in the website that you have used to manage your domain with

MANAGE DNS RECORDS

Here you can configure custom DNS records for your domain.

Type: A - Address record

Host: .naderdweik.80proof

Answer:

TTL: 600 Priority: 1

Notes: This is for your own use and does not affect DNS.

<u>TYPE</u> ↕	<u>HOST</u>	<u>ANSWER</u>	<u>TTL</u>	<u>PRIORITY</u>	<u>OPTIONS</u>
A	<input type="text" value="144.217.241.178"/> .naderdweik.80proof	<input type="text" value="94.130.110.63"/>	<input type="text" value="600"/>		🔍 ⬅
notes	<input type="text"/>				
ALIAS	<input type="text"/> .naderdweik.80proof	pixie.porkbun.com	<input type="text" value="600"/>		🔍 ⬅
notes	<input type="text"/>				
ALIAS	www.naderdweik.80proof	pixie.porkbun.com	600		✎ 🗑
CNAME	*.naderdweik.80proof	pixie.porkbun.com	600		✎ 🗑
MX	naderdweik.80proof	fwd1.porkbun.com	600	10	✎ 🗑
MX	naderdweik.80proof	fwd2.porkbun.com	600	20	✎ 🗑
TXT	naderdweik.80proof	v=spf1 include:_spf.porkbun.com ~all	600		✎ 🗑

