


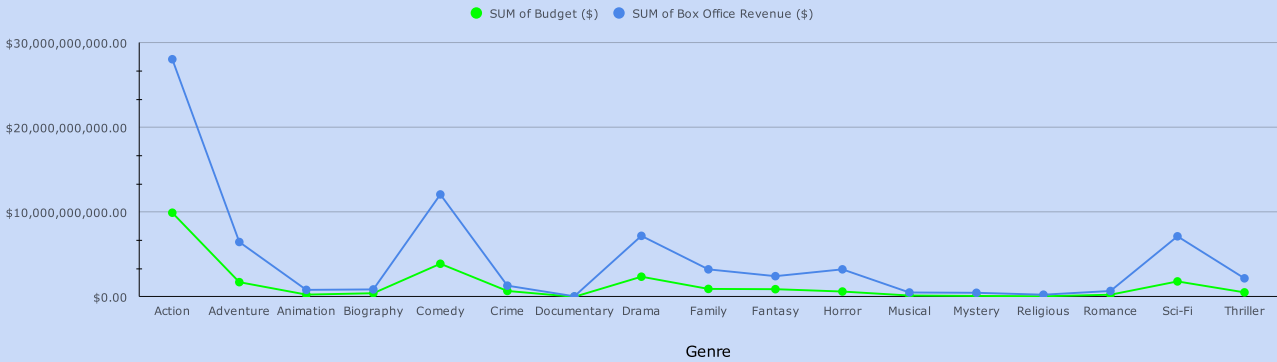
Movies Revenue from 2012-2016 by Nadia Heath

Top 5 Box Offices Revenue Movies

Movie Title	Release Date	Year	Movie Title	Box Office Revenue (\$)
Despicable Me 2	2013-06-20	2013		\$970,800,000.00
The Hobbit: The Battle of the Five Armies	2014-12-01	2014		\$956,000,000.00
Ice Age: Continental Drift	2012-07-13	2012		\$877,000,000.00
Batman v Superman: Dawn of Justice	2016-03-19	2016		\$872,700,000.00
The Twilight Saga: Breaking Dawn – Part 2	2012-11-16	2012		\$829,700,000.00

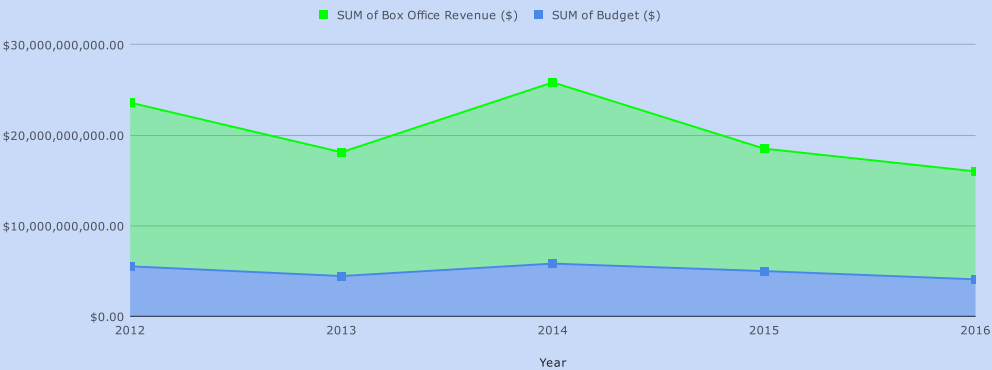
Genre Sum Budget and Revenue

Genre Sum Budget and Revenue



Sum Budget and Box of Office Rev. Per Year

Sum Budget and Box of Office Rev. Per Year



Number of Movies by Directors bwtwn '12-'16

Director (1)	COUNTA of Year ▼
David Ayer	4
Antoine Fuqua	3
Chris Renaud	3
James Wan	3
Jaume Collet-Serra	3
Nicholas Stoller	3
Paul Feig	3
Phil Lord	3
Robert Schwentke	3
Shawn Levy	3
Steven Spielberg	3
Tim Story	3
Woody Allen	3
Andy Fickman	2
Angelina Jolie	2
Ariel Vromen	2
Barry Sonnenfeld	2

Number of Movies by Cast bwtwn '12-'16

Cast (1)	COUNTA of Year ▼
Tom Cruise	5
Liam Neeson	5
Bradley Cooper	5
Adam Sandler	5
Tom Hardy	4
Shailene Woodley	4
Seth Rogen	4
Ryan Reynolds	4
Melissa McCarthy	4
Matt Damon	4
Joseph Gordon-Levitt	4
Johnny Depp	4
Jennifer Lawrence	4
Jason Bateman	4
Jake Gyllenhaal	4
Hugh Jackman	4
Ethan Hawke	4
Colin Farrell	4

Total Net.Profit Per Movie Titles

Total Net Profit Per Movie Title

