

Segment total value...

5.49bn

Active Commodities...

26

Inactive commoditie...

4

Total OPTFUT Marke...

4.86bn

Total FUTCOM Marke...

630.27M

Month



All



Segment

All



Commodity

All



Instrument Ty...

All

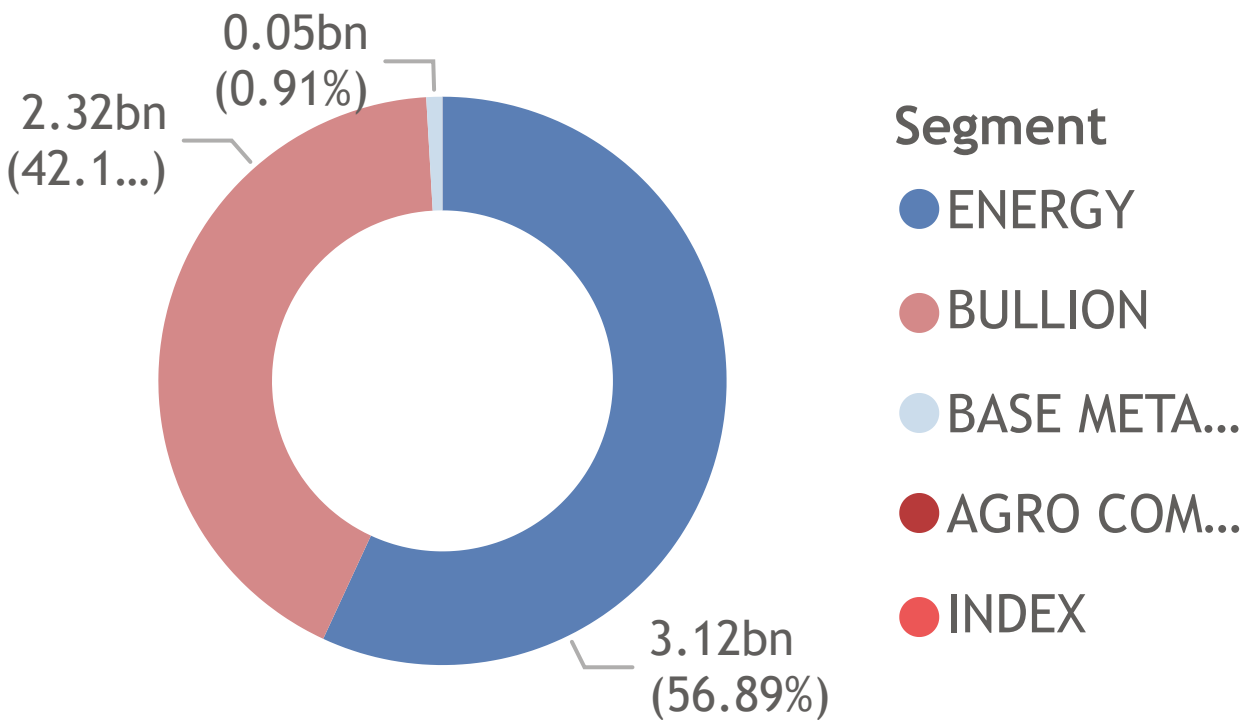


IsActiveComm...

All

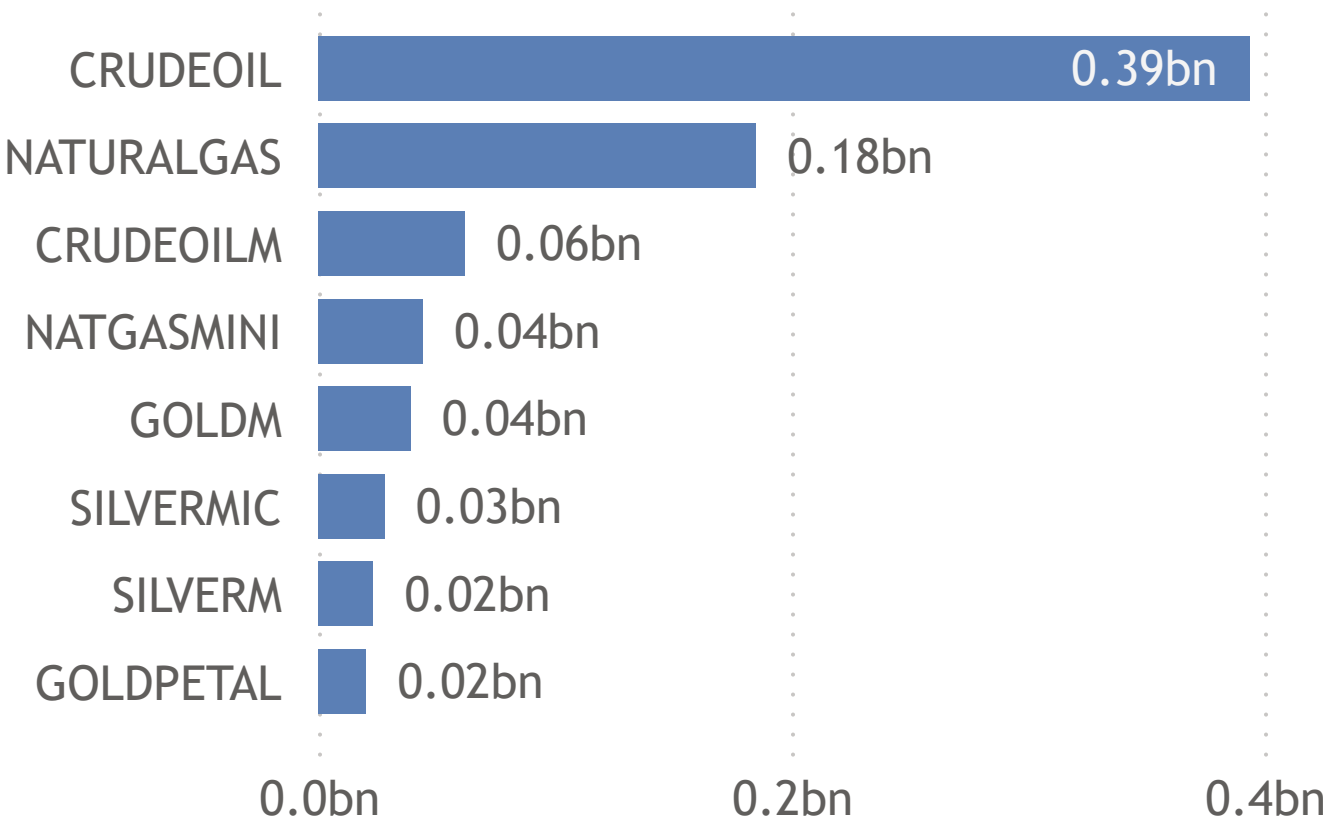


Segment-Wise Contribution



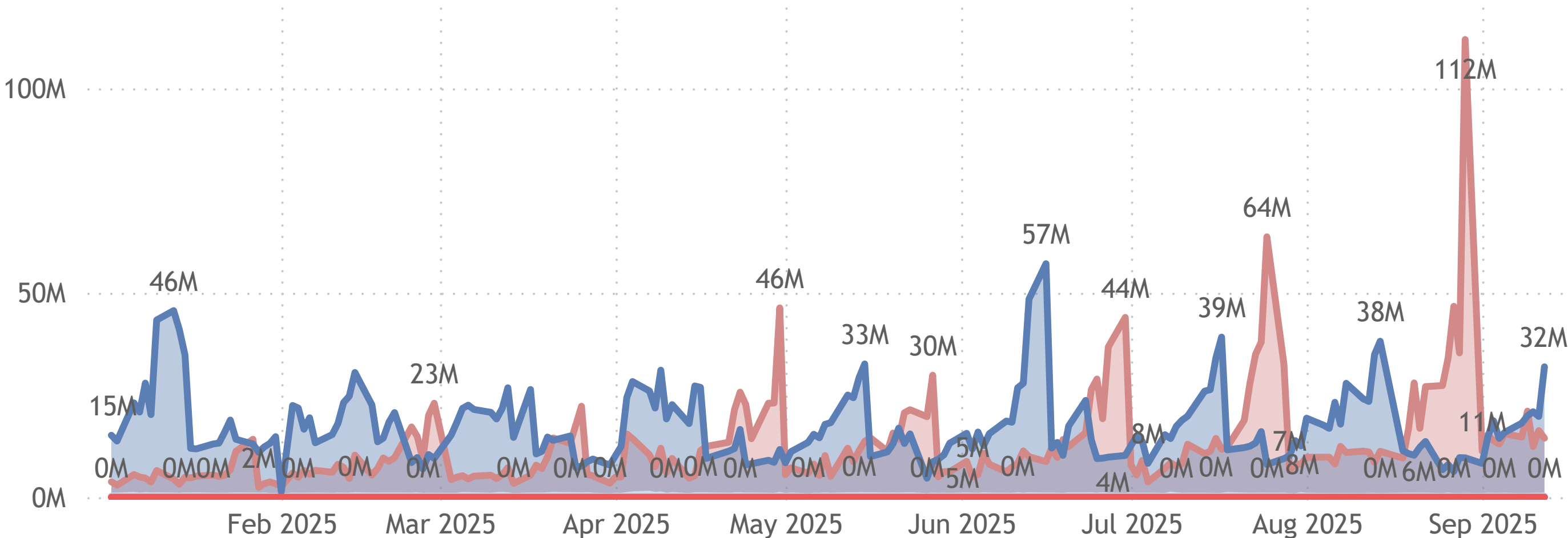
Instrument Type	Commodity	Sum of Total Value (Lacs)
FUTCOM	COTTON	0.00
FUTCOM	COTTONOIL	0.00
FUTCOM	STEELREBAR	0.00
FUTIDX	MCXMETLDEX	0.00
FUTCOM	KAPAS	27.03
FUTCOM	NICKEL	4,934.26
FUTCOM	CARDAMOM	5,119.51
FUTCOM	COTTONCNDY	17,063.44
FUTIDX	MCXBULLDEX	67,838.21
FUTCOM	MENTHAOII	72,350.90
Total		5,488,843,038.79

Top 10 Traded Contracts (Lots) by Commodity



Trading Value Trends by Segment and Time

Segment ● AGRO COMMODITIES ● BASE METALS ● BULLION ● ENERGY ● INDEX



Comparison of FUTCOM and OPTFUT Market Value (₹ Lacs)

● Total FUTCOM Market Value (Lacs) ● Total OPTFUT Market Value (Lacs)

