

₹ 1.98T

Total Value

1.36K

Avg of prev. close price

1.36K

Avg of open price

1.46bn

Total Volume

30.90M

Total Trades

1.36K

Avg of vwap

47.19

Avg Trade Size (shares)

63.95K

Value per Trade

₹ 1,382.60 ▲ ₹ 2.20 (0.16%)

Average of 52W H Average of 52W L

▲ 3,196.98

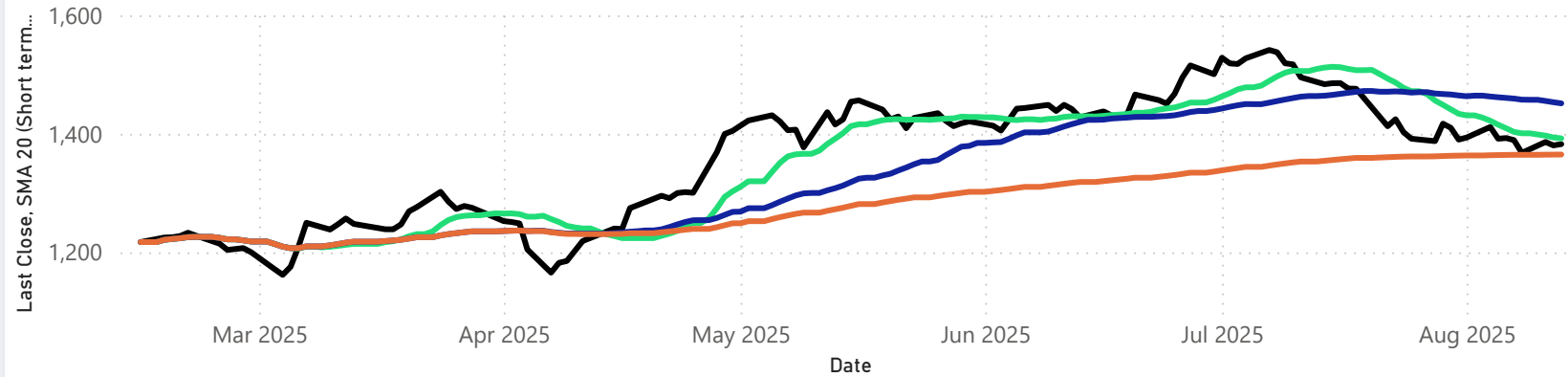
▼ 1,129.04

Date


All

"Reliance Price Trend with Short, Mid & Long-term Moving Averages"

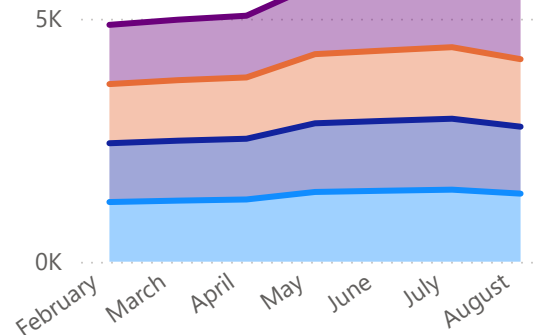
● Last Close ● SMA 20 (Short term trend) ● SMA 50 (mid term trend) ● SMA 200 (long term trend)



Reliance – Last Close vs. 6-Month High & Low

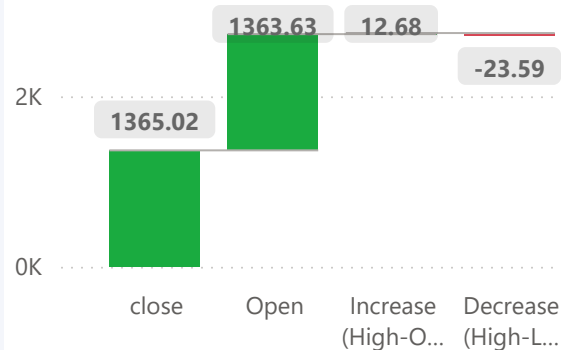


Monthly OHLC Average Movement



Waterfall Value by Stage

● Increase ● Decrease



1.49K ▲

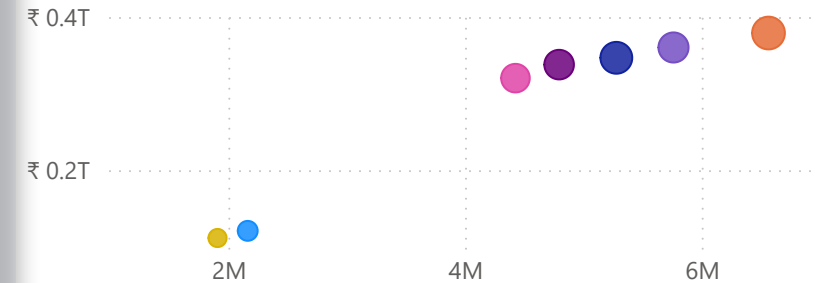
Highest Close Last 30 Days

1.22K ▼

Lowest Close Last 30 Days

Monthly Summary of Trades, Value & Volume

Month ● February ● March ● April ● May ● June ● July ● August



Daily Change % by Year, Month and Day

