

Credit Card Transaction Report

Total Revenue

55.3M

Total Interest

7.8M

Transaction
Amount

44.5M

Transaction
Count

655.7K

Card_Category	Sum of Revenue	Sum of Total_Trans_Amt	Sum of Interest_Earned
Blue	46139398	36957875	64,95,887.74
Silver	5586332	4586746	8,12,081.28
Gold	2454072	2024078	3,73,784.16
Platinum	1135608	953314	1,61,629.05
Total	55315410	44522013	78,43,382.23

Q4

Q3

Q2

Q1

Week_Start_Date

All

F

M

Low

Med

High

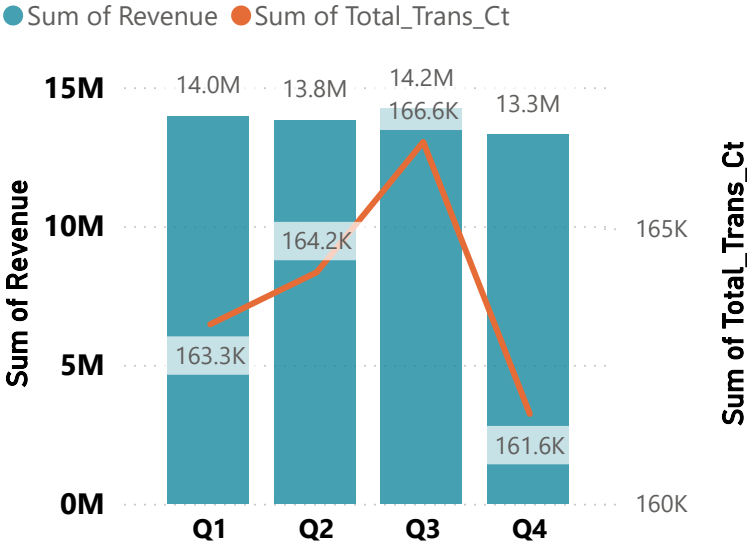
Silver

Blue

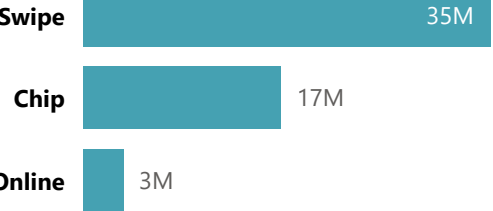
Gold

Platin...

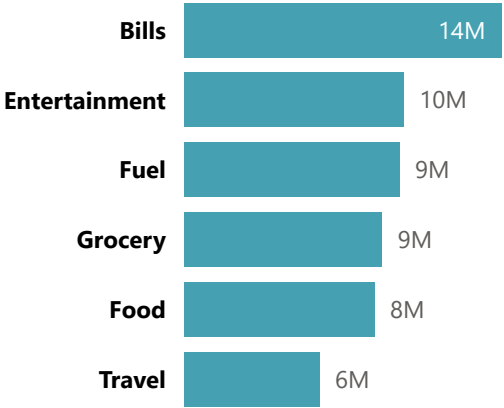
QTR Revenue and Transaction Count



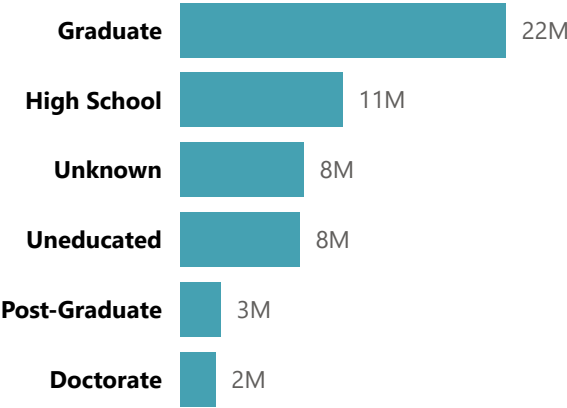
Revenue by Use chip



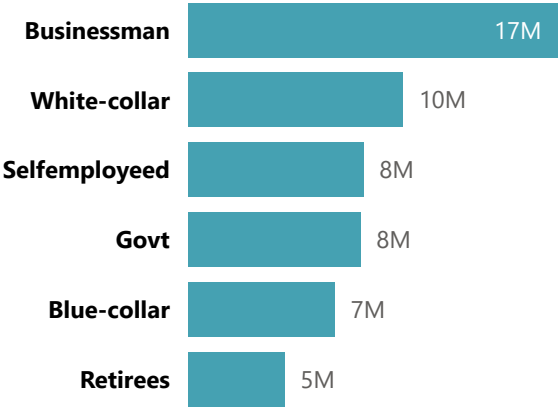
Revenue by Expenditure Type



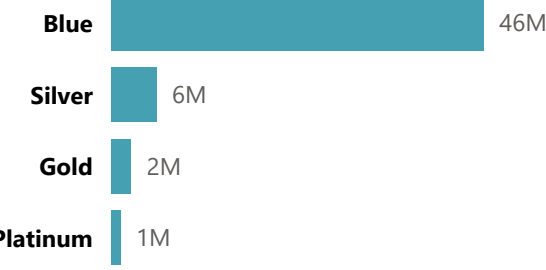
Revenue by Education Level



Revenue by Customer Job



Revenue by Card



Credit Card Customer Report

Q4

Q3

Q2

Q1

Week_Start_Date

All

Total
Revenue

55.3M

Total Interest

7.8M

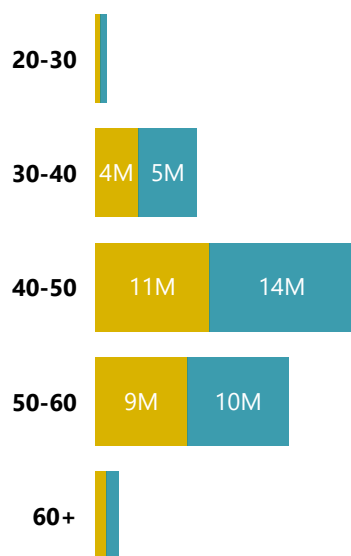
Income

576M

CSS

3.19

Revenue by Age Group



M

30M

F

25M

Low

Med

High

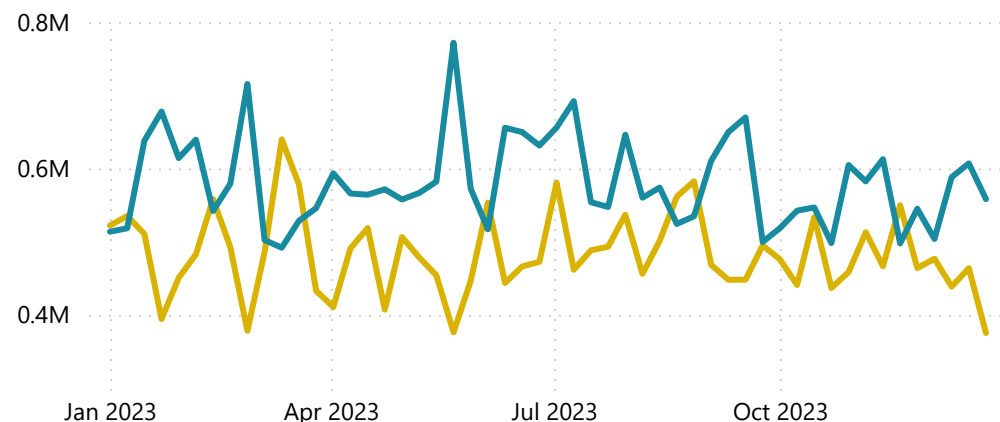
Silver

Blue

Gold

Platin...

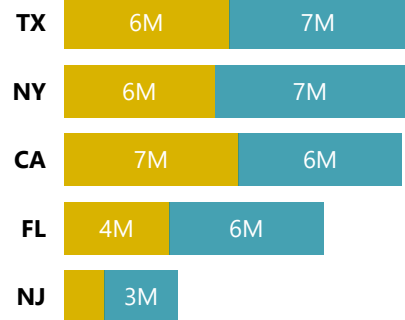
Revenue by Week



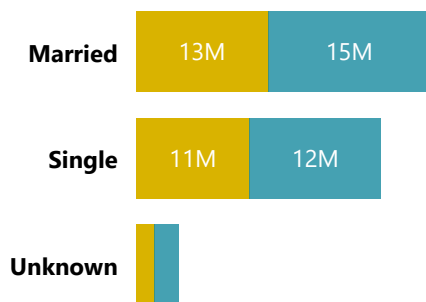
Customer_Job Sum of Revenue Sum of Income Sum of Interest_Earned

Retirees	4535184	48675030	6,30,359.24
Blue-collar	6904279	72262158	9,52,800.57
Selfemployeed	8261758	75313288	11,19,741.81
Govt	8111701	88773989	11,60,016.37
White-collar	10114656	103930055	14,41,073.93
Businessman	17387832	186959919	25,39,390.31
Total	55315410	575914439	78,43,382.23

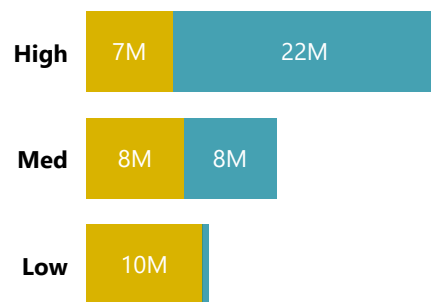
Revenue by State Code



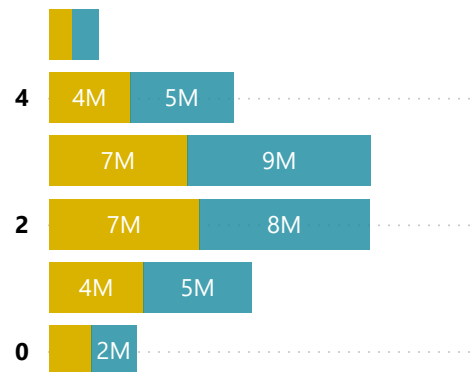
Revenue by Marital Status



Revenue by Income Type



Revenue by Dependent Count



Revenue by Education Level

