

CREDIT CARD CUSTOMER REPORT

Sum of Revenue

57M

Sum of Total_Trans_Amt

46M

Sum of Income

588M

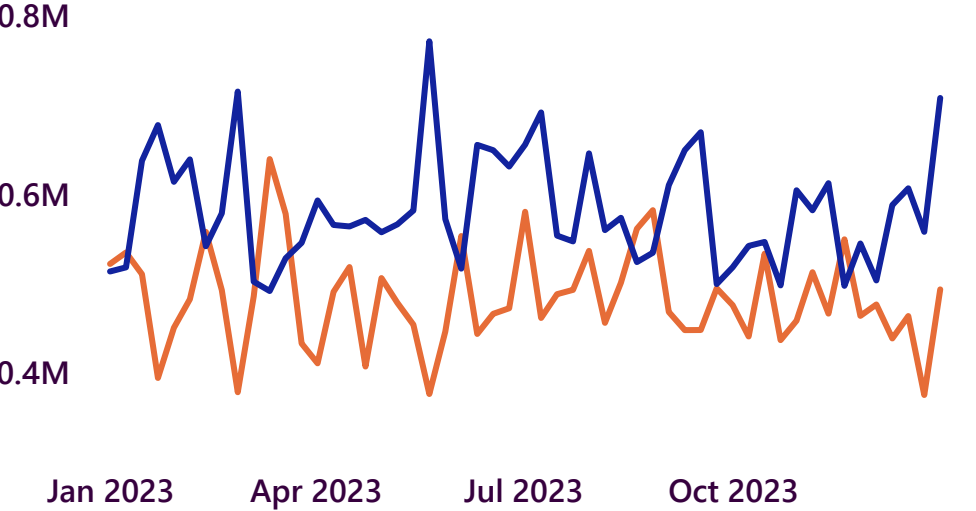
Average of...

3.19

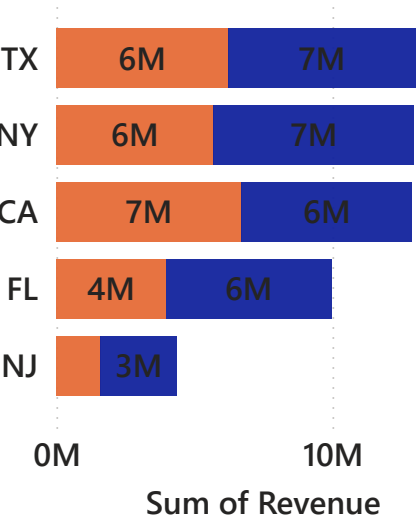
Week_Start_Date

All

Sum of Revenue by Year, Month, Day and Gender



Revenue by State_cd



Q4

Q3

Q2

Q1

Swipe

Online

Chip

Gold

Silver

Blue

Platinum

Low

Medium

High

M

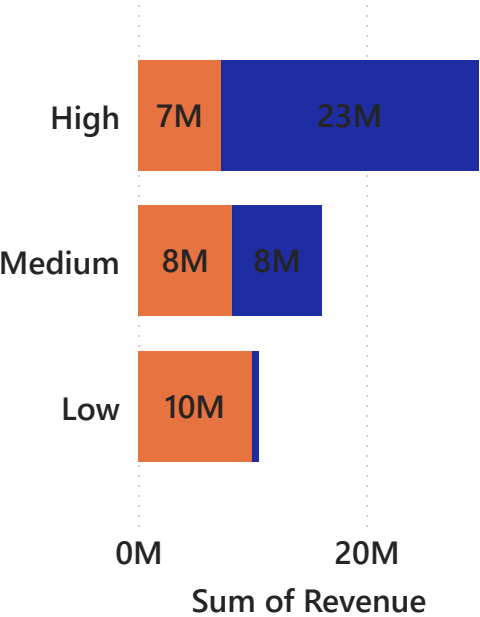
31M

F

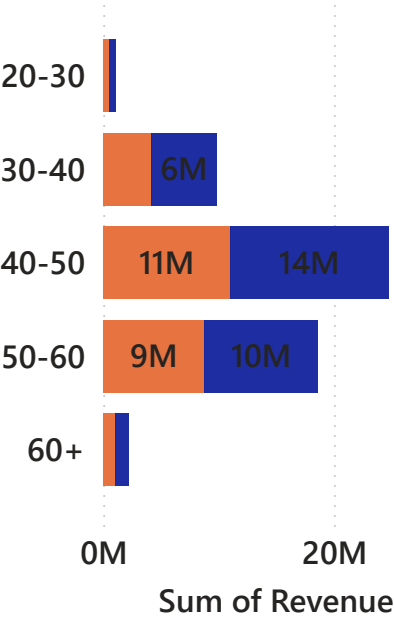
26M

Customer_Job	Sum of Revenue	Sum of Interest_Earned	Sum of Income
Blue-collar	7040606	9,67,751.42	73516911
Businessman	17697472	25,84,604.01	190350431
Govt	8335534	11,82,230.84	90834727
Retirees	4617448	6,41,692.22	49619308
Selfemployeed	8542826	11,41,510.40	77659931
Total	56517011	79,82,479.81	587599783

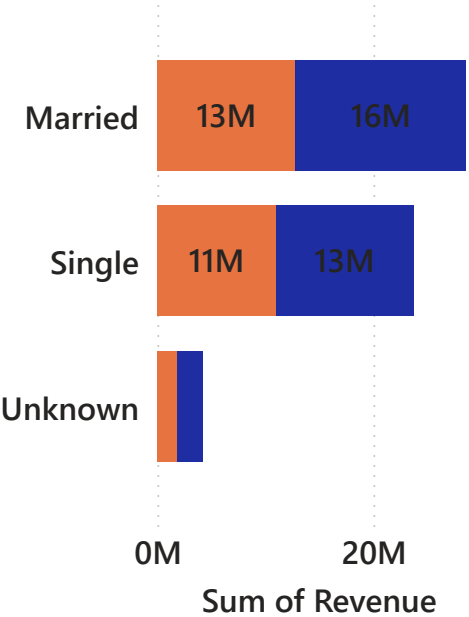
Revenue by Income group



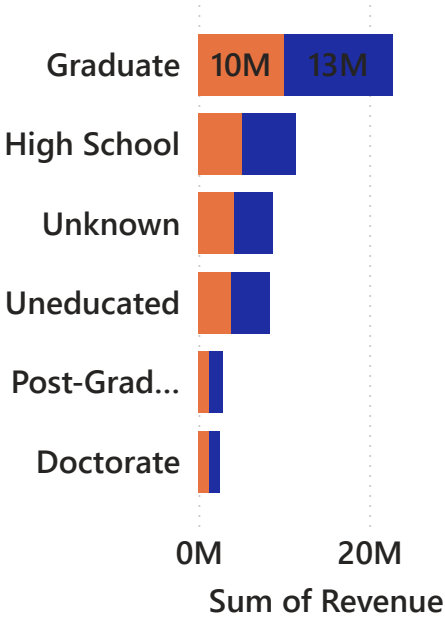
Revenue by Age group



Revenue by Marital status



Revenue by education level



Revenue by Depd_count

