

# Credit Card Transaction Report

Revenue  
45M

Interest  
7.84M

Transactions  
656K

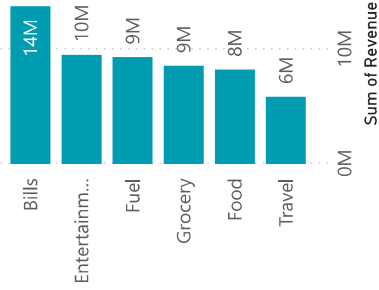
Amount  
55M

Q4Q3Q2Q1

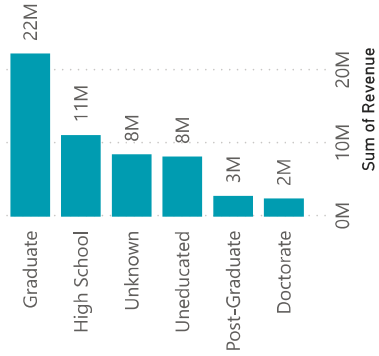
All




Revenue by Expenditure Type



Revenue by Education Level



Revenue and Total Transactions by Qtr



F

M

Silver

Blue

Gold

Platinum

Mid

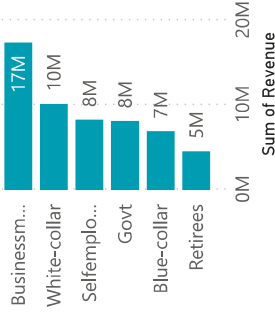
Low

High

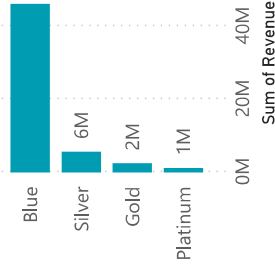
card\_category Sum of Revenue Sum of Total\_Trans\_Amt Sum of Interest\_Earned

|          |          |          |              |
|----------|----------|----------|--------------|
| Blue     | 46139398 | 36957875 | 6,495,887.74 |
| Silver   | 5586332  | 4586746  | 812,081.28   |
| Gold     | 2454072  | 2024078  | 373,784.16   |
| Platinum | 1135608  | 953314   | 161,629.05   |
| Total    | 55315410 | 44522013 | 7,843,382.23 |

Revenue by Job Type



Revenue by Card Category



Revenue by Use Type

