

## SCN-001-TC-001

### Verify adding a new employee

This screenshot shows the 'Add Employee' form in the OrangeHRM system. The form is located at the URL `opensource-demo.orangehrmlive.com/web/index.php/pim/addEmployee`. The left sidebar contains a navigation menu with options like Search, Admin, PIM, Leave, Time, Recruitment, My Info, Performance, Dashboard, Directory, Maintenance, Claim, and Buzz. The main content area is titled 'Add Employee' and includes a profile picture placeholder. The form fields are as follows:

Field	Value
Employee Full Name*	Nagasa Anandes Putra Ramadhan
Employee Id	8888
Create Login Details	<input checked="" type="checkbox"/>
Username*	nagasa.anandes
Status	<input checked="" type="radio"/> Enabled <input type="radio"/> Disabled
Password*	*****
Confirm Password*	*****

Below the password fields, there is a note: "For a strong password, please use a hard to guess combination of text with upper and lower case characters, symbols and numbers". At the bottom right, there are 'Cancel' and 'Save' buttons.

This screenshot shows the 'View Personal Details' page for the employee Nagasa Anandes Ramadhan. The page is located at the URL `opensource-demo.orangehrmlive.com/web/index.php/pim/viewPersonalDetails/empNumber/164`. The left sidebar is the same as in the previous screenshot. The main content area is titled 'Nagasa Anandes Ramadhan' and includes a profile picture. The 'Personal Details' section contains the following fields:

Field	Value
Employee Full Name*	Nagasa Anandes Putra Ramadhan
Employee Id	8888
Other Id	
Driver's License Number	
License Expiry Date	yyyy-dd-mm
Nationality	-- Select --
Marital Status	-- Select --
Date of Birth	yyyy-dd-mm
Gender	<input type="radio"/> Male <input type="radio"/> Female

At the bottom right, there is a 'Save' button.

## SCN-001-TC-002

### Verify editing an employee

OrangeHRM

opensource-demo.orangehrmlive.com/web/index.php/pim/viewPersonalDetails/empNumber/164

Search

Admin

PIM

Leave

Time

Recruitment

My Info

Performance

Dashboard

Directory

Maintenance

Claim

Buzz

PIM

Configuration

Employee List

Add Employee

Reports

Nagasa Anandes Ramadhan

Personal Details

Employee Full Name\*

Nagasa Anandes Putra Ramadhan

Employee Id

8888

Other Id

0808

Driver's License Number

AB1234

License Expiry Date

2024-31-07

Nationality

Indonesian

Marital Status

Single

Date of Birth

2008-08-08

Gender

☒ Male ☐ Female

\* Required

Save

OrangeHRM

opensource-demo.orangehrmlive.com/web/index.php/pim/viewPersonalDetails/empNumber/164

Search

Leave

Time

My Info

Performance

Dashboard

Directory

Claim

Buzz

PIM

Configuration

Employee List

Add Employee

Reports

Nagasa Anandes Ramadhan

Personal Details

Employee Full Name\*

Nagasa Anandes Putra Ramadhan

Employee Id

8888

Other Id

0808

Driver's License Number

AB1234

License Expiry Date

2024-31-07

Nationality

Indonesian

Marital Status

Single

Date of Birth

2008-08-08

Gender

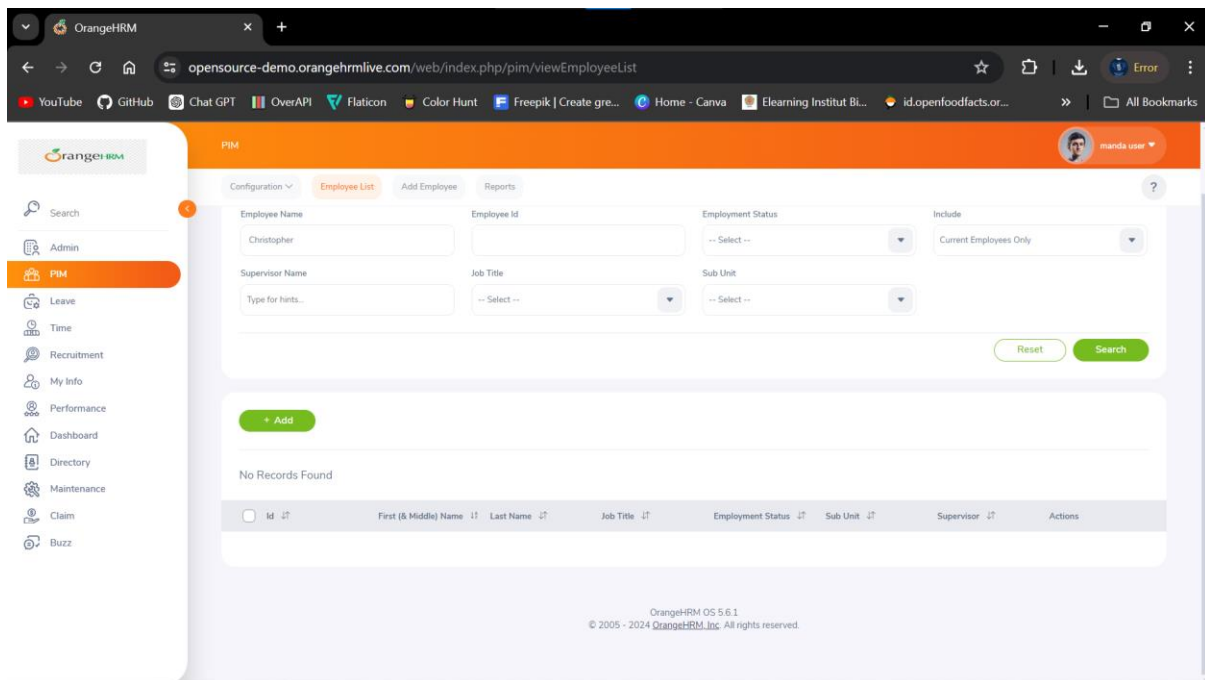
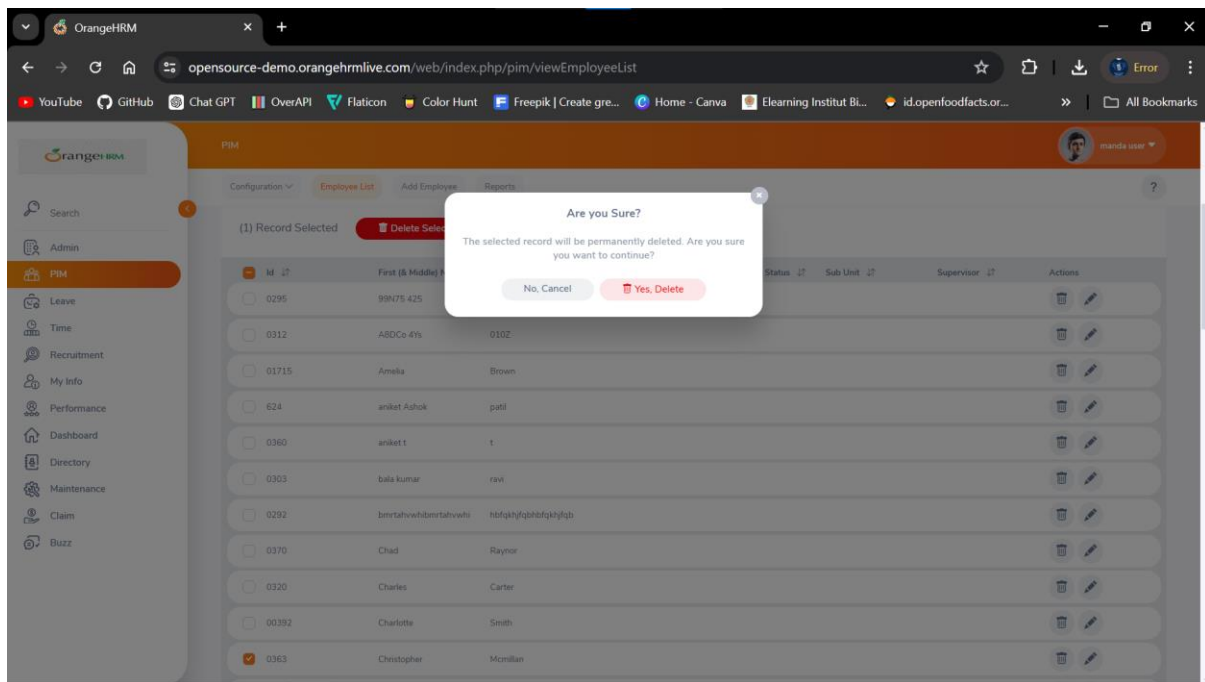
☒ Male ☐ Female

\* Required

Save

## SCN-001-TC-003

### Verify deleting an employee



## SCN-002-TC-001

### Verify employee search functionality

OrangeHRM

opensource-demo.orangehrmlive.com/web/index.php/pim/viewEmployeeList

Search

Admin

PIM

Leave

Time

Recruitment

My Info

Performance

Dashboard

Directory

Maintenance

Claim

Buzz

PIM

Configuration Employee List Add Employee Reports

Employee Information

Employee Name Employee Id Employment Status Include

Nagasa 8888 -- Select -- Current Employees Only



Supervisor Name Job Title Sub Unit

Type for hints... -- Select -- -- Select --

Reset Search

+ Add

(1) Record Found

<input type="checkbox"/>	Id	First (& Middle) Name	Last Name	Job Title	Employment Status	Sub Unit	Supervisor	Actions
<input type="checkbox"/>	8888	Nagasa Anandes Putra	Ramadhan	IT Manager	Full-Time Permanent	Development		 

OrangeHRM

opensource-demo.orangehrmlive.com/web/index.php/pim/viewEmployeeList

Search

Admin

PIM

Leave

Time

Recruitment

My Info

Performance

Dashboard

Directory

Maintenance

Claim

Buzz

PIM

Configuration Employee List Add Employee Reports

Employee Information

Employee Name Employee Id Employment Status Include

Type for hints... Full-Time Permanent Current Employees Only







Supervisor Name Job Title Sub Unit

Type for hints... -- Select -- -- Select --

Reset Search

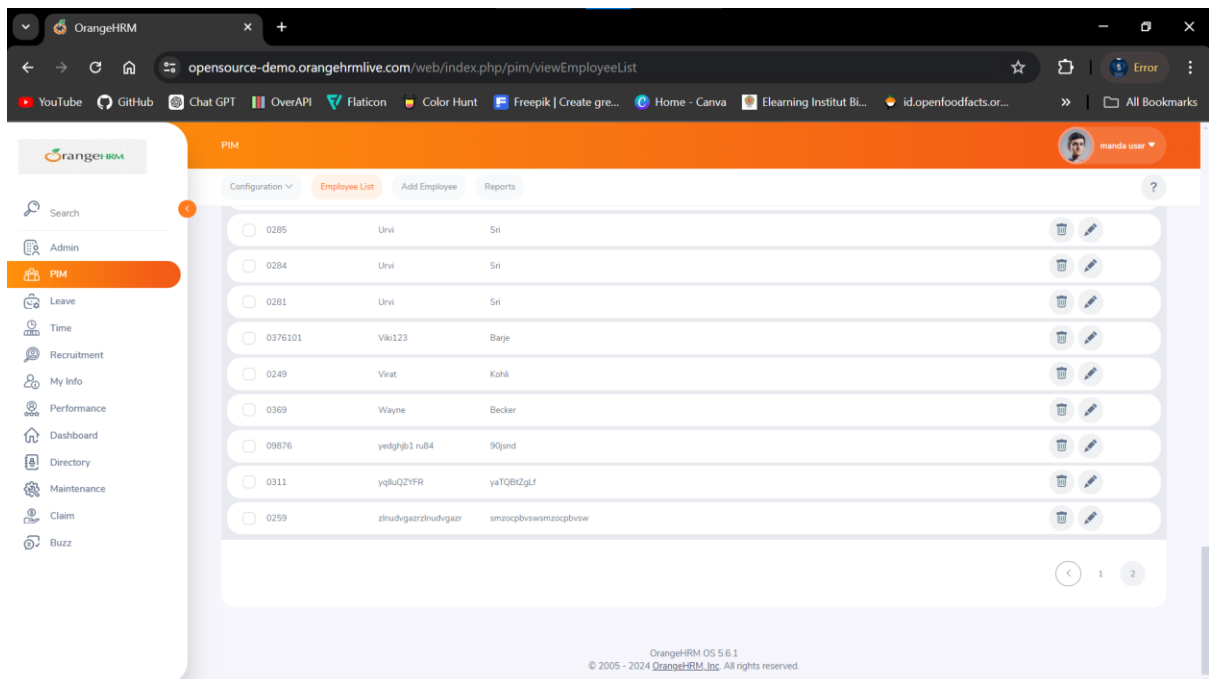
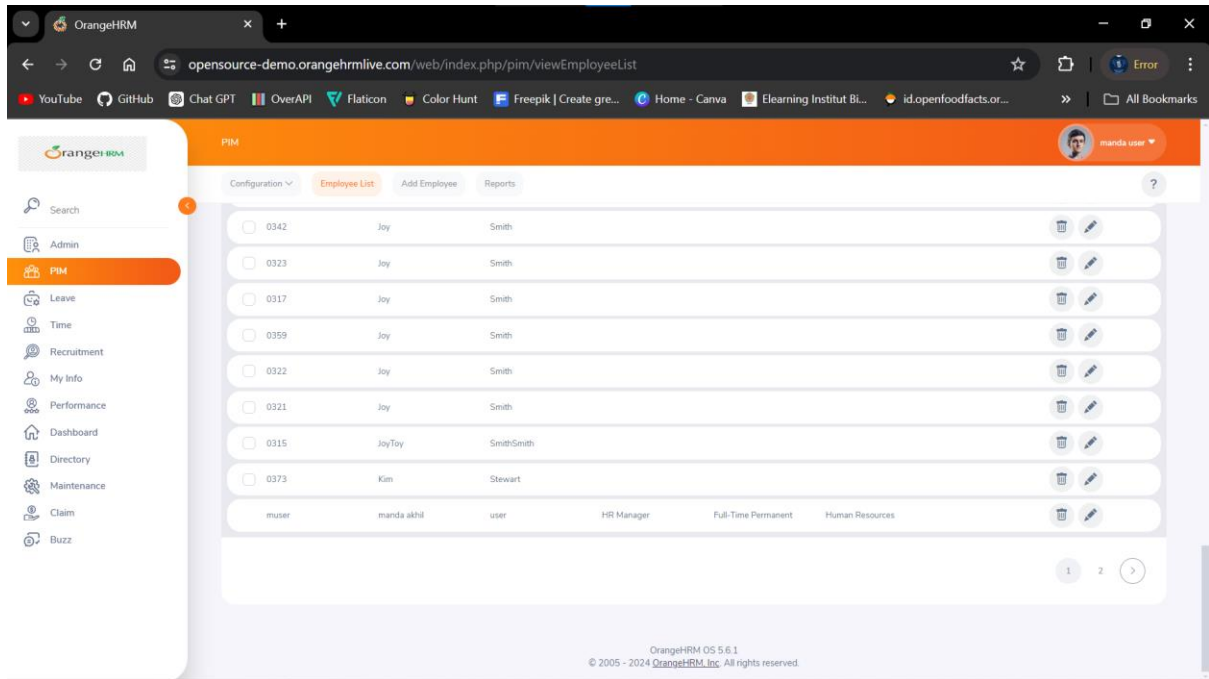
+ Add

(5) Records Found

<input type="checkbox"/>	Id	First (& Middle) Name	Last Name	Job Title	Employment Status	Sub Unit	Supervisor	Actions
<input type="checkbox"/>	muser	manda akhal	user	HR Manager	Full-Time Permanent	Human Resources		 
<input type="checkbox"/>	8888	Nagasa Anandes Putra	Ramadhan	IT Manager	Full-Time Permanent	Development		 
<input type="checkbox"/>	0034	Russel	Hamilton	Software Engineer	Full-Time Permanent	Development		 

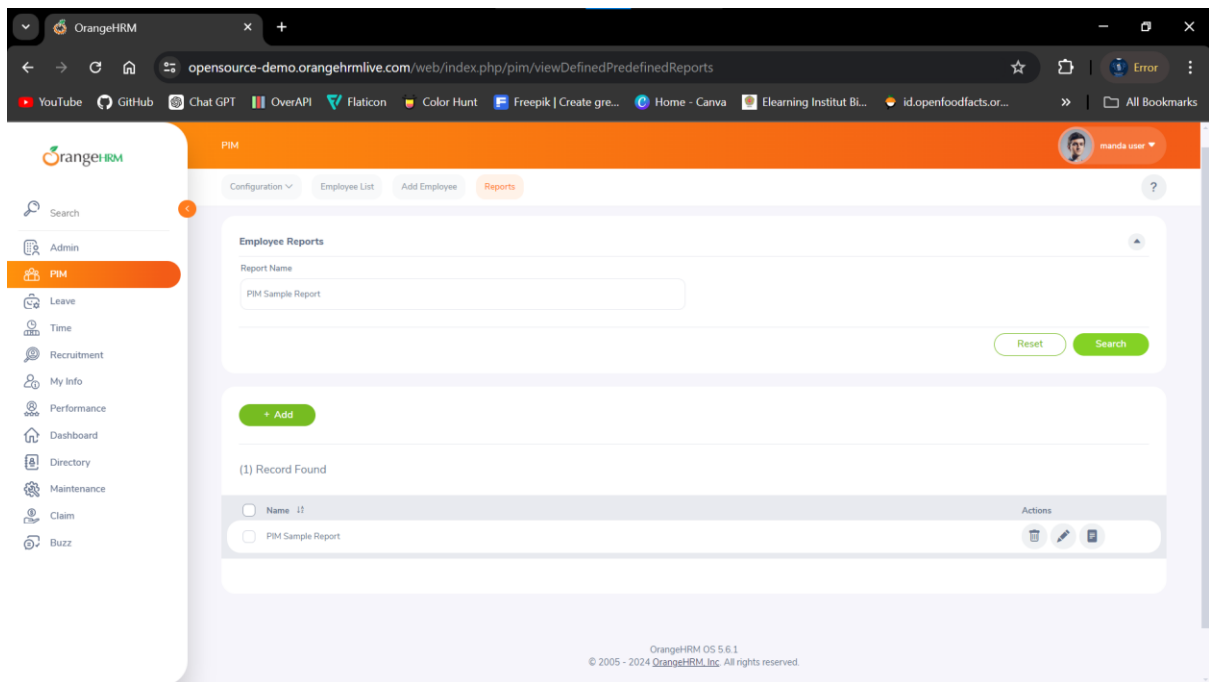
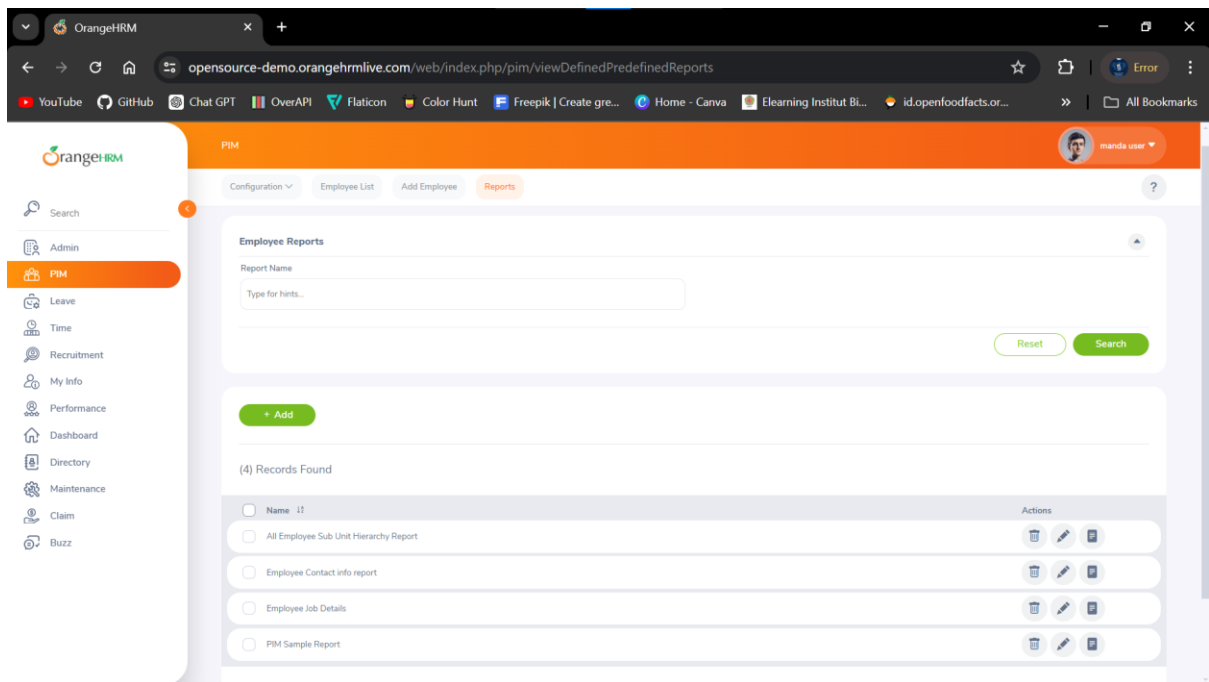
## SCN-002-TC-002

### Verify pagination in employee list



SCN-003-TC-001

Verify generating a custom report



## SCN-003-TC-002

### Verify a report details

The screenshot shows the OrangeHRM web interface. The left sidebar contains navigation links: Search, Admin, PIM (highlighted), Leave, Time, Recruitment, My Info, Performance, Dashboard, Directory, Maintenance, Claim, and Buzz. The main content area is titled 'Employee Reports' and includes a search bar with the placeholder 'Type for hints...'. Below the search bar is a '+ Add' button. A message '(4) Records Found' is displayed above a list of reports. Each report entry has a checkbox, a name, and an 'Actions' column with icons for delete, edit, and print.

<input type="checkbox"/>	Name	Actions
<input type="checkbox"/> <td>All Employee Sub Unit Hierarchy Report</td> <td>[Delete] [Edit] [Print]</td>	All Employee Sub Unit Hierarchy Report	[Delete] [Edit] [Print]
<input type="checkbox"/> <td>Employee Contact info report</td> <td>[Delete] [Edit] [Print]</td>	Employee Contact info report	[Delete] [Edit] [Print]
<input type="checkbox"/> <td>Employee Job Details</td> <td>[Delete] [Edit] [Print]</td>	Employee Job Details	[Delete] [Edit] [Print]
<input type="checkbox"/> <td>PIM Sample Report</td> <td>[Delete] [Edit] [Print]</td>	PIM Sample Report	[Delete] [Edit] [Print]

The screenshot shows the 'Employee Contact info report' page. The left sidebar is the same as the previous screenshot. The main content area displays a table with 133 records. The table has columns for Employee Id, Employee Last, Employee First, Address, Home Telephone, Mobile, Work Telephone, Work Email, and Other Email. The first few rows of the table are visible.

Employee Id	Employee Last	Employee First	Address	Home Telephone	Mobile	Work Telephone	Work Email	Other Email
0001	Test	Orange	--	--	--	--	test@orangehrm.com	--
0007	Anderson	Peter	421 E. DRACHMAN...	101-222-5733	212-876-0987	112-342-0005	peter@osohrm.com	--
muser	user	manda	East Monty	--	691336724	112-898-7612	classie.christiansen...	--
0034	Hamilton	Russel	--	--	--	--	russel1@osohrm.com	--
0042	Harmony	Rebecca	--	--	--	--	rebecca1@osohrm.c...	--
0087	Shaheen	Sania	--	--	--	--	sanial@osohrm.com	--
0103	Tencrady	Sara	--	--	--	--	sara1@osohrm.com	--
0247	Patil	Rahul	--	--	--	--	--	--
0249	Kohli	Virat	--	--	--	--	--	--
3332	B	Ravi	--	--	--	--	--	--

## SCN-004-TC-001

### Verify adding a new job vacancy

The screenshot shows the 'Add Vacancy' form in the OrangeHRM application. The form is titled 'Add Vacancy' and contains the following fields and controls:

- Vacancy Name\***: Text input field containing 'Flutter Developer'.
- Job Title\***: Dropdown menu with 'Software Engineer' selected.
- Description**: Text area containing 'We are hiring for flutter developer'.
- Hiring Manager\***: Text input field containing 'Timothy Lewis Amiano'.
- Number of Positions**: Text input field (empty).
- Active**: Toggle switch (checked).
- Publish in RSS Feed and Web Page**: Toggle switch (checked).
- RSS Feed URL**: Text input field containing 'https://opensource-demo.orangehrmlive.com/web/index.php/recruitment/apply/jobs.rss'.
- Web Page URL**: Text input field containing 'https://opensource-demo.orangehrmlive.com/web/index.php/recruitment/apply/jobs.html'.
- \* Required**: Label indicating required fields.
- Buttons**: 'Cancel' and 'Save' buttons.

The left sidebar shows the 'Recruitment' menu item is active. The top navigation bar shows the user is 'Test 95 user'.

OrangeHRM

+

←

→

↺

🏠

🌐

opensource-demo.orangehrmlive.com/web/index.php/recruitment/viewJobVacancy

☆

📦

📄

🔒

Error

⋮

▶ YouTube

▶ GitHub

▶ Chat GPT

▶ OverAPI

▶ Flaticon

▶ Color Hunt

▶ Freepik | Create gre...

▶ Home - Canva

▶ Elearning Institut Bl...

▶ id.openfoodfacts.or...

»

🔖 All Bookmarks

orangeHRM

🔍 Search

Admin

PIM

Leave

Time

Recruitment

My Info

Performance

Dashboard

Directory

Maintenance

Claim

Buzz

Recruitment

Test 95 user

Candidates

Vacancies

?

Vacancies

Job Title

Vacancy

Hiring Manager

Status

Software Engineer

-- Select --

-- Select --

-- Select --

Reset

Search

+ Add

(2) Records Found

<input type="checkbox"/> Vacancy	Job Title	Hiring Manager	Status	Actions
<input type="checkbox"/>	Flutter Developer	Software Engineer	Timothy Amiano	Active
<input type="checkbox"/>	Software Engineer	Software Engineer	(Deleted)	Active



SCN-004-002

Verify editing a job vacancy

This screenshot shows the 'Add Vacancy' form in the OrangeHRM system. The browser address bar indicates the URL: `opensource-demo.orangehrmlive.com/web/index.php/recruitment/addJobVacancy`. The left sidebar contains navigation links: Search, Admin, PIM, Leave, Time, Recruitment (highlighted), My Info, Performance, Dashboard, Directory, Maintenance, Claim, and Buzz. The main form area has tabs for 'Candidates' and 'Vacancies'. The 'Add Vacancy' form includes the following fields and controls:

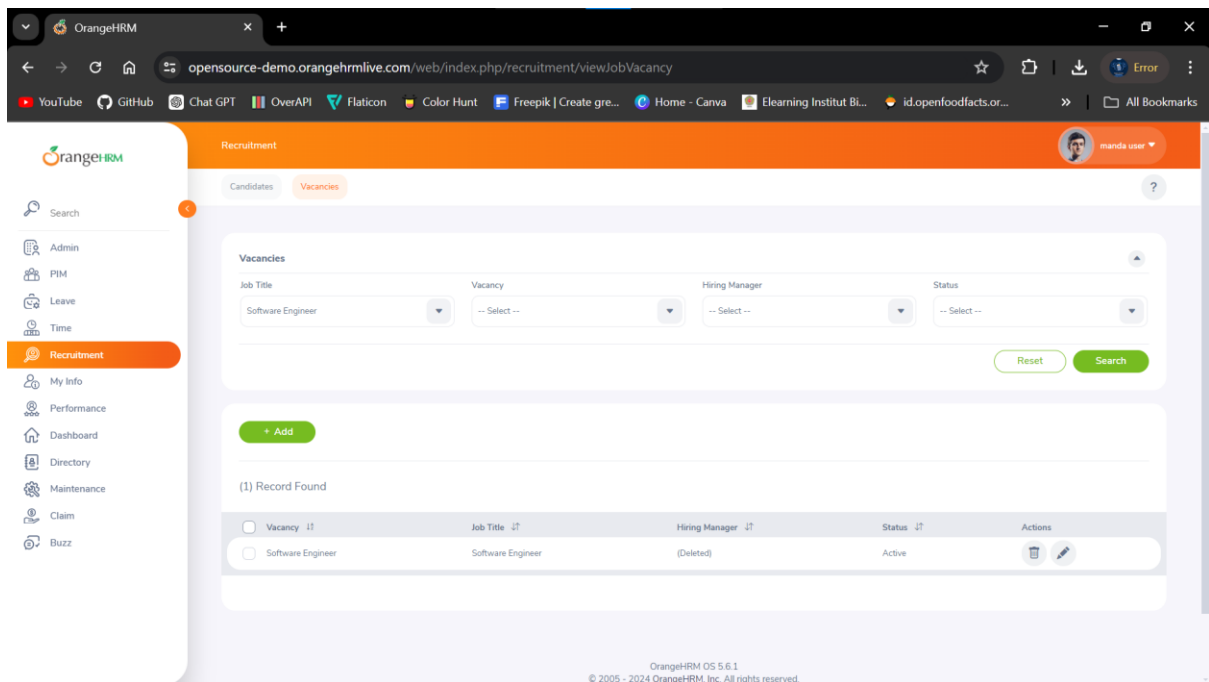
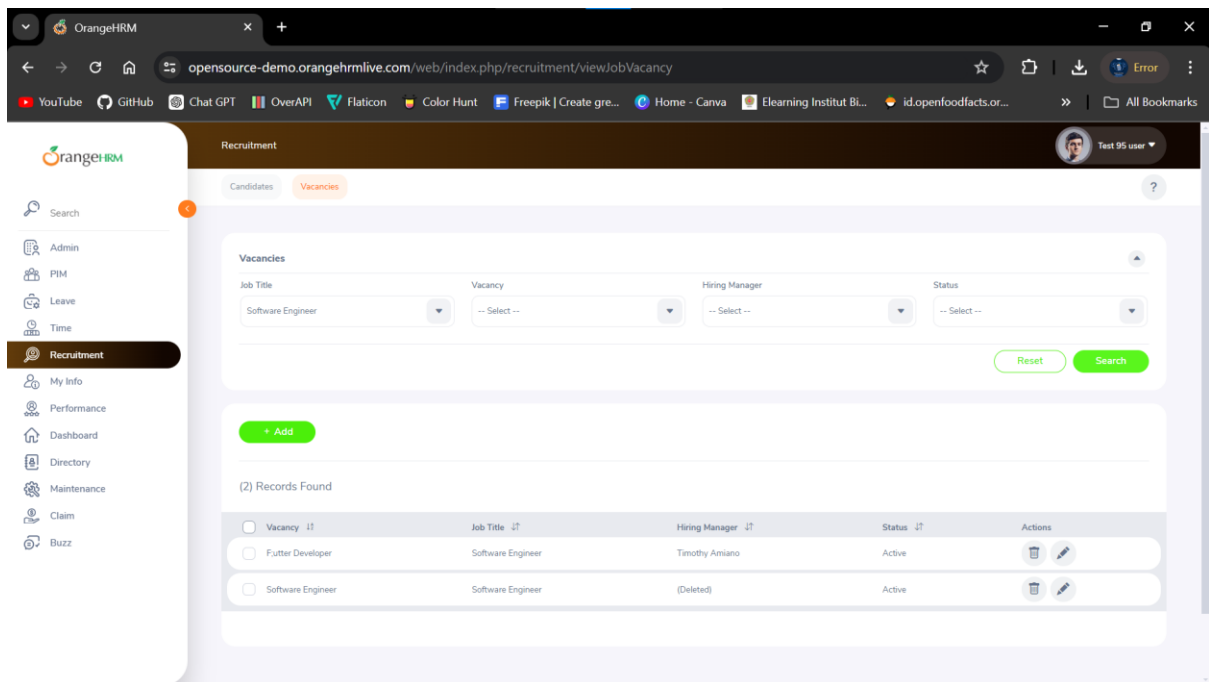
- Vacancy Name\***: Text input with 'Flutter Developer'.
- Job Title\***: Dropdown menu with 'Software Engineer' selected.
- Description**: Text area with 'We are hiring for flutter developer'.
- Hiring Manager\***: Text input with 'Timothy Lewis Amiano'.
- Number of Positions**: Text input.
- Active**: Toggle switch (checked).
- Publish in RSS Feed and Web Page**: Toggle switch (checked).
- RSS Feed URL**: `https://opensource-demo.orangehrmlive.com/web/index.php/recruitment/Apply/jobs.rss`
- Web Page URL**: `https://opensource-demo.orangehrmlive.com/web/index.php/recruitment/Apply/jobs.html`
- \* Required**: Legend for required fields.
- Buttons**: 'Cancel' and 'Save'.

This screenshot shows the 'Edit Vacancy' form in the OrangeHRM system. The browser address bar indicates the URL: `opensource-demo.orangehrmlive.com/web/index.php/recruitment/addJobVacancy/12`. The left sidebar is identical to the first screenshot. The main form area has tabs for 'Candidates' and 'Vacancies'. The 'Edit Vacancy' form includes the following fields and controls:

- Vacancy Name\***: Text input with 'Flutter Developer'.
- Job Title\***: Dropdown menu with 'Software Engineer' selected.
- Description**: Text area with 'We are hiring for flutter developer. 1. req. experience 10 years of develop using flutter'.
- Hiring Manager\***: Text input with 'Timothy Lewis Amiano'.
- Number of Positions**: Text input.
- Active**: Toggle switch (checked).
- Publish in RSS Feed and Web Page**: Toggle switch (checked).
- RSS Feed URL**: `https://opensource-demo.orangehrmlive.com/web/index.php/recruitment/Apply/jobs.rss`
- Web Page URL**: `https://opensource-demo.orangehrmlive.com/web/index.php/recruitment/Apply/jobs.html`
- \* Required**: Legend for required fields.
- Buttons**: 'Cancel' and 'Save'.

## SCN-004-TC-003

### Verify deleting a job vacancy



## SCN-005-TC-001

### Verify adding a new candidate

The screenshot shows the 'Add Candidate' form in the OrangeHRM Recruitment module. The form is titled 'Add Candidate' and includes the following fields:

- Full Name\***: A text input field containing 'Nagasa Anandes Putra Ramadhan'.
- Vacancy**: A dropdown menu showing 'Software Engineer'.
- Email\***: A text input field containing 'napr@gmail.com'.
- Contact Number**: A text input field containing '080808080808'.
- Resume**: A file upload area with a 'Browse' button and a file named '212310048 Dashboard XGRACIAS\_Xperience...'.
- Keywords**: A text input field containing 'flutter'.
- Date of Application**: A date picker showing '2024-07-07'.
- Notes**: A text area containing 'I want to be flutter developer'.
- Consent to keep data**: A checkbox that is currently unchecked.

The left sidebar shows the 'Recruitment' module selected. The top navigation bar includes the OrangeHRM logo and a user profile icon.

The screenshot shows the 'Application Stage' and 'Candidate Profile' view in the OrangeHRM Recruitment module. The 'Application Stage' section displays the candidate's name, vacancy, hiring manager, and status.

Name	Vacancy	Hiring Manager
Nagasa Anandes Putra Ramadhan	Software Engineer	N/A

Status: Application Initiated

Buttons: [Reject](#) [Shortlist](#)

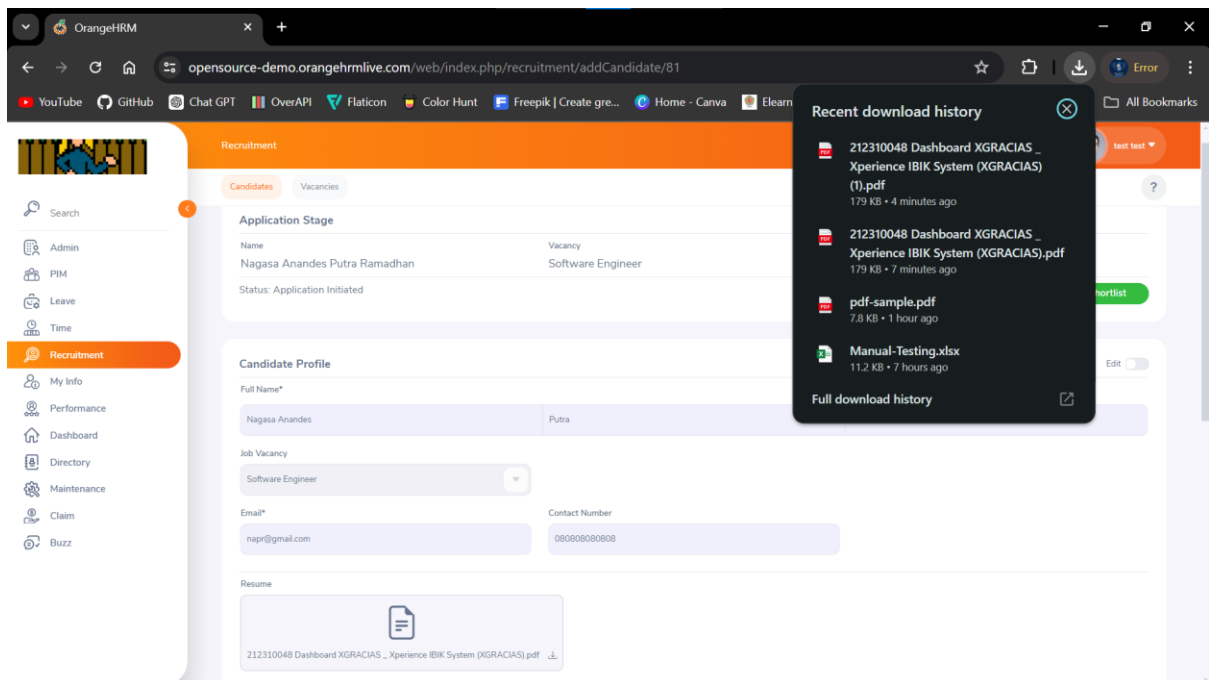
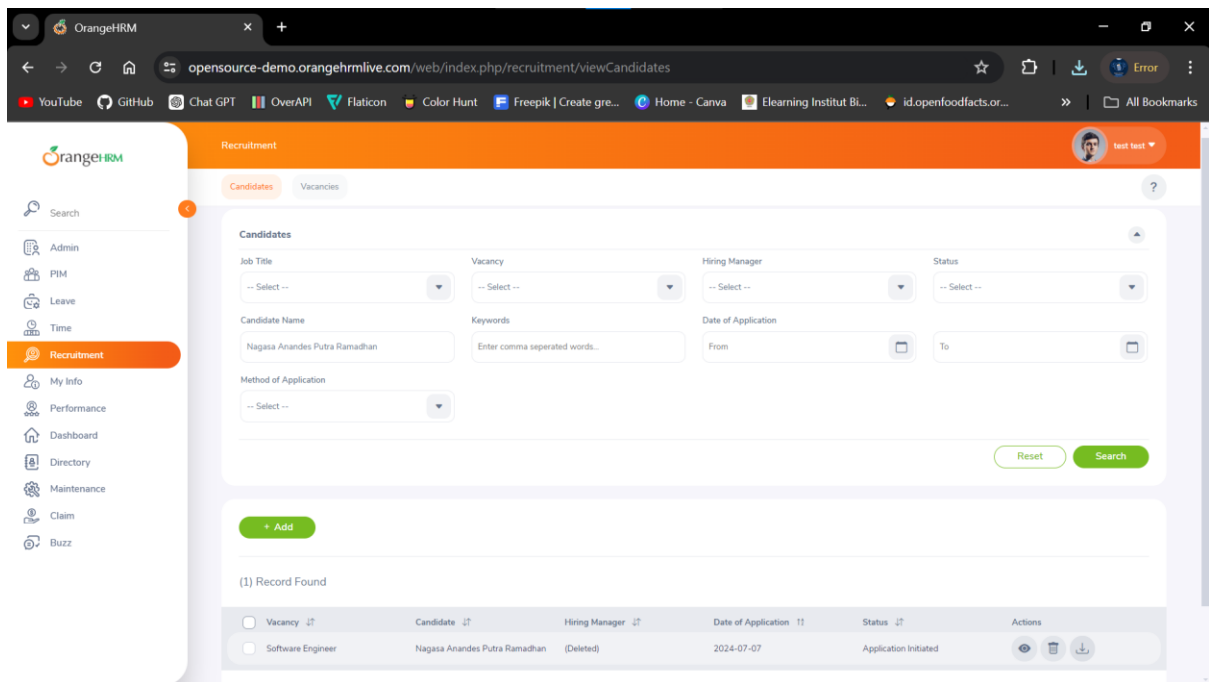
The 'Candidate Profile' section displays the candidate's details:

- Full Name\***: Nagasa Anandes Putra Ramadhan
- Job Vacancy**: Software Engineer
- Email\***: napr@gmail.com
- Contact Number**: 080808080808
- Resume**: A file upload area with a file named '212310048 Dashboard XGRACIAS\_Xperience RBK System (XGRACIAS).pdf'.

The left sidebar shows the 'Recruitment' module selected. The top navigation bar includes the OrangeHRM logo and a user profile icon.

## SCN-005-TC-002

### Verify downloading a candidate resume



## SCN-005-TC-003

### Verify deleting a candidate

The screenshot shows the OrangeHRM Recruitment page. The left sidebar contains a menu with options: Search, Admin, PIM, Leave, Time, Recruitment (highlighted), My Info, Performance, Dashboard, Directory, Maintenance, Claim, and Buzz. The main content area has a header with 'Recruitment' and a user profile 'test test'. Below the header, there are tabs for 'Candidates' and 'Vacancies'. The 'Candidates' tab is active, showing a search form with fields for Job Title (Software Engineer), Candidate Name (Type for hints...), Keywords (Enter comma separated words...), Date of Application (From and To), and Method of Application (Select --). There are 'Reset' and 'Search' buttons. Below the search form, there is a '+ Add' button and a table showing 3 records found. The table has columns: Vacancy, Candidate, Hiring Manager, Date of Application, Status, and Actions. The records are:

Vacancy	Candidate	Hiring Manager	Date of Application	Status	Actions
Software Engineer	Nagasa Anandes Putra Ramadhan	(Deleted)	2024-07-07	Application Initiated	[Eye] [Trash] [Download]
Software Engineer	Jennifer Clinton	(Deleted)	2022-12-07	Rejected	[Eye] [Trash] [Download]
Software Engineer	Phil Hughes	(Deleted)	2022-08-06	Shortlisted	[Eye] [Trash] [Download]

The screenshot shows the OrangeHRM Recruitment page after deleting a candidate. The left sidebar and header are the same as the previous screenshot. The 'Candidates' tab is active, showing the same search form. Below the search form, there is a '+ Add' button and a table showing 2 records found. The table has columns: Vacancy, Candidate, Hiring Manager, Date of Application, Status, and Actions. The records are:

Vacancy	Candidate	Hiring Manager	Date of Application	Status	Actions
Software Engineer	Jennifer Clinton	(Deleted)	2022-12-07	Rejected	[Eye] [Trash] [Download]
Software Engineer	Phil Hughes	(Deleted)	2022-08-06	Shortlisted	[Eye] [Trash] [Download]

## SCN-006-TC-001

### Verify adding a new claim

This screenshot shows the 'Create Claim Request' form in the OrangeHRM application. The browser address bar indicates the URL is `opensource-demo.orangehrmlive.com/web/index.php/claim/submitClaim`. The left sidebar contains a menu with options like Search, Admin, PIM, Leave, Time, Recruitment, My Info, Performance, Dashboard, Directory, Maintenance, Claim (highlighted), and Buzz. The main content area has a top navigation bar with 'Configuration', 'Submit Claim' (active), 'My Claims', 'Employee Claims', and 'Assign Claim'. The form itself is titled 'Create Claim Request' and includes fields for 'Event\*' (set to 'Accommodation'), 'Currency\*' (set to 'Indonesian Rupiah'), and 'Remarks' (containing the text 'Can i got accomodation for traveling to Bali?'). There are 'Cancel' and 'Create' buttons at the bottom right of the form. A footer note at the bottom center reads 'OrangeHRM OS 5.6.1 © 2005 - 2024 @orangehrm, Inc. All rights reserved.'

This screenshot shows the 'Submit Claim' page in the OrangeHRM application, displaying the details of a submitted claim. The browser address bar shows the URL `opensource-demo.orangehrmlive.com/web/index.php/claim/submitClaim/id/8`. The left sidebar is identical to the previous screenshot. The main content area has a top navigation bar with 'Configuration', 'Submit Claim' (active), 'My Claims', 'Employee Claims', and 'Assign Claim'. The form is titled 'Submit Claim' and displays the following information: 'Reference Id' (202407070000008), 'Event' (Accommodation), 'Status' (Initiated), 'Currency' (Indonesian Rupiah), and 'Remarks' (Can i got accomodation for traveling to Bali?). Below the form, there is an 'Expenses' section with a '+ Add' button and a message 'No Records Found'. At the bottom right, it shows 'Total Amount (Indonesian Rupiah) : 0.00'. A table header is visible at the bottom, including 'Expense Type', 'Date', 'Note', 'Amount (Indonesian Rupiah)', and 'Actions'.

## SCN-006-TC-002

### Verify adding a expenses

OrangeHRM

opensource-demo.orangehrmlive.com/web/index.php/claim/submitClaim/id/8

Claim

Configuration Submit Claim My Claims Employee Claims Assign Claim

Search

Admin PIM Leave Time Recruitment My Info Performance Dashboard Directory Maintenance Claim Buzz

Remarks

Can I got accommodation for traveling to Bali?

Expenses + Add

No Records Found

Expense Type

Amount (Indonesian Rupiah)

Total Amount (Indonesian Rupiah) : 0.00

Attachments + Add

No Records Found

**Add Expense**

Expense Type\* Fuel Allowance

Date\* 2024-07-07

Amount\* 2000000

Note

I using Shell V-Power for my car fuel Bogor - Bali = 1210 KM

\* Required

Cancel Save

OrangeHRM

opensource-demo.orangehrmlive.com/web/index.php/claim/submitClaim/id/8

Claim

Configuration Submit Claim My Claims Employee Claims Assign Claim

Search

Admin PIM Leave Time Recruitment My Info Performance Dashboard Directory Maintenance Claim Buzz

Expenses + Add

(1) Record Found

Expense Type	Date	Note	Amount (Indonesian Rupiah)	Actions
Fuel Allowance	2024-07-07	I using Shell V-Power for my car fuel Bogor - Bali... <a href="#">Show More</a>	2000000.00	

Total Amount (Indonesian Rupiah) : 2,000,000.00

Attachments + Add

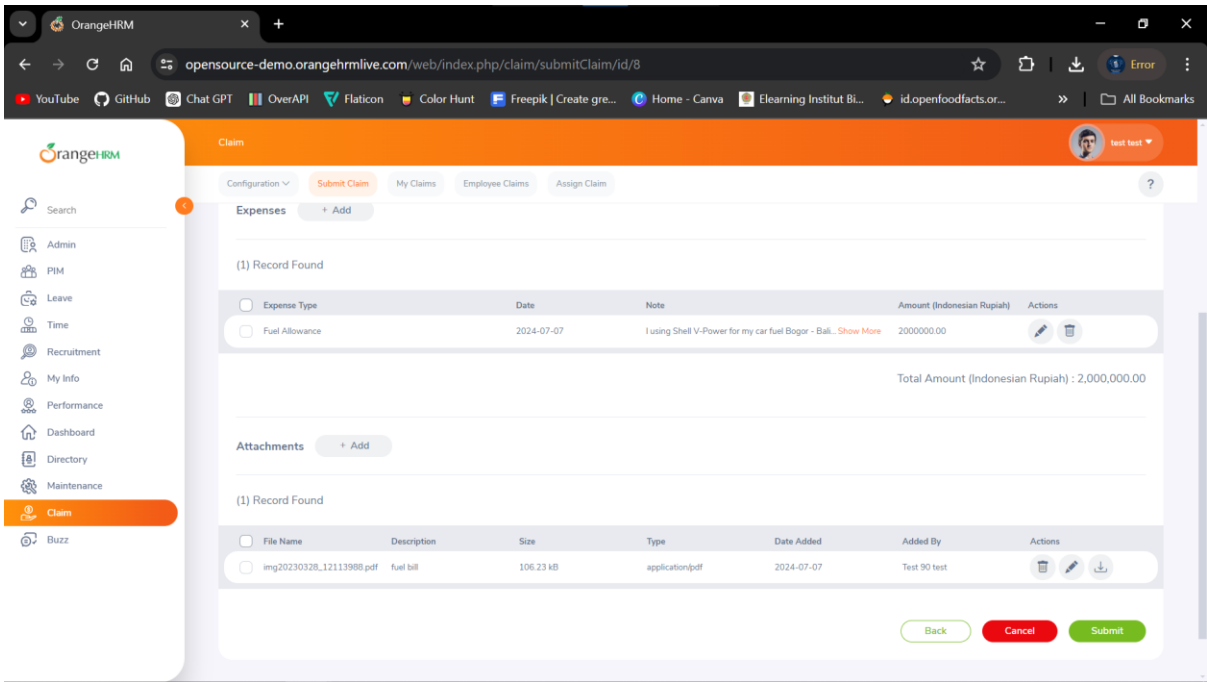
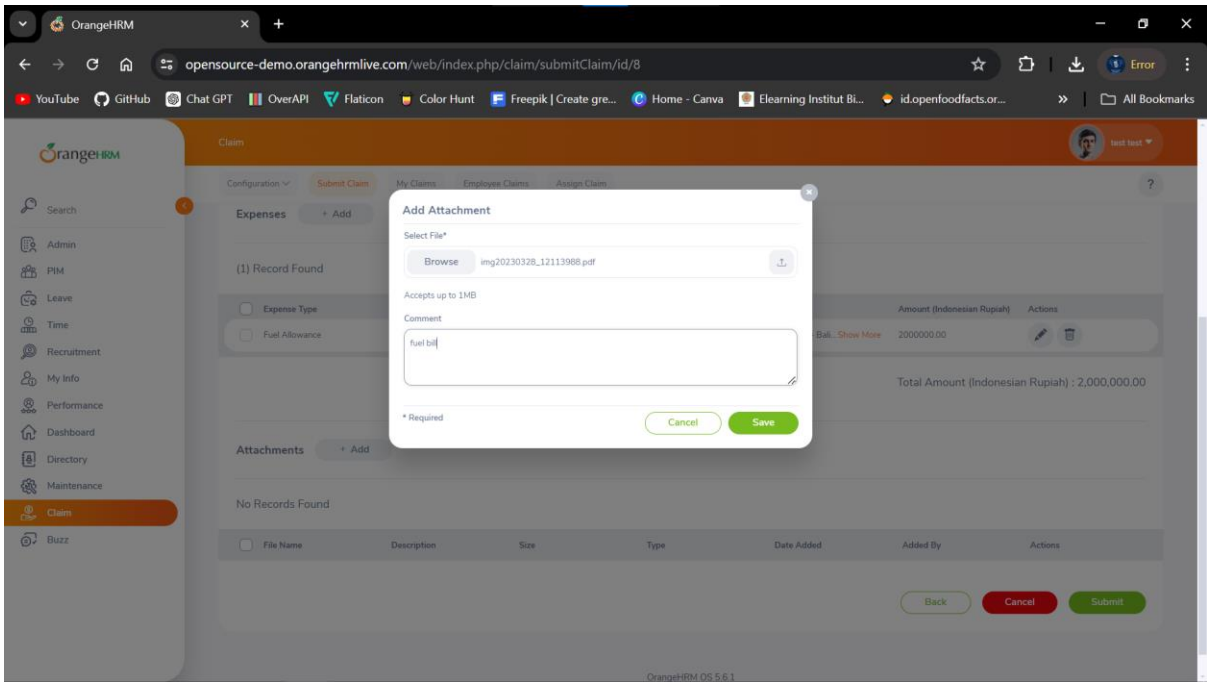
No Records Found

File Name	Description	Size	Type	Date Added	Added By	Actions
-----------	-------------	------	------	------------	----------	---------

Back Cancel Submit

OrangeHRM OS 5.6.1

SCN-006-TC-003





## SCN-007-TC-001

### Verify employee claims search functionality

The screenshot shows the OrangeHRM web interface for the 'Employee Claims' section. The user is logged in as 'Test 6 testyadav'. The search filters are set to: Employee Name (empty), Reference Id (empty), Event Name (Accommodation), Status (Select), From Date (empty), To Date (empty), and Include (Current Employees Only). The search results show 5 records found.

Reference Id	Employee Name	Event Name	Description	Currency	Submitted Date	Status	Amount	Actions
202407070000008	Test 6 testyadav	Accommodation	Can i got accommodation for traveling to Bali?	Indonesian Rupiah	2024-07-07	Submitted	2,000,000.00	<a href="#">View Details</a>
202407070000007	Test 6 testyadav	Travel Allowance	I wanna go to brazil	Indonesian Rupiah		Initiated	10,000,000.00	<a href="#">View Details</a>
202307180000003	Test 6 testyadav	Travel Allowance		Algerian Dinar	2023-18-07	Submitted	7,300.32	<a href="#">View Details</a>

The screenshot shows the OrangeHRM web interface for the 'Employee Claims' section. The user is logged in as 'manda user'. The search filters are set to: Employee Name (empty), Reference Id (empty), Event Name (Accommodation), Status (Select), From Date (empty), To Date (empty), and Include (Current Employees Only). The search results show 1 record found.

Reference Id	Employee Name	Event Name	Description	Currency	Submitted Date	Status	Amount	Actions
202307180000001	manda user	Accommodation		Afghanistan Afghani		Initiated	0.00	<a href="#">View Details</a>

## SCN-007-TC-002

### Verify viewing claim details

Claim

Configuration Submit Claim My Claims **Employee Claims** Assign Claim

From Date: yyyy-dd-mm To Date: yyyy-dd-mm Include: Current Employees Only

Reset Search

+ Assign Claim

(5) Records Found

Reference Id	Employee Name	Event Name	Description	Currency	Submitted Date	Status	Amount	Actions
202407070000008	Test 6 testyadav	Accommodation	Can i got accomodation for traveling to Bali?	Indonesian Rupiah	2024-07-07	Submitted	2,000,000.00	View Details
202407070000007	Test 6 testyadav	Travel Allowance	I wanna go to brazil	Indonesian Rupiah		Initiated	10,000,000.00	View Details
202307180000003	Test 6 testyadav	Travel Allowance		Algerian Dinar	2023-18-07	Submitted	7,300.32	View Details
202307180000002	Test 6 testyadav	Medical Reimbursement		Canadian Dollar	2023-18-07	Submitted	1,250.12	View Details
202307180000001	Test 6 testyadav	Accommodation		Afghanistan Afghani	2024-07-07	Submitted	0.00	View Details

Claim

Configuration **Submit Claim** My Claims Employee Claims Assign Claim

Submit Claim

Reference Id: 202307180000002 Event: Medical Reimbursement Status: Submitted

Currency: Canadian Dollar

Remarks:

Expenses

(1) Record Found

Expense Type	Date	Note	Amount (Canadian Dollar)
Fuel Allowance	2023-11-07		1250.12

## SCN-008-TC-001

### Verify creating a new assign claim

The screenshot shows the 'Create Claim Request' form in the OrangeHRM application. The form is titled 'Create Claim Request' and is located under the 'Claim' menu. The form fields are as follows:

- Employee Name\***: Timothy Lewis Amiano
- Event\***: Accommodation
- Currency\***: Indonesian Rupiah
- Remarks**: Trip Bali

There are 'Cancel' and 'Create' buttons at the bottom right of the form. A watermark 'abc' is visible in the center of the form.

OrangeHRM OS 5.6.1  
© 2005 - 2024 OrangeHRM, Inc. All rights reserved.

The screenshot shows the 'Employee Claims' table in the OrangeHRM application. The table is titled 'Employee Claims' and is located under the 'Employee Claims' menu. The table has the following columns: Reference Id, Employee Name, Event Name, Status, From Date, To Date, Include, and Actions. There are 3 records found.

Reference Id	Employee Name	Event Name	Status	From Date	To Date	Include	Actions
20240707000011	Timothy Amiano	Accommodation	Paid	2024-07-07		Current Employees Only	View Details
20240707000010	Timothy Amiano	Accommodation	Paid	2024-07-07		Current Employees Only	View Details
20240707000007	Timothy Amiano	Accommodation	Paid	2024-07-07		Current Employees Only	View Details