

İAQAR

Your confidence prediction!

T5 DATA SCIENCE BOOTCAMP

By:

Naif Albader

Yazeed Musallam

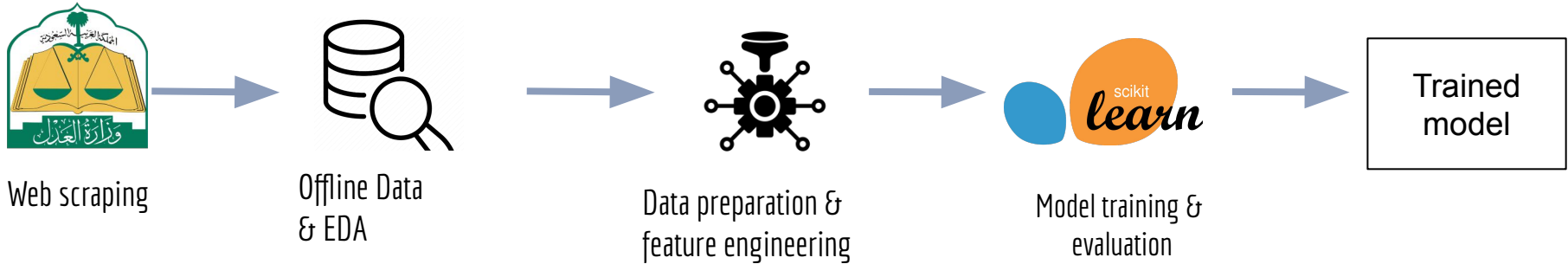


Introduction

- What is iAQAR?
- Problem Statement
- Value of iAQAR company:
 - What is the housing price in riyadh in the next 5 years?
 - Is the price increasing each year?
 - What is the price growth for each year?



iAQAR Workflow



Example of sale

المجموعات العقارية ...	تفاصيل الصفقات المخطط	تفاصيل الصفقات عدد ا...	تفاصيل الصفقات التاريخ...	تفاصيل الصفقات (رقم...)	السعر بالريال السعودي	المساحة بالمتري المربع	سعر المتري المربع
أحد	مخطط/2485	قطعة 1/257	2019-01-02	7937108	ر.س. 300,000	410.40	731
أحد	مخطط/2485	قطعة 1/259	2019-01-21	8007807	ر.س. 300,000	409.80	732

Example of a sale from ministry of justice website



Web Scrapping & EDA

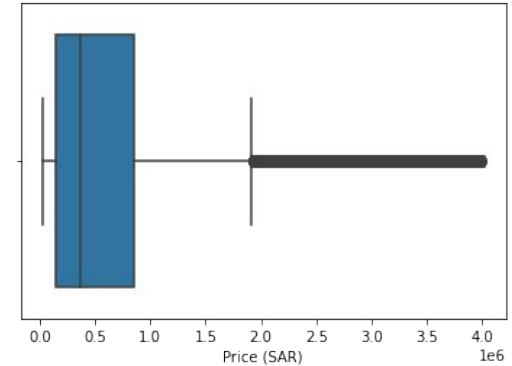
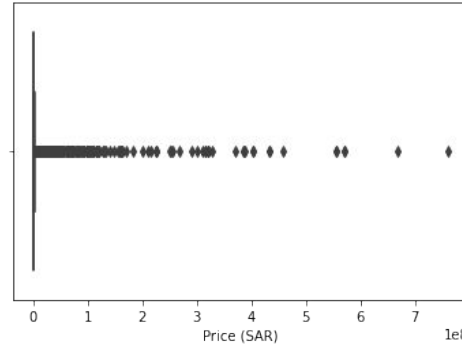


Data scrapped:

- **Years:** 2010 to 2021
- **Number of deals:** 600K
- **Number of features:** 8

EDA:


- **Outliers are handled (IQR)**
- **1883 Duplicated deals**
- **No nulls are found**



Data preparation & feature engineering

Features add:

- Change date to numeric value
- Year
- Yearly/Area
- Categorical values are changed to one label encoder



	Date	Price (SAR)	Area (m2)	Price_log (SAR)	year	Yearly_Area	N0	N1	N2	N3	N4	N5	N6	N7	N8	N9	N10	N11	N12	N13	N14	N15
3	733781	150000.00	500.00	11.92	2010	4.02	0	0	0	0	0	0	0	0	0	0	0	0	0	0	0	0
4	733774	662860.00	1441.00	13.40	2010	1.39	0	0	0	0	0	0	0	0	0	0	0	0	0	0	0	0
5	733781	130000.00	625.00	11.78	2010	3.22	0	0	0	0	0	0	0	0	0	0	0	0	0	0	0	0
6	733798	170000.00	750.00	12.04	2010	2.68	0	0	0	0	0	0	0	0	0	0	0	0	0	0	0	0
7	733796	140000.00	625.00	11.85	2010	3.22	0	0	0	0	0	0	0	0	0	0	0	0	0	0	0	0

5 rows x 189 columns

Model Training & Evaluation

Data split:

- **Training:** 2010 - 2020
- **Validation:** 2021/1 to 2021/5
- **Testing:** 2021/5 to 2021/9

Results on test set (Neural Network)

- **R2 (Training):** 0.70
- **R2 (Validation):** 0.62
- **R2 (Testing):** 0.60



Model training & Evaluation

Tested models:

Model	R^2
Linear regression (Baseline)	0.47
Polynomial regression	-0.22
Random forest	0.58
XGboost	0.54
Neural network (The best)!	0.60

Sample test

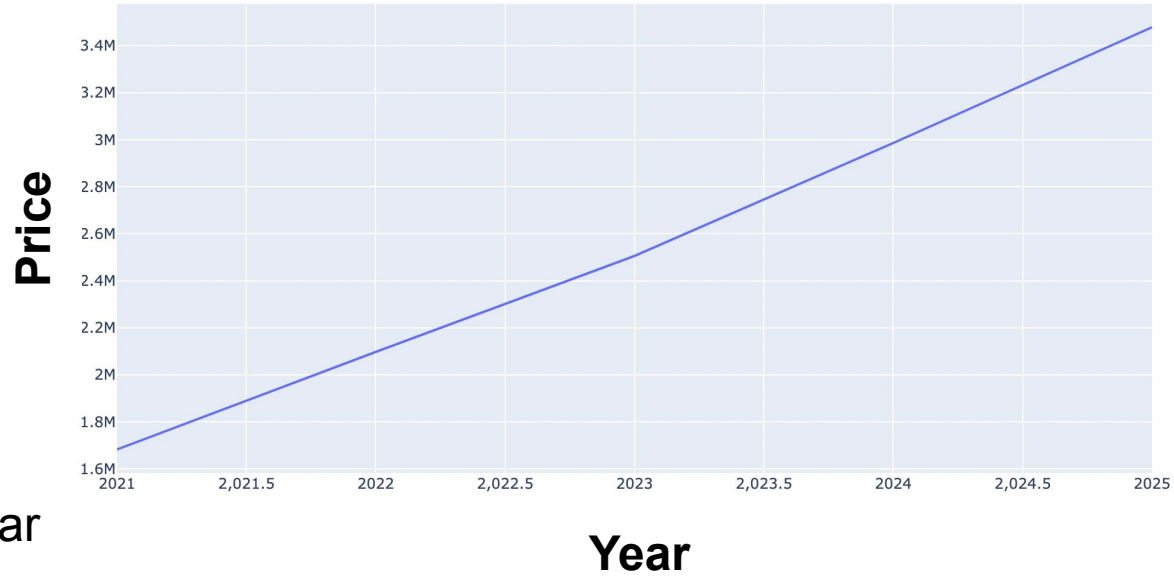
Sample Data:

- **Area:** 500
- **Date:** 2021-09-16
- **Neighbourhood:** “الياسمين”

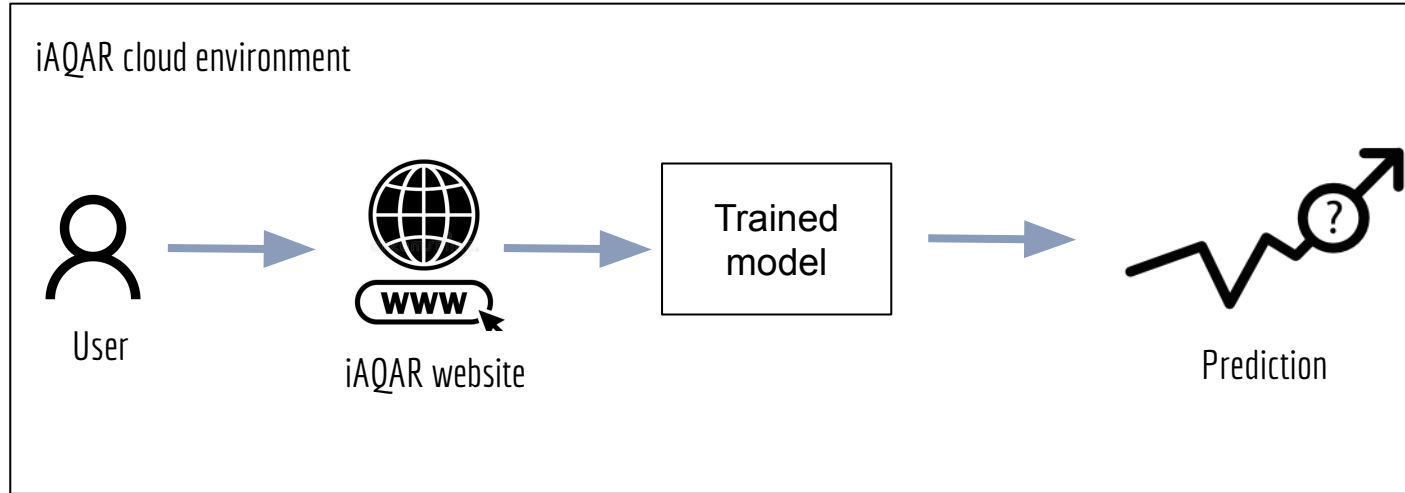
Observation:

The price increases every year

Sample of land



iAQAR



Demo



*Please try it with us

Future works

- 1- Automate iAQAR**
- 2- Enhance the performance**

*Please try it with us

Thank you !

Any Questions?