

STI Project 1 - User Manual

Authors: Bécaud Arthur & Egremy Bruno

Pages list


Page	URL
Login	http://localhost:8080/login.php
Mailbox*	http://localhost:8080/mailbox.php
Profile*	http://localhost:8080/profile.php
Administrator*	http://localhost:8080/admin.php


** Require to be logged in to access the page.*


Login

The login page is the default page. You will be redirected to this page if you try to access another page in the above list. To access this page from another context, you can click on the 'MailBox' element in the sidebar.

Sign in to your account





 Sign in

Mailbox

The Mailbox page will be the first page you see after signing in. You will see a list of email in the right side of the page where you can show, respond or delete an email. To access this page from another context, you have to click on the 'MailBox' element in the sidebar.

PATRICK

 MailBox

 Logout

WRITE A NEW MESSAGE

DATE	SUBJECT	SENDER			
2020-09-18 13:09:13	Ricard	richard	Show	Respond	Delete

The 'Show' button show the content of a given email and the 'Respond' button open a response form. The 'Delete' button delete the email without a warning, be sure of what you're doing before pressing this button.

DATE	SUBJECT	SENDER			
2020-09-18 13:09:13	Ricard	richard	Hide	Cancel	Delete

2020-09-18 13:09:13

Ricard

J ai pris du ricard pour la pétanque

richard

BODY

Write to your heart's content!

Send

If you left click on 'WRITE A NEW MESSAGE' a form appear where you can select a receiver and write your email.

PATRICK

 MailBox

 Logout

WRITE A NEW MESSAGE

RECEIVER

Who is the lucky one?

▼

OBJECT

What's the object of your email?

BODY

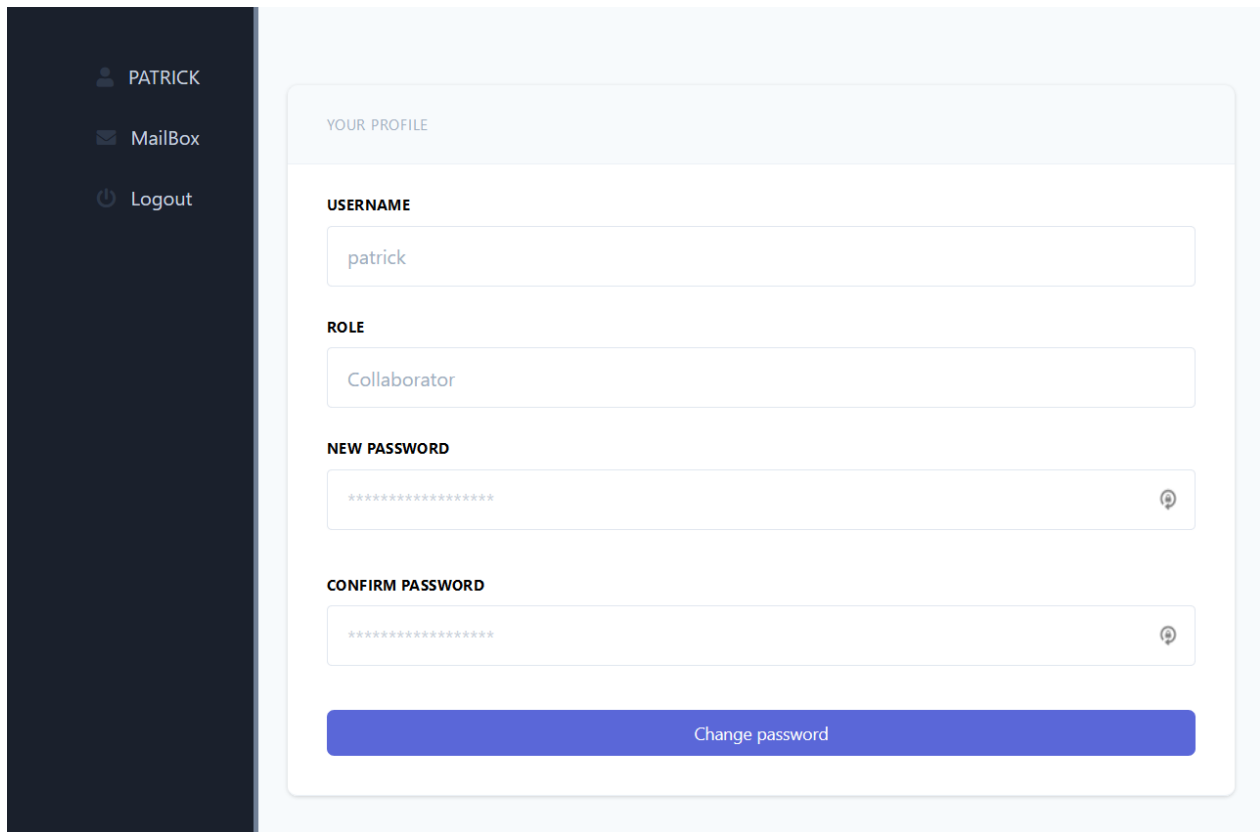
Write to your heart's content!

Send

DATE	SUBJECT	SENDER			
2020-09-18 13:09:13	Ricard	richard	Show	Respond	Delete

Profile

To access this page, you have to click on your username ('PATRICK' on the following figure) in the sidebar.



YOUR PROFILE

USERNAME

patrick

ROLE

Collaborator

NEW PASSWORD

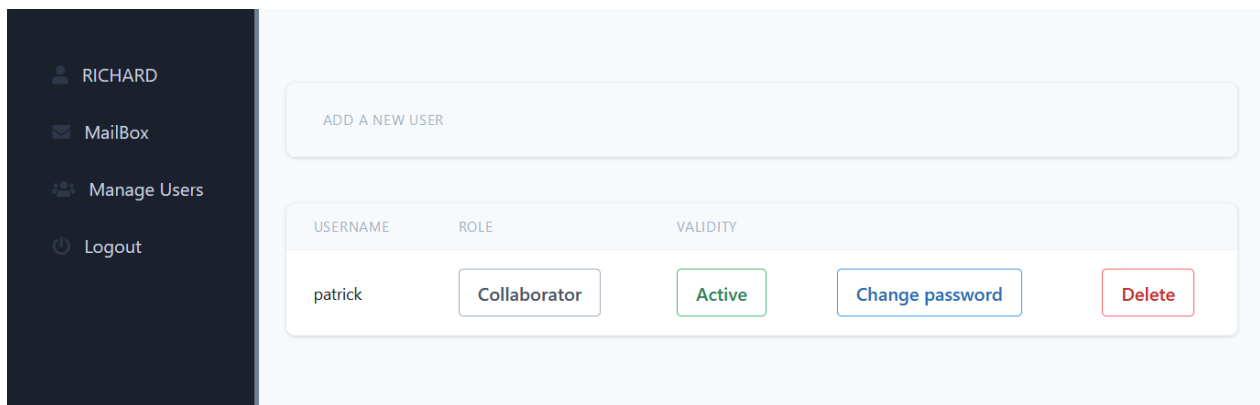
CONFIRM PASSWORD

Change password

You can change only change your password on the profile page.

Administrator


To access this page, you have to click on the 'Manage Users' element in the sidebar. You will see a list of user in the right side of the page where you can change their role, their activity status and their password as well as deleting them.





ADD A NEW USER


USERNAME	ROLE	VALIDITY		
patrick	Collaborator	Active	Change password	Delete

The role and validity can be change be clicking on the current role or validity of a user. When clicking on the 'Change password' button, a form appear where you can write a new password.

 RICHARD

 MailBox

 Manage Users

 Logout

ADD A NEW USER


USERNAME	ROLE	VALIDITY
patrick	Collaborator	Active


PASSWORD


CONFIRM PASSWORD


Change password

If you left click on 'ADD A NEW USER' a form appear where you can create a new user with a username, a password, a validity and a role.

 RICHARD

 MailBox

 Manage Users

 Logout

ADD A NEW USER

USERNAME

A sweet name for our newcomer?

PASSWORD

CONFIRM PASSWORD

VALIDITY

Active

ROLE

Collaborator

Add