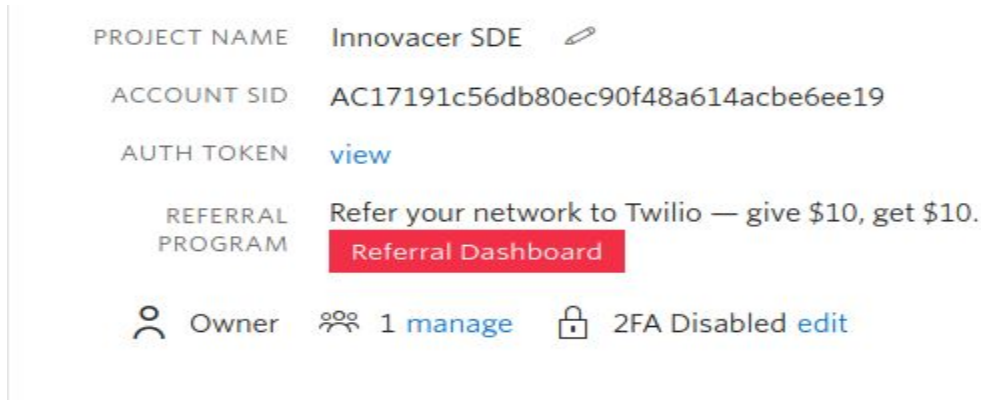
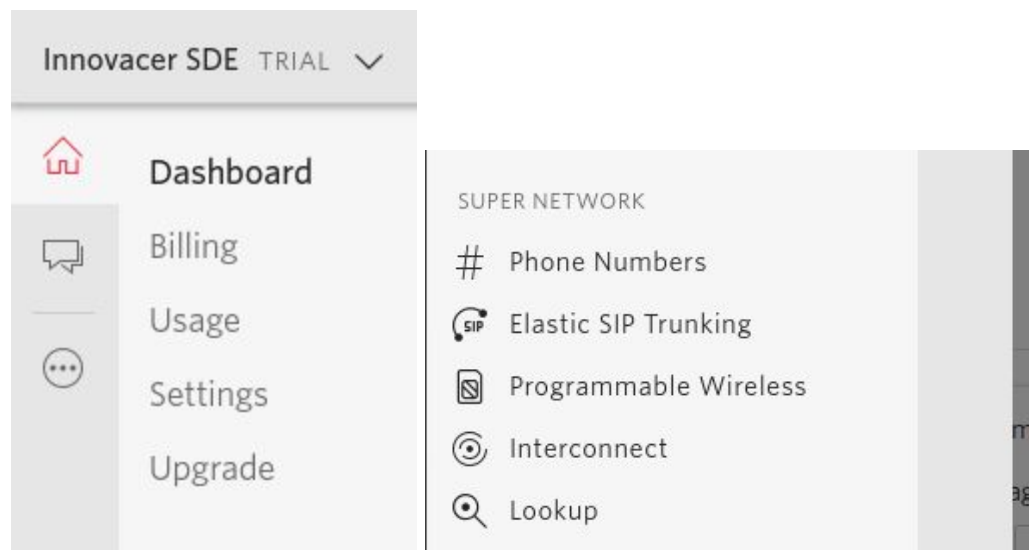


1. Setting up a Twilio account

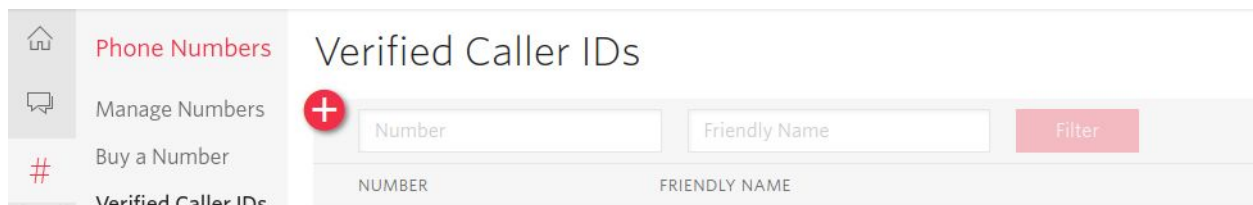
1. Visit the page: <https://www.twilio.com/try-twilio>
2. Fill in the form and start the free trial.
3. On the dashboard, manager will find a) Account Sid, b) Auth Token



4. Click on Phone Numbers in the side try (click on the three dots on left) on the dashboard.



5. Under Verified Caller Id, add the Host contact number to register it.



2. Make changes in the checkin.py script

```
class siteManager:
    def siteManagerInfo(self):
        address = ""
        account_sid = ""
        auth_token = ""
        twilioContact = ""
        emailLoginId = ""
        emailLoginPassword = ""
        return address,account_sid,auth_token,twilioContact,emailLoginId,
```

Navigate to class siteManager and to the method siteManagerInfo(), update the variables in the file. While registering on Twilio, manager will get a Twilio Contact number. Email ID and password required here is of the Gmail account used to send mails to guest and host.