



BANK LOAN REPORT (SUMMARY)

Total Loan Applications

38.6K

MTD

4.3K

MOM

6.9%

Total Funded Amount

\$435.8M

MTD

\$54.0M

MOM

13.0%

Total Amount Received

\$473.1M

MTD

\$58.1M

MOM

15.8%

Average Interest Rate

12.05%

MTD

12.4%

MOM

3.5%

Average DTI

13.33%

MTD

13.7%

MOM

2.7%

SUMMARY

OVERVIEW

DETAILS

STATE



All



PURPOSE



All



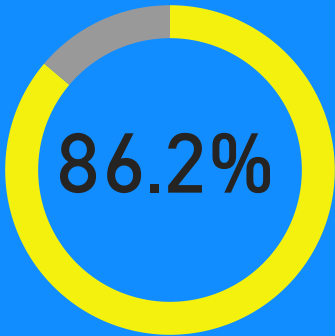
GRADE



All



GOOD LOAN ISSUED



Good loan application

33.2K

Good Loan Funded Amount

\$370.2M

Good Loan Amount Received

\$435.8M

BAD LOAN ISSUED



Bad loan application

5.3K

Bad Loan Funded Amount

\$65.5M

Bad Loan Amount Received

\$37.3M

LOAN STATUS

Loan Status	Total loan application	Total Funded Amount	Total Amount Received	MTD loan amount	MTD Total Amount Received	Average Int Rate	Average dti
Charged Off	5333	\$65,532,225	\$37,284,763	\$8,732,775	\$5,324,211	13.88%	14.00%
Current	1098	\$18,866,500	\$24,199,914	\$3,946,625	\$4,934,318	15.10%	14.72%
Fully Paid	32145	\$351,358,350	\$411,586,256	\$41,302,025	\$47,815,851	11.64%	13.17%
Total	38576	\$435,757,075	\$473,070,933	\$53,981,425	\$58,074,380	12.05%	13.33%



BANK LOAN REPORT (OVERVIEW)

SUMMARY

OVERVIEW

DETAILS

Good vs Bad Loan

All

SELECT MEASURES

Total funded amount

STATE

All

PURPOSE

All

GRADE

All

Total Loan Applications

38.6K

MTD

4.3K

MOM

6.9%

Total Funded Amount

\$435.8M

MTD

\$54.0M

MOM

13.0%

Total Amount Recieved

\$473.1M

MTD

\$58.1M

MOM

15.8%

Average Interest Rate

12.05%

MTD

12.4%

MOM

3.5%

Average DTI

13.33%

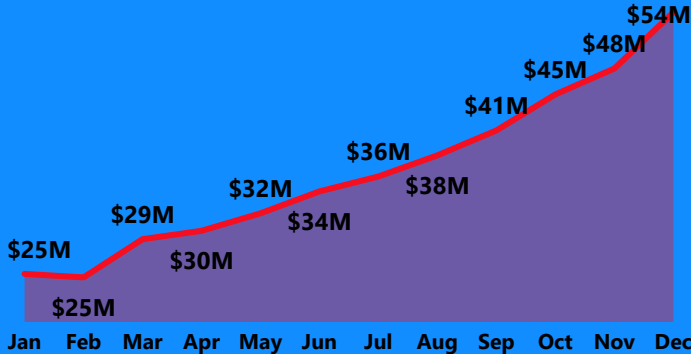
MTD

13.7%

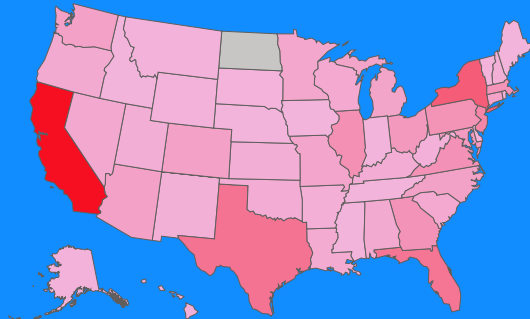
MOM

2.7%

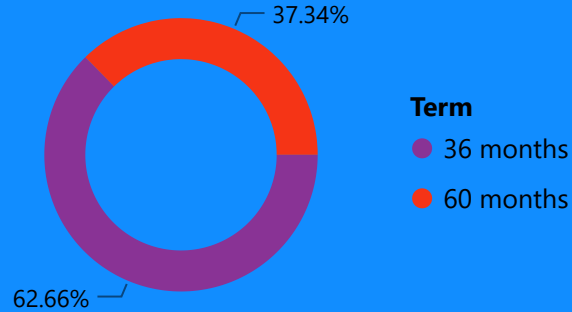
Total funded amount by Month



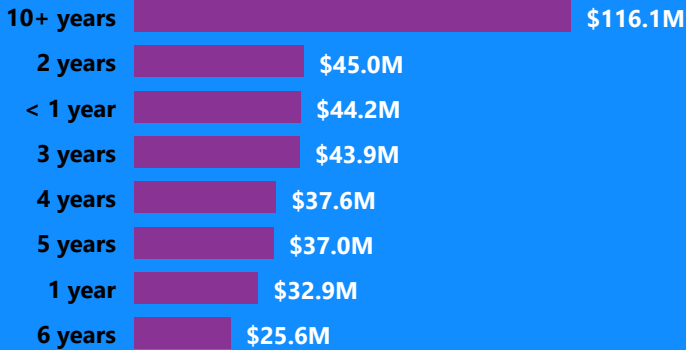
Total funded amount by State



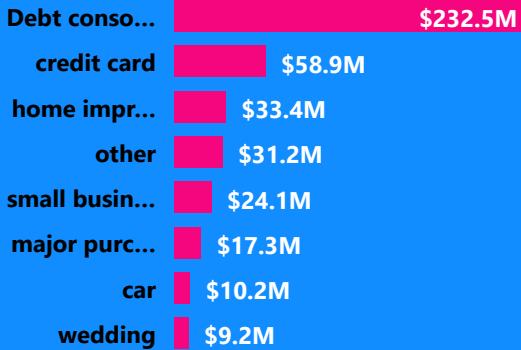
Total funded amount by Term




Total funded amount by Employee Length



Total funded amount by purpose



Total funded amount by Home ownership





BANK LOAN REPORT (DETAILS)

Total Loan Applications		Total Funded Amount		Total Amount Received		Average Interest Rate		Average DTI	
38.6K		\$435.8M		\$473.1M		12.05%		13.33%	
MTD	MOM	MTD	MOM	MTD	MOM	MTD	MOM	MTD	MOM
4.3K	6.9%	\$54.0M	13.0%	\$58.1M	15.8%	12.4%	3.5%	13.7%	2.7%

ID	Purpose	Home ownership	Grade	Sub grade	Issue date	Funded amount	Int rate	Installment	Amount received
432820	other	RENT	C	C3	09 August 2021	\$1,000	13.57%	33.97	\$34
763325	moving	RENT	D	D5	11 May 2021	\$1,000	17.49%	35.90	\$36
457883	other	RENT	B	B5	09 November 2021	\$2,000	12.53%	66.94	\$67
529214	other	RENT	B	B3	10 June 2021	\$1,600	11.12%	34.89	\$70
690459	small business	OWN	C	C5	11 March 2021	\$3,000	14.17%	70.07	\$70
543732	moving	RENT	D	D3	10 July 2021	\$1,000	15.58%	34.96	\$79
366248	Debt consolidation	RENT	D	D2	08 December 2021	\$2,450	14.42%	84.24	\$84
660835	wedding	RENT	C	C4	11 February 2021	\$4,000	13.80%	92.66	\$92
847552	other	RENT	E	E4	11 August 2021	\$1,200	19.29%	44.17	\$97
489032	Debt consolidation	MORTGAGE	B	B2	10 March 2021	\$20,000	10.25%	647.70	\$99
448326	educational	RENT	C	C1	09 October 2021	\$1,325	12.87%	44.57	\$103
867876	other	RENT	C	C1	11 September 2021	\$2,500	12.99%	56.87	\$113
606429	home improvement	MORTGAGE	C	C3	10 October 2021	\$1,200	12.98%	40.43	\$121
504214	moving	RENT	B	B1	10 April 2021	\$1,600	9.88%	51.54	\$122
754872	Debt consolidation	OWN	C	C5	11 May 2021	\$1,600	15.23%	55.65	\$126
798434	other	RENT	E	E3	11 July 2021	\$5,000	18.79%	129.13	\$128
820425	Debt consolidation	MORTGAGE	D	D4	11 July 2021	\$1,625	16.89%	57.85	\$131
Total						\$435,757,075	464795.72%	12,609,065.74	\$473,070,933

SUMMARY

OVERVIEW

DETAILS

Good vs Bad Loan

All

STATE

All

PURPOSE

All

GRADE

All