

Superstore Sales Analysis

Year

All

State

All

38K

Sales Quantity

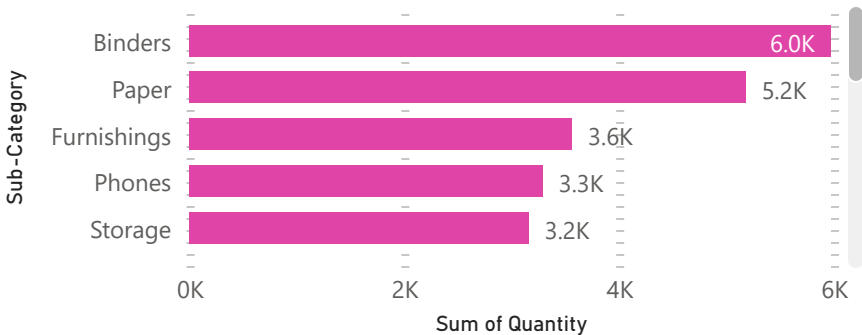
2.30M

Revenue

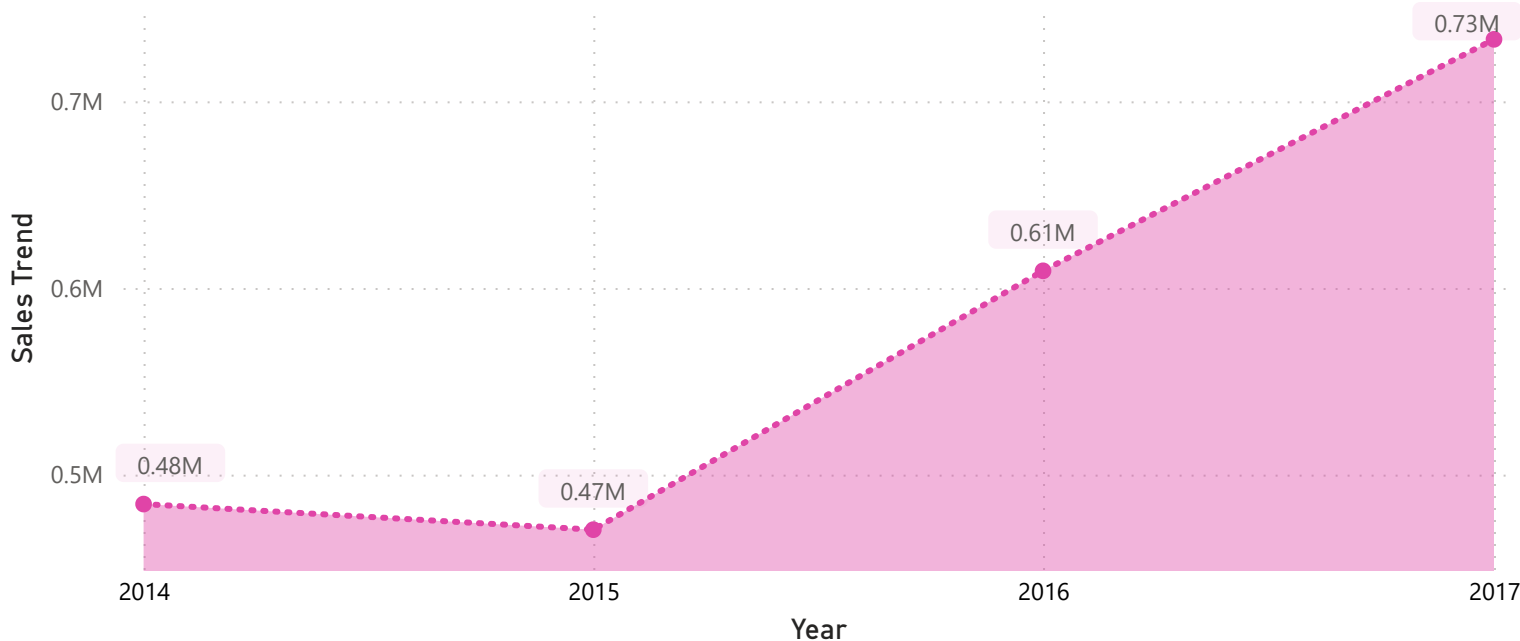
286.40K

Total Sales Profit

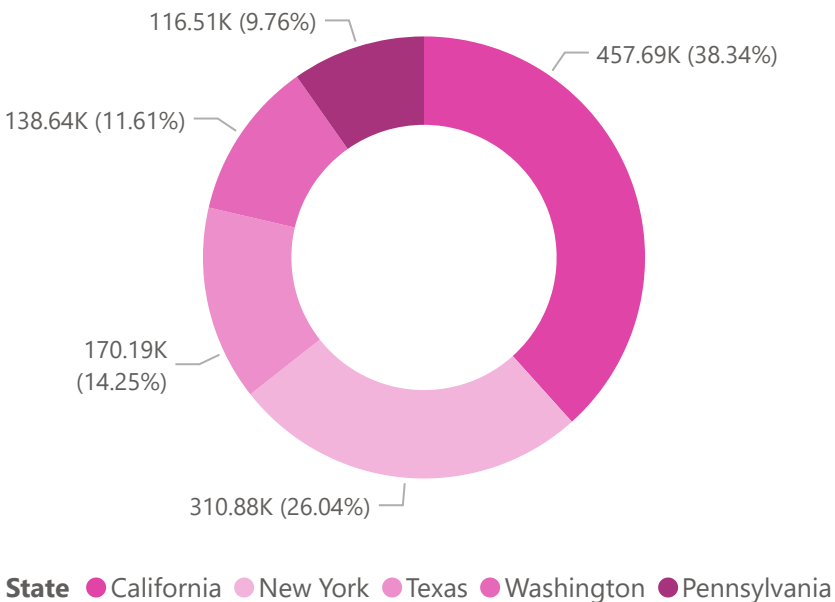
Total orders by Sub category

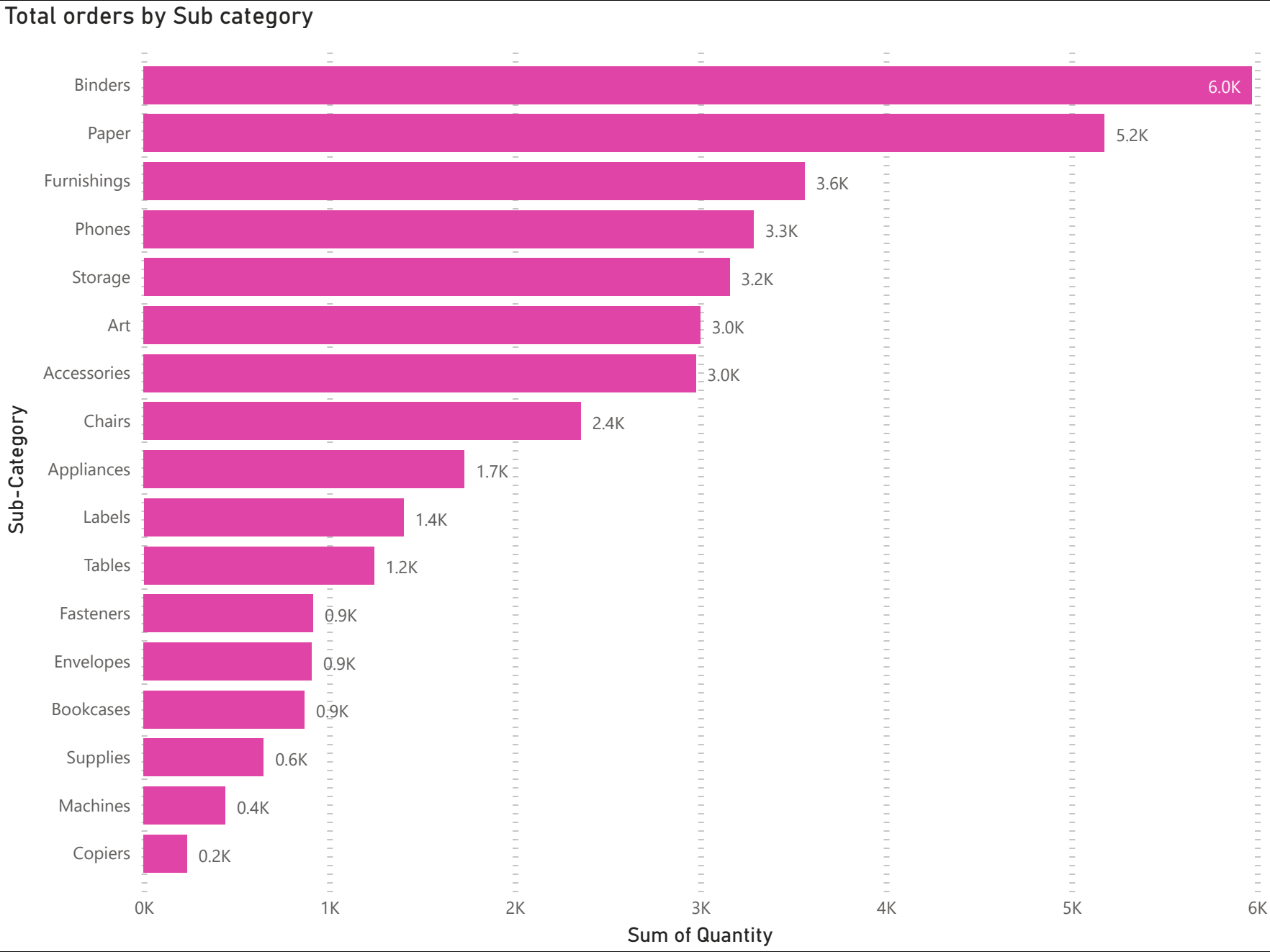


Sales Trend by Year



Sales by State





38K

Sales Quantity

2.30M

Revenue

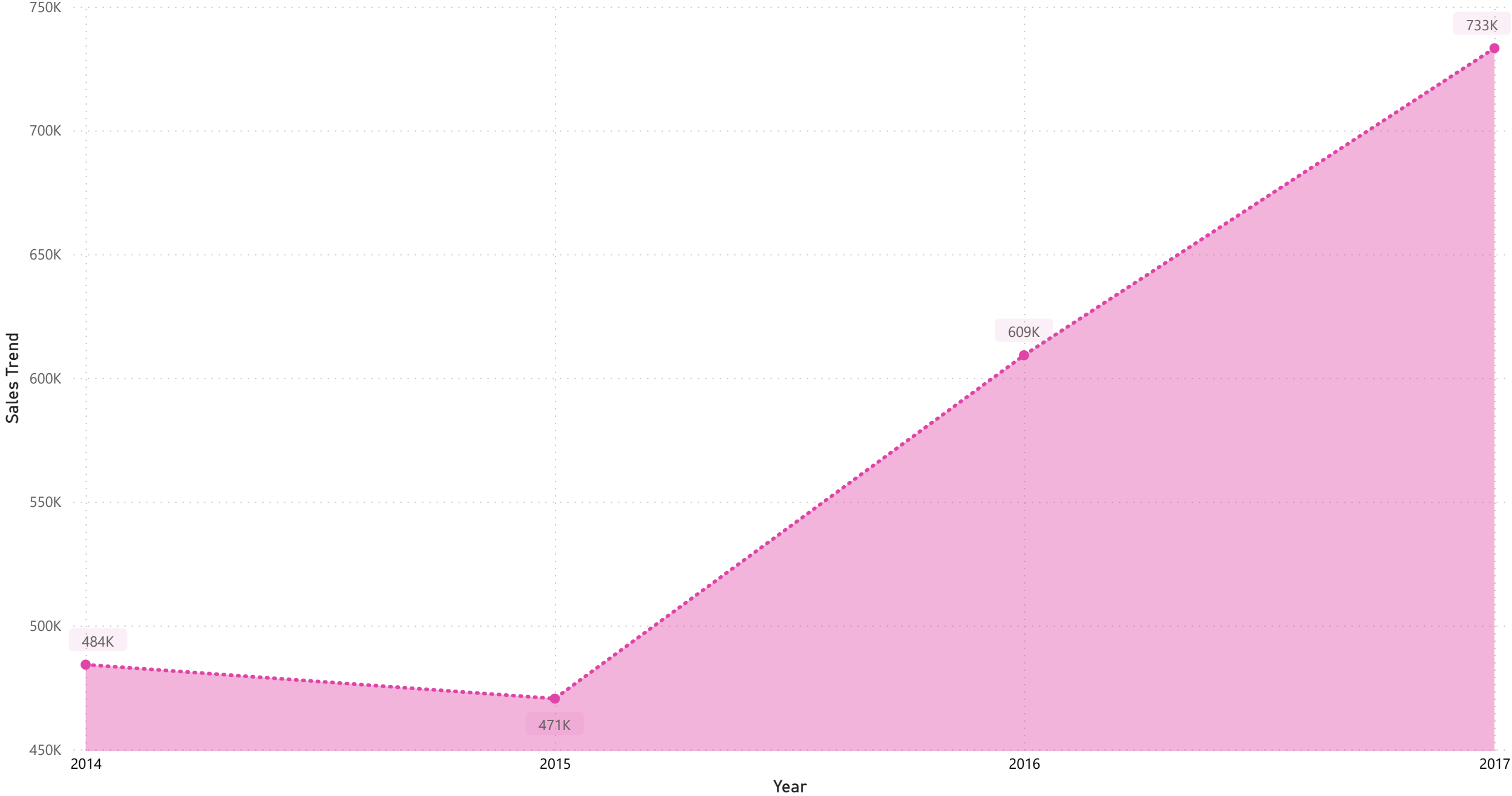
286.40K

Total Sales Profit

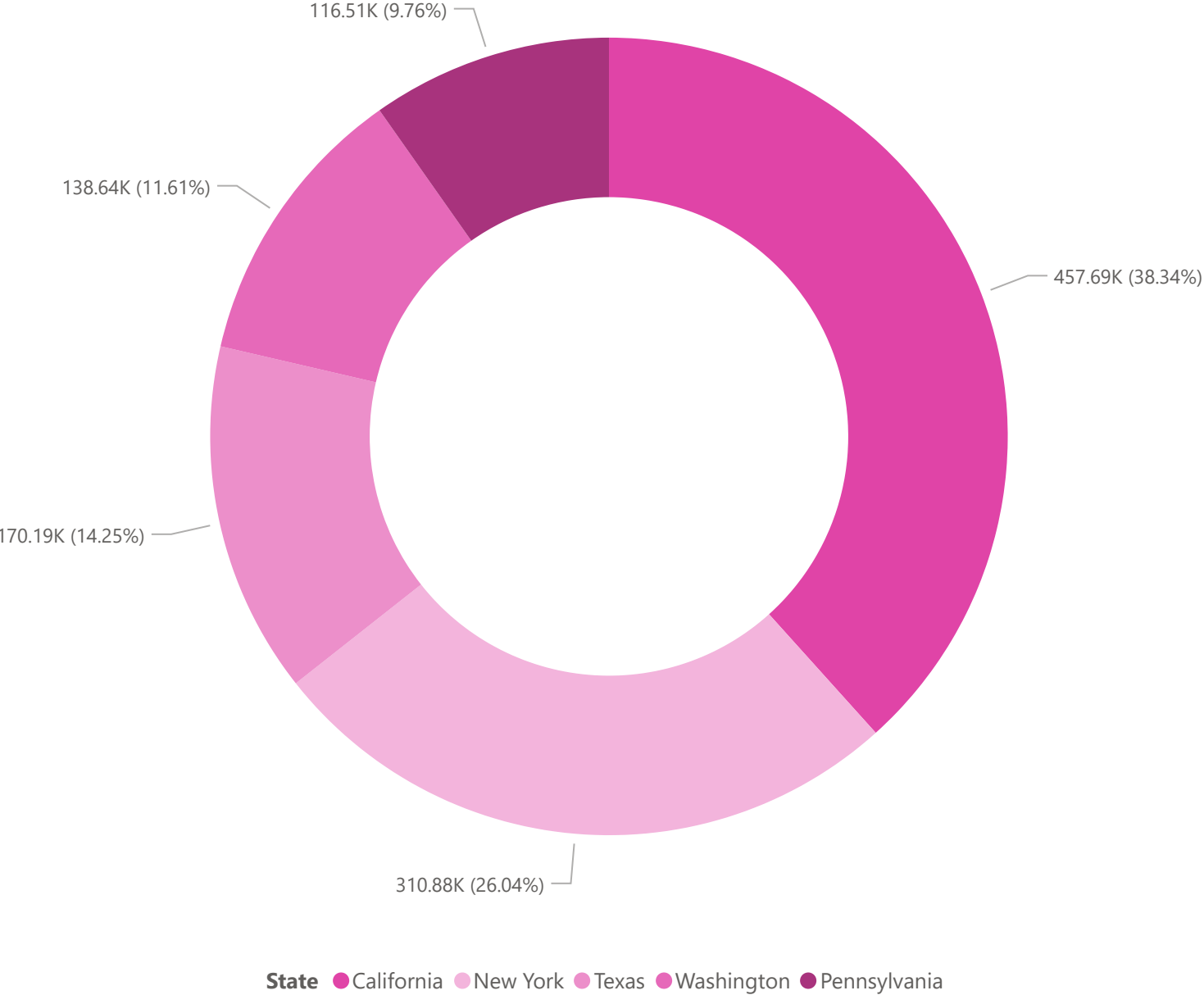
1.56K

Total discounted amount

Sales Trend by Year



Sales by State



Customer Analysis

Customer Name	Segment	City	Region	Category	Quantity	Revenue	Profit
+ Aaron Bergman	Consumer	Arlington	Central	Furniture	13	886.16	0.05%
+ Aaron Hawkins	Corporate	Gulfport	East	Furniture	54	1,744.70	0.13%
+ Aaron Smayling	Corporate	Arlington	Central	Furniture	48	3,050.69	-0.09%
+ Adam Bellavance	Home Office	Concord	Central	Furniture	56	7,755.62	0.72%
+ Adam Hart	Corporate	Arlington	Central	Furniture	75	3,250.34	0.10%
+ Adam Shillingsburg	Consumer	Charlottesville	Central	Furniture	81	3,255.31	0.02%
+ Adrian Barton	Consumer	Bloomington	Central	Furniture	73	14,473.57	1.90%
+ Adrian Hane	Home Office	Aurora	Central	Furniture	65	1,735.51	0.00%
+ Adrian Shami	Home Office	Auburn	East	Furniture	9	58.82	0.01%
+ Aimee Bixby	Consumer	Carrollton	Central	Furniture	37	966.71	0.11%
+ Alan Barnes	Consumer	Bellevue	Central	Furniture	48	1,113.84	0.08%
+ Alan Dominguez	Home Office	Fairfield	Central	Furniture	40	6,106.88	0.65%
+ Alan Haines	Corporate	Bethlehem	Central	Furniture	28	1,587.45	-0.13%
+ Alan Hwang	Consumer	Anaheim	Central	Office Supplies	53	4,805.34	0.46%
+ Alan Schoenberger	Corporate	Longmont	East	Furniture	41	4,260.78	0.25%
+ Alan Shonely	Consumer	Cleveland	East	Furniture	39	584.61	0.01%
+ Alejandro Ballentine	Home Office	Carlsbad	Central	Furniture	39	914.53	0.09%
+ Alejandro Grove	Consumer	Lawrence	Central	Furniture	58	2,582.90	0.26%
+ Alejandro Savely	Corporate	Dallas	Central	Furniture	39	3,214.24	0.12%
+ Aleksandra Gannaway	Corporate	Franklin	East	Furniture	16	367.55	0.02%
+ Alex Avila	Consumer	Minneapolis	Central	Furniture	30	5,563.56	-0.13%
+ Alex Grayson	Consumer	Charlotte	Central	Furniture	47	660.97	0.00%
+ Alex Russell	Corporate	Austin	Central	Furniture	18	1,055.69	-0.08%
+ Alice McCarthy	Corporate	Cleveland	Central	Furniture	48	814.01	0.07%
+ Allen Arnold	Consumer	Atlanta	Central	Furniture	41	1,056.39	0.10%
+ Allen Goldenen	Consumer	Arlington	East	Furniture	33	200.95	0.02%
+ Allen Rosenblatt	Corporate	Franklin	Central	Furniture	29	2,236.13	-0.03%
Total	Consumer	Aberdeen	Central	Furniture	37873	2,297,200.86	100.00%

Year

All

Month

All

Day

All

38K

Sum of Quantity

2.30M

Sum of Sales

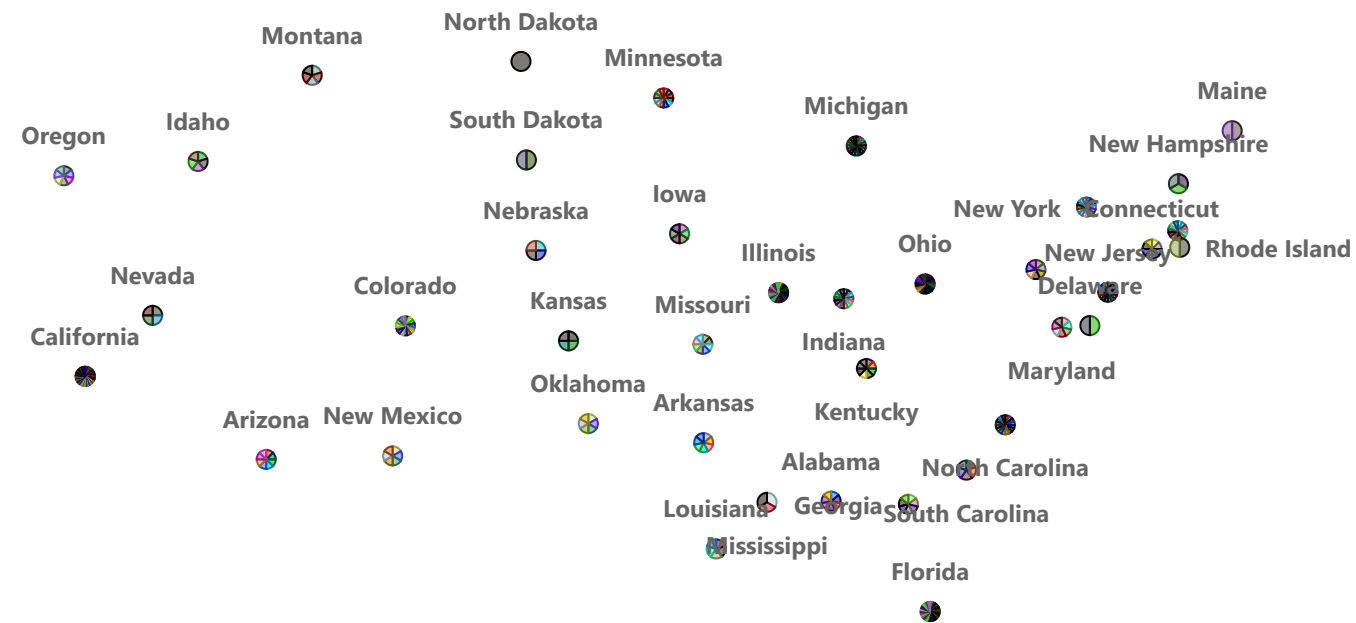
Customer Name	Segment	City	Region	Category	Quantity	Revenue	Profit
⊕ Aaron Bergman	Consumer	Arlington	Central	Furniture	13	886.16	0.05%
⊕ Aaron Hawkins	Corporate	Gulfport	East	Furniture	54	1,744.70	0.13%
⊕ Aaron Smayling	Corporate	Arlington	Central	Furniture	48	3,050.69	-0.09%
⊕ Adam Bellavance	Home Office	Concord	Central	Furniture	56	7,755.62	0.72%
⊕ Adam Hart	Corporate	Arlington	Central	Furniture	75	3,250.34	0.10%
⊕ Adam Shillingsburg	Consumer	Charlottesville	Central	Furniture	81	3,255.31	0.02%
⊕ Adrian Barton	Consumer	Bloomington	Central	Furniture	73	14,473.57	1.90%
⊕ Adrian Hane	Home Office	Aurora	Central	Furniture	65	1,735.51	0.00%
⊕ Adrian Shami	Home Office	Auburn	East	Furniture	9	58.82	0.01%
⊕ Aimee Bixby	Consumer	Carrollton	Central	Furniture	37	966.71	0.11%
⊕ Alan Barnes	Consumer	Bellevue	Central	Furniture	48	1,113.84	0.08%
⊕ Alan Dominguez	Home Office	Fairfield	Central	Furniture	40	6,106.88	0.65%
⊕ Alan Haines	Corporate	Bethlehem	Central	Furniture	28	1,587.45	-0.13%
⊕ Alan Hwang	Consumer	Anaheim	Central	Office Supplies	53	4,805.34	0.46%
⊕ Alan Schoenberger	Corporate	Longmont	East	Furniture	41	4,260.78	0.25%
⊕ Alan Shonely	Consumer	Cleveland	East	Furniture	39	584.61	0.01%
⊕ Alejandro Ballentine	Home Office	Carlsbad	Central	Furniture	39	914.53	0.09%
⊕ Alejandro Grove	Consumer	Lawrence	Central	Furniture	58	2,582.90	0.26%
⊕ Alejandro Savely	Corporate	Dallas	Central	Furniture	39	3,214.24	0.12%
⊕ Aleksandra Gannaway	Corporate	Franklin	East	Furniture	16	367.55	0.02%
⊕ Alex Avila	Consumer	Minneapolis	Central	Furniture	30	5,563.56	-0.13%
⊕ Alex Grayson	Consumer	Charlotte	Central	Furniture	47	660.97	0.00%
⊕ Alex Russell	Corporate	Austin	Central	Furniture	18	1,055.69	-0.08%
⊕ Alice McCarthy	Corporate	Cleveland	Central	Furniture	48	814.01	0.07%
⊕ Allen Arnold	Consumer	Atlanta	Central	Furniture	41	1,056.39	0.10%
⊕ Allen Goldenen	Consumer	Arlington	East	Furniture	33	200.95	0.02%
⊕ Allen Rosenblatt	Corporate	Franklin	Central	Furniture	29	2,236.13	-0.03%
Total	Consumer	Aberdeen	Central	Furniture	37873	2,297,200.86	100.00%

State wise analysis

State	Year	2.30M	38K
All	All		
City	Month	Revenue	Quantity
All	All		

Sales by City and State

City ● Aberdeen ● Abilene ● Akron ● Albuquerque... ● Alexandria ● Allen ● Allentown ● Altoona ● Amarillo ● Anaheim ● Andover ● Ann Arbor ● Antioch ● Apopka ● Apple V... ● Appleton ▶



Sales by City and State

City ● Aberdeen ● Abilene ● Akron ● Albuquerque ● Alexandria ● Allen ● Allentown ● Altoona ● Amarillo ● Anaheim ● Andover ● Ann Arbor ● Antioch ● Apopka ● Apple Va... ● Appleton ▶

