

SALES DASHBOARD



REVENUE
\$1,79,09,232



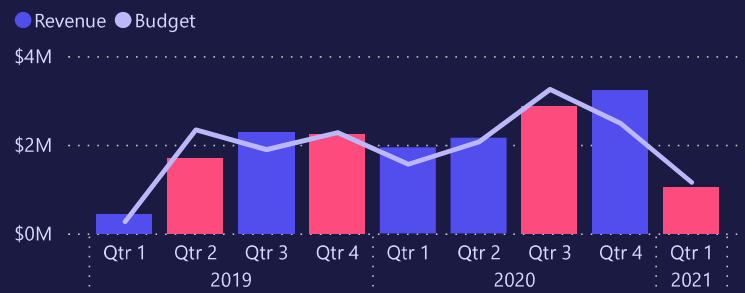
ORDERS
52,560



ATP
\$340.74

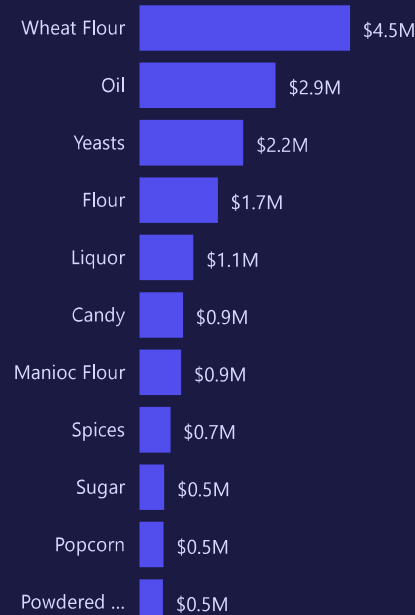


Revenue and Budget by Year and Quarter

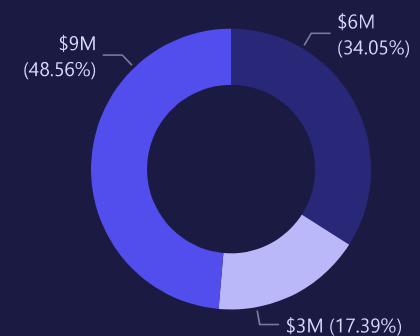


Supervisor	Revenue	Orders	ATP
<div> <div></div> <div>Diego Araujo</div> </div>	\$63,15,114	15,471	\$408.19
Carla Ferreira	\$47,07,403	9,570	\$491.89
Leonardo Cardoso	\$16,07,712	5,901	\$272.45
<div> <div></div> <div>Diogo Carvalho</div> </div>	\$60,98,516	18,267	\$333.85
Estevan Souza	\$3,49,897	1,455	\$240.48
Gustavo Gomes	\$24,47,136	6,790	\$360.40
Julio Lima	\$33,01,482	10,022	\$329.42
Total	\$1,79,09,232	52,560	\$340.74

Revenue by ProductGroup

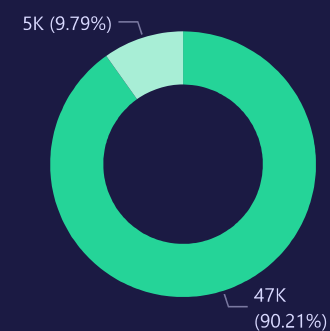


Revenue by Channel



Channel ● Distributor ● Online ● Retail

Orders by ProductCategory



Produc... ● Food ● Drink

SALES DASHBOARD



REVENUE
\$1,79,09,232



ORDERS
52,560

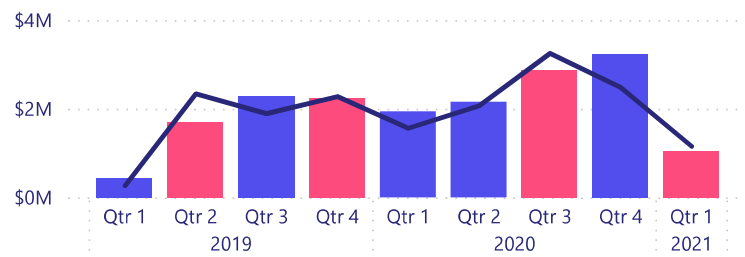


ATP
\$340.74

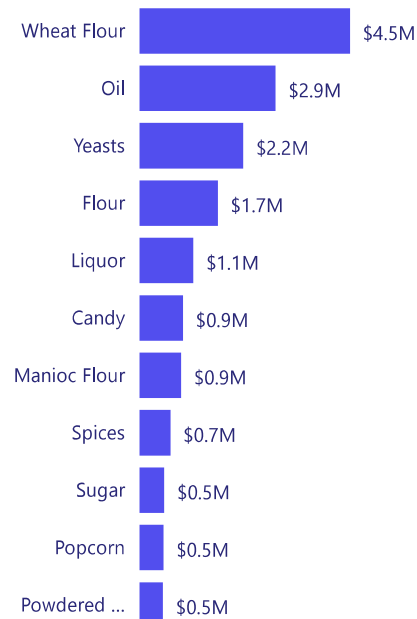


Revenue and Budget by Year and Quarter

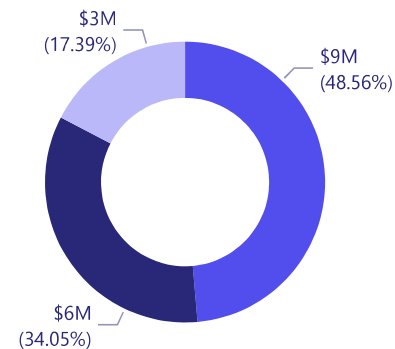
● Revenue ● Budget



Revenue by ProductGroup

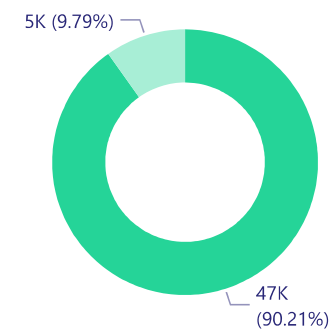


Sales Amount by Channel



Channel ● Retail ● Distributor ● Online

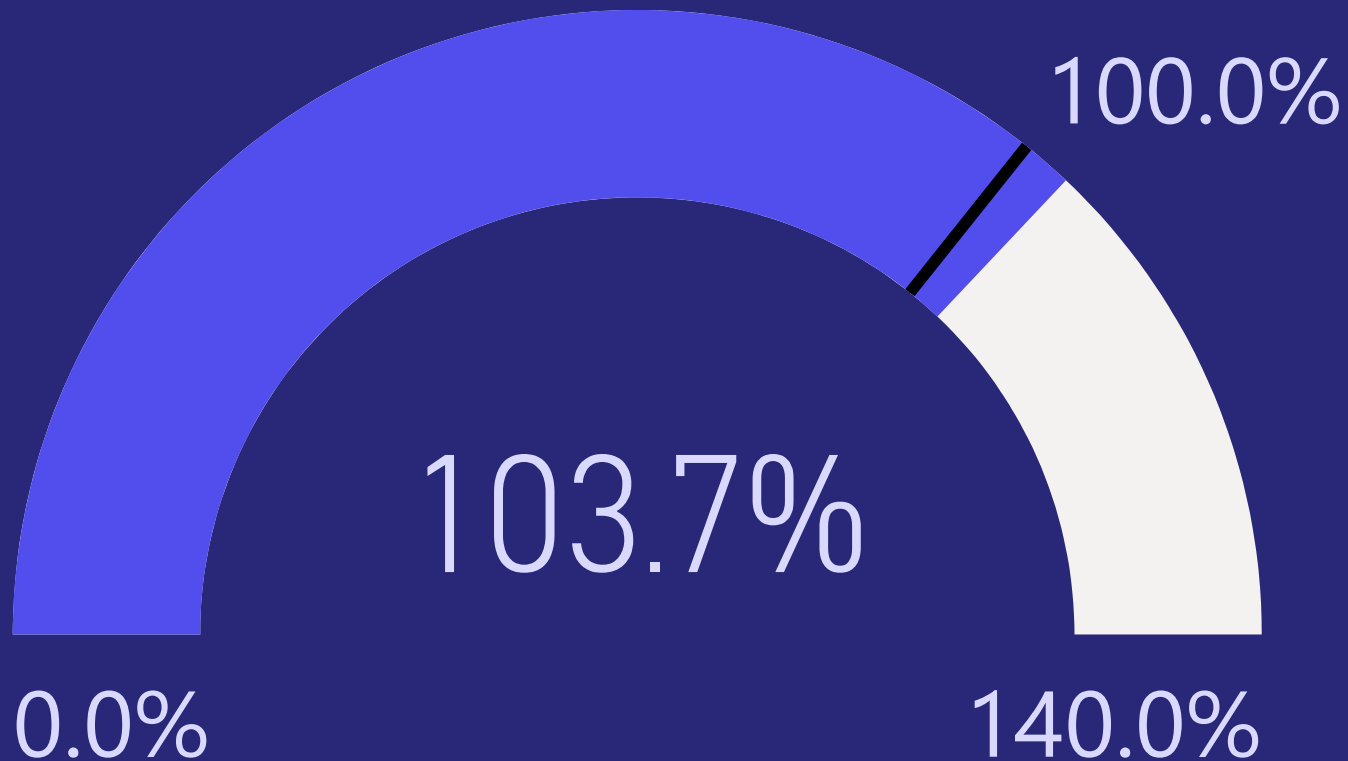
Orders by ProductCategory



Produc... ● Food ● Drink

Supervisor	Revenue	Orders	ATP
☐ Diego Araujo	\$63,15,114	15,471	\$408.19
Carla Ferreira	\$47,07,403	9,570	\$491.89
Leonardo Cardoso	\$16,07,712	5,901	\$272.45
☐ Diogo Carvalho	\$60,98,516	18,267	\$333.85
Estevan Souza	\$3,49,897	1,455	\$240.48
Gustavo Gomes	\$24,47,136	6,790	\$360.40
Julio Lima	\$33,01,482	10,022	\$329.42
Total	\$1,79,09,232	52,560	\$340.74

Revenue vs Budget



\$1,79,09,232

Revenue

\$1,72,67,309

Budget