



Employee Attrition Dashboard

4300

Total Employees

695

Attrition

3605

Active employees

16.16%

Attrition Rate

36.93

Average_Age

Human Resources

Research & Development

Sales

Female

Male

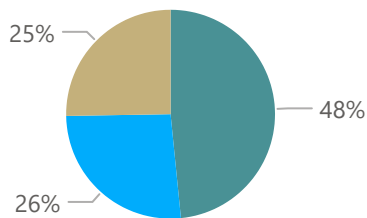
Overall Job Satisfaction Score

68%

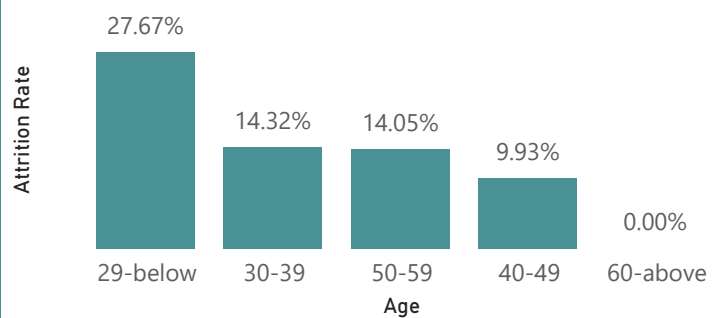


Attrition Rate by Department

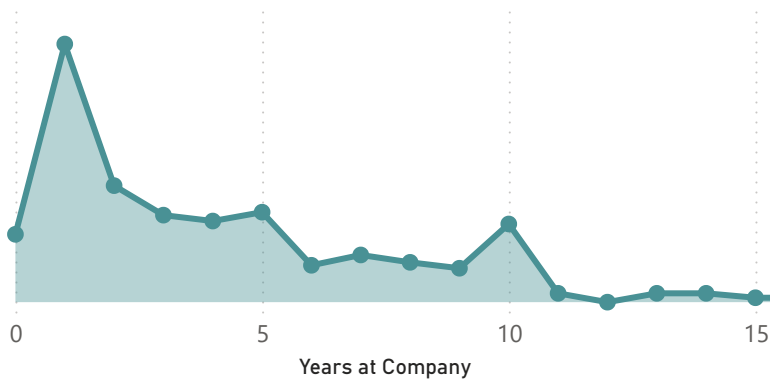
● Human Resources ● Research & Development ● Sales



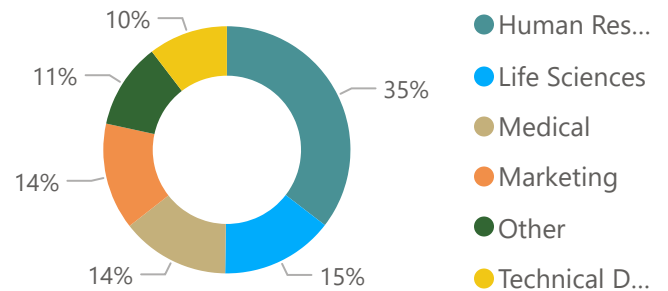
Attrition Rate by Age



Attrition trend by Years at Company



Attrition Rate by Education



Employee Metrics

JobRole	Total Employee	Attrition Rate	job satisfaction score	enviornmentsatisfaction	PercentSalaryHike
Human Resources	154	13.64%	75%	70.1%	14.47
Research Director	235	22.98%	71%	69.4%	15.11
Sales Representative	241	14.94%	66%	67.1%	16.19
Manager	299	13.04%	68%	68.5%	15.18
Healthcare Representative	377	14.59%	68%	71.0%	15.42
Manufacturing Director	422	11.37%	69%	67.6%	15.04
Total	4300	16.16%	68%	68.1%	15.21