

Credit Card Transaction Report

Silver

Blue

Gold

Platinum

Week_Start_Date

All

Revenue

55M

Transaction
Amount

45M

Interest Earned

7.84M

Transaction
Count

10K

Q4

Q2

Q3

Q1

Medium

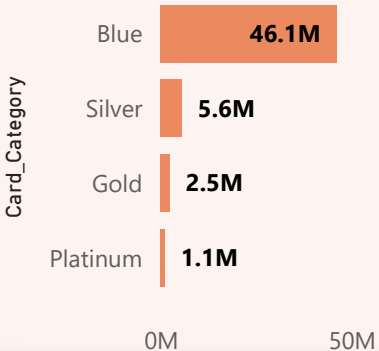
Low

High

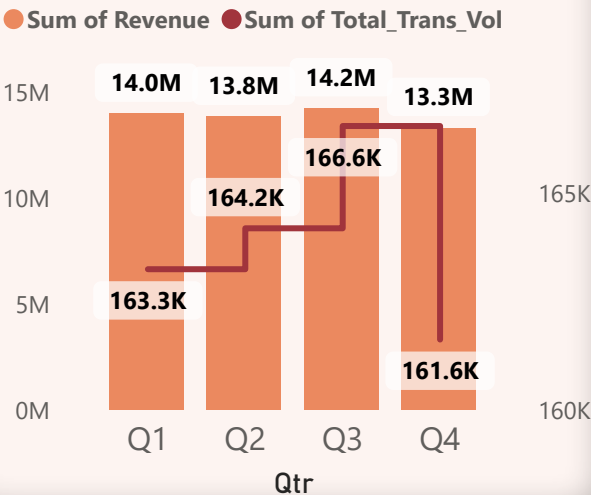
F

M

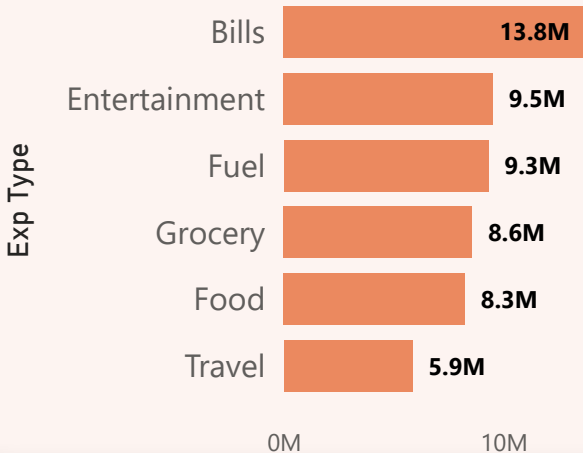
Revenue By Card Category



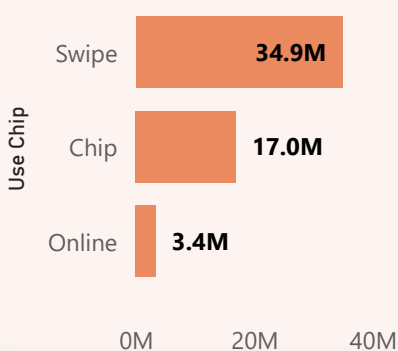
Revenue By Total Trans Vol by Qtr



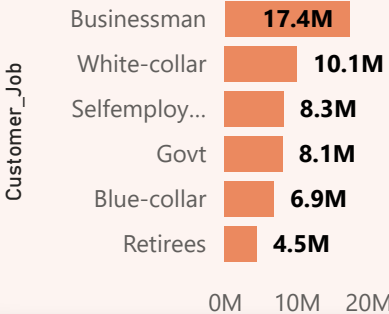
Revenue By Exp Type



Revenue By Chip



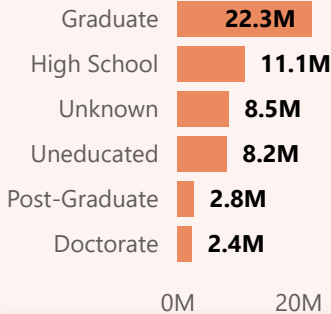
Revenue By Customer



Card_Category Sum of Revenue Sum of Total_Trans_Amt Sum of Interest_Earned

Card_Category	Sum of Revenue	Sum of Total_Trans_Amt	Sum of Interest_Earned
Blue	46139398	36957875	6495887.74
Silver	5586332	4586746	812081.28
Gold	2454072	2024078	373784.16
Platinum	1135608	953314	161629.05
Total	55315410	44522013	7843382.23

Revenue By Education



Credit Card Customer Report

Revenue
55M

Transaction
Amount
45M

Income
576M

Customer
Satisfaction
3.19

Week_Start_Date

All

Q4

Q3

Q1

Q2

M

30.2M

F

25.1M

Silver

Gold

Blue

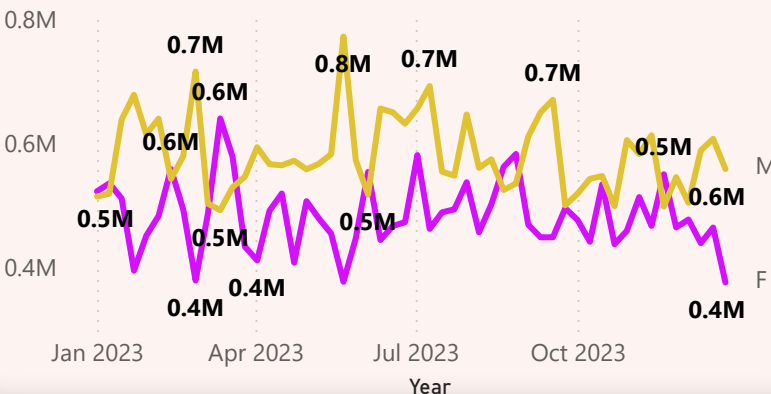
Platinum

Medium

Low

High

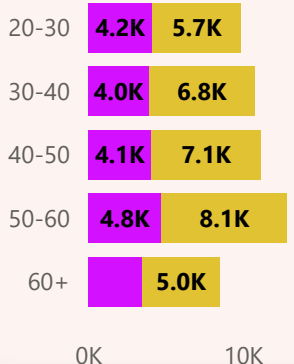
Revenue By Date



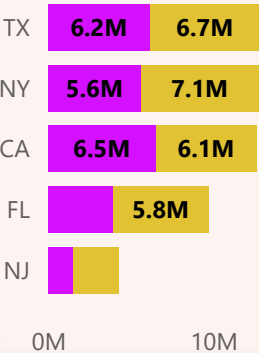
Customer_Job Sum of Revenue Sum of Income Sum of Interest_Earned

Customer_Job	Sum of Revenue	Sum of Income	Sum of Interest_Earned
Businessman	17387832	186959919	2539390.31
White-collar	10114656	103930055	1441073.93
Govt	8111701	88773989	1160016.37
Selfemployeed	8261758	75313288	1119741.81
Blue-collar	6904279	72262158	952800.57
Retirees	4535184	48675030	630359.24
Total	55315410	575914439	7843382.23

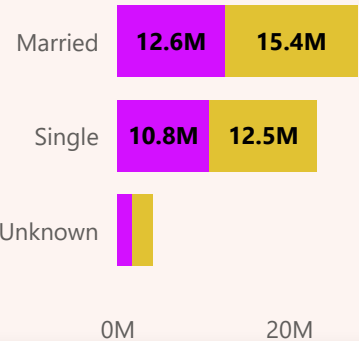
Revenue By AgeGroup



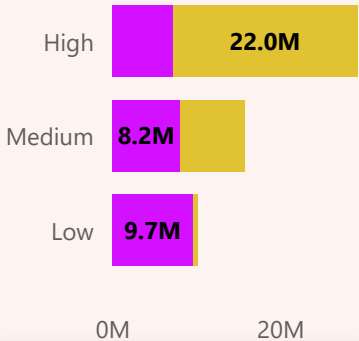
Top 5 Sales



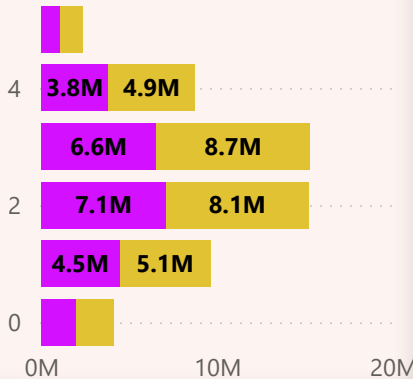
Revenue By MaritalStatus



Revenue By IncomeGroup



Revenue By Dependent



Revenue By Education

