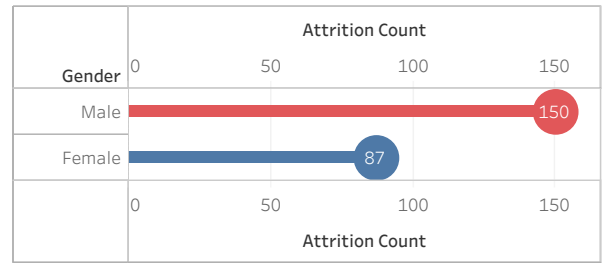


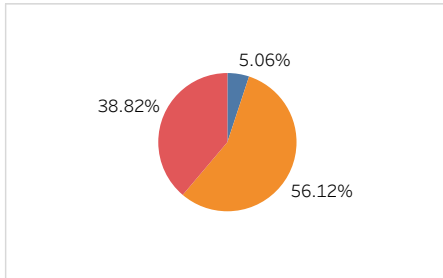
## HR Analytics Scoreboard

### KPI

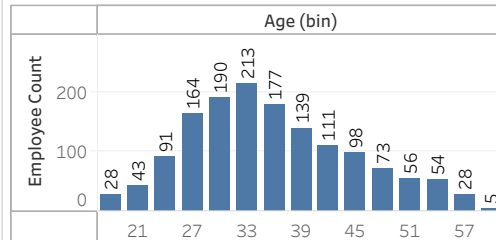
Employee Count	Attrition Count	Attrition Rate	Active Employees	Avg. Age
1,470	237	16.12%	1,233	37



### Department wise Attrition



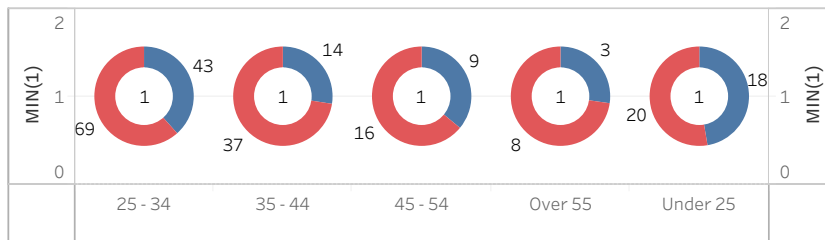
### NO. of Employee by Age Group



### Job Satisfaction Rating

Job Role	Job Satisfaction				
	1	2	3	4	Grand..
Healthcare ..	26	19	43	43	131
Human Res..	10	16	13	13	52
Laboratory ..	56	48	75	80	259
Manager	21	21	27	33	102
Manufactur..	26	32	49	38	145
Research Di..	15	16	27	22	80
Research Sc..	54	53	90	95	292
Sales Execu..	69	54	91	112	326
Sales Repre..	12	21	27	23	83
Grand Total	289	280	442	459	1,470

### Attrition Rate by Gender for Different Age group



### Education Field wise Attrition count

