



Case Study Report

Data Analytics with Power BI

“360-degree Business Analysis of Online Delivery Apps”

**WAVOO WAJEEHA WOMEN’S COLLEGE OF ARTS
AND SCIENCE, KAYALPATNAM**

NM ID	NAME
FB5E7BC8C6D06F7B0E8497862 532E3C4	S.NANDHINI PRIYA

Master name: R. Uma Maheshwari

Trainer name: R. Uma Maheshwari

ABSTRACT

Startups in India become a talk of the town in world business scenario. Youngsters are coming up with innovative concepts to counterpart untouched concerned area of consumers. Currently Indian Online food market is \$350 billion. Food technology in broad area, online food delivery apps are just part of it. The proposed project, "360-degree Business Analysis of Online Delivery Apps" aims to leverage Power BI, a leading business intelligence tool, to analyze and visualize real-time customer data. This conceptual study will give more insight about emerging innovative technologies in restaurant industry and strategies followed by online food Startups ZOMATO. Different services given by application that makes consumers happy and satisfied. Comfort and Convenience which makes consumer more inclined towards online food ordering. The real time analysis will help us to get the survey of the ZOMATO food products selling in different countries and online delivery applications is growing like a flying colors. Future of online food ordering website is bright. Facilities, Comfort, User friendliness are the key features of online websites success.

INDEX

Sr. No.	Table of Contents	Page No.
1	Chapter 1: Introduction	1
2	Chapter 2: Services and Tools Required	4
3	Chapter 3: Project Architecture	7
4	Chapter 4: Modeling and Result	9
5	Conclusion	13
6	Future Scope	15
7	References	16
8	Links	18

CHAPTER 1

INTRODUCTION

1.1 Problem Statement

In today's competitive world people rely on their hectic schedule and they often rely on online delivery apps for the food consumption. People usually prefer on serving a specific dish and it would be best if they find specific place that serves the dish. It also face spam problems while using the apps and lower server latency for our geographically widespread traffic .The lack of online delivery apps usually face this problem so to overcome this we need an additional feature to reduce this issue. User also prefers re-ordering their orders. So once the orders are placed, the order history must be saved in the app.

1.2 Proposed Solution

The proposed solution is to develop a Power BI dashboard that can analyze and visual the serving of specific dishes and help to track the location of many restaurants. The dashboard can help to show us the country code, city, restaurant name, address, locality, locality verbose, longitude, latitude, cuisines Using the 360-degree business analysis of Online Delivery Apps by this dashboard it will Make us enables to locate and give specification of these food that has availability in a specific place and the location and availability can be surveyed under this ‘

dashboard and their order history can be saved in this data.

1.3 Feature

- **360-degree Business Analysis of Online Delivery Apps:** The dashboard will provide analysis of the ZOMATO app food location and delivery data.
- **Menu optimization:** To optimize the menus of restaurants based on the popularity of dishes and local tastes.
- **Admin dashboard:** Offers functionalities related to the business side of the app, such as route management, driver and delivery stats, restaurant profiles, marketing section, and campaign.
- **Inventory Management:** It gives the data analytics to manage the inventory of ingredients and supplies needed for each restaurant, ensuring the time delivery and reducing food waste.

1.4 Advantages

- **Convenience:** You can order your favorite food from your preferred restaurant and it will be delivered at food step.
- **Improved operational efficiency:** Data analysis can help businesses get in touch with emerging market trends.
- **Flexibility for customers:** ZOMATO'S review system provides valuable feedback to restaurants, enabling them to improve their services and attract more customers.

1.5 Scope

The scope of this project is to diversify into the catering business by leveraging its network of restaurant partners to service large orders. It is designed for users to find nearby restaurants and is perfect for those who prefer doorstep delivery. It's also significant for restaurants owners who want to promote their business. By offering part-time or full-time services,

delivery provides can generate a decent revenue source income. It promotes restaurants based on their customers engagement, review ratings, and overall experience. It runs promotional campaigns for its exclusive restaurant members. It uses digital, traditional, word-of-mouth marketing. It also provides online payment facilities like Pay Through mobile [Paytm] , Google Pay, or card payments and provides information about restaurants, order food, and get it delivered.

CHAPTER 2

SERVICES AND TOOLS REQUIRED

2.1 Services Used

- **Data Collection and Storage Services:** Online delivery apps need to collect and store data in real-time. This could be achieved by data scraper from ZOMATO websites and using ZOMATO API and their data can be stored in Amazon Dynamo DB, Postgres DB and AWS Graviton2 instances.
- **Data Processing Services:** Services like X-Byte Enterprise Crawling, ZOMATO Food Trends, 3i Data Scraping and Actowiz Solutions can be used to process the real-time data.
- **Machine Learning Services:** Convolutional Neutrls Networks (CNNs) can be used to build predictive models based on historical data.

2.2 Tools and Software used

Tools:

- **Power BI:** The main tool for this project is Power BI, which will be used to create interactive dashboards for real-time data visualization.
- **Power Query:** This is a data connection technology that enables you to discover, connect, combine, and refine data across a wide variety of sources.

Software Requirements:

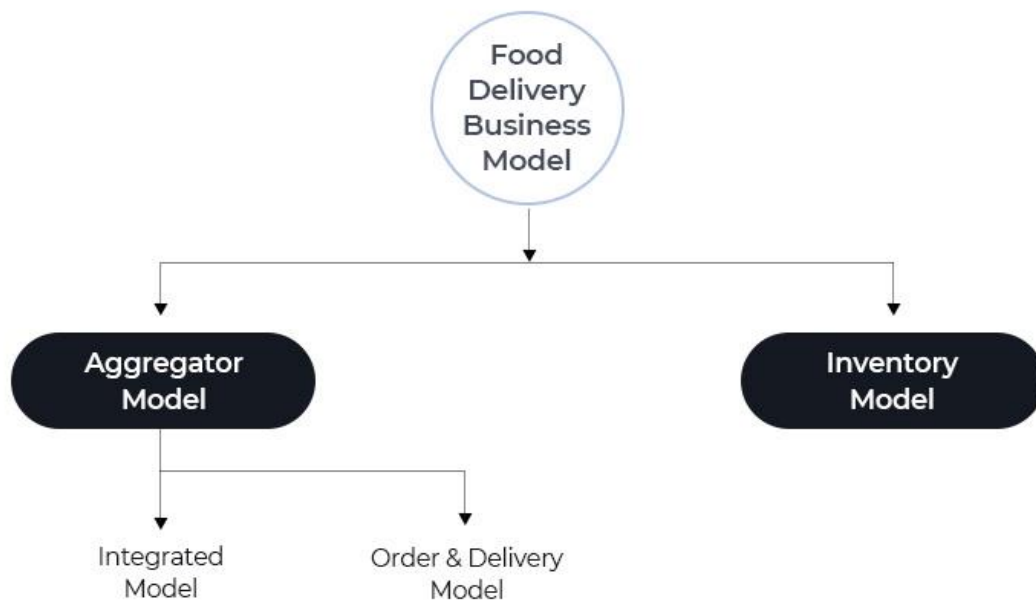
- **Power BI Desktop:** This is a Windows application that you can use to create reports and publish them to Power BI.
- **Business Model:** Assess how the app generates revenue (e.g., delivery fees, subscription models, commissions from partner businesses).
- **Target Market:** Identify the demographics and preferences of the app's users, including their geographic location, age, income level, and purchasing behavior.
- **Competition:** Analyze the competitive landscape, including major competitors, their strengths, weaknesses, and market share.
- **Technology Infrastructure:** Evaluate the app's technology stack, scalability, security measures, and user interface to ensure optimal performance and user experience.
- **Marketing Strategies:** Examine how the app attracts and retains customers through various marketing channels such as social media, email campaigns, referral programs, and partnerships.
- **Operational Efficiency:** Assess the efficiency of the app's operations, including order fulfillment, inventory management, delivery logistics, and customer support.

- **Customer Experience:** Analyze user feedback, ratings, and reviews to gauge customer satisfaction and identify areas for improvement in user interface, service quality, and responsiveness.

CHAPTER 3

PROJECT ARCHITECTURE

3.1 Architecture



Data Collection: Real-time customer data is collected from various sources like data scraper from ZOMATO website and using ZOMATO API.

Data Storage: The collected data is stored in a database for processing. Amazon Dynamo DB, Postgres DB and AWS Gravion2 instances.

Data Processing: The stored data is processed in real-time using services like X- Byte Enterprise Crawling, ZOMATO Food Trends, 3i Data Scraping and Actowiz solutions.

Machine Learning: Predictive models are built based on processed data using Convolutional Neutrals Networks (CNNs). These models can help in accurately recognize menu images even in low- light or low- resolution images and make dining recommendations based on user preferences and behavior etc.

Data Visualization: The processed data and the results from the predictive models are visualized in real-time using Power BI. Power BI allows you to create interactive dashboards that can provide valuable insights into the data.

Data Access: The dashboards created in Power BI can be accessed through

Power BI Desktop. This architecture provides a comprehensive solution for real-time analysis of Online Delivery Apps.

User Interface Layer: Web interface for desktop and mobile devices
Native mobile applications for iOS and Android platforms.

Presentation Layer: Frontend technologies like HTML, CSS, and JavaScript frameworks (e.g., React, Angular, Vue.js) for user interaction.

Application Layer: Business logic implemented using backend technologies like Node.js, Python, or Java.

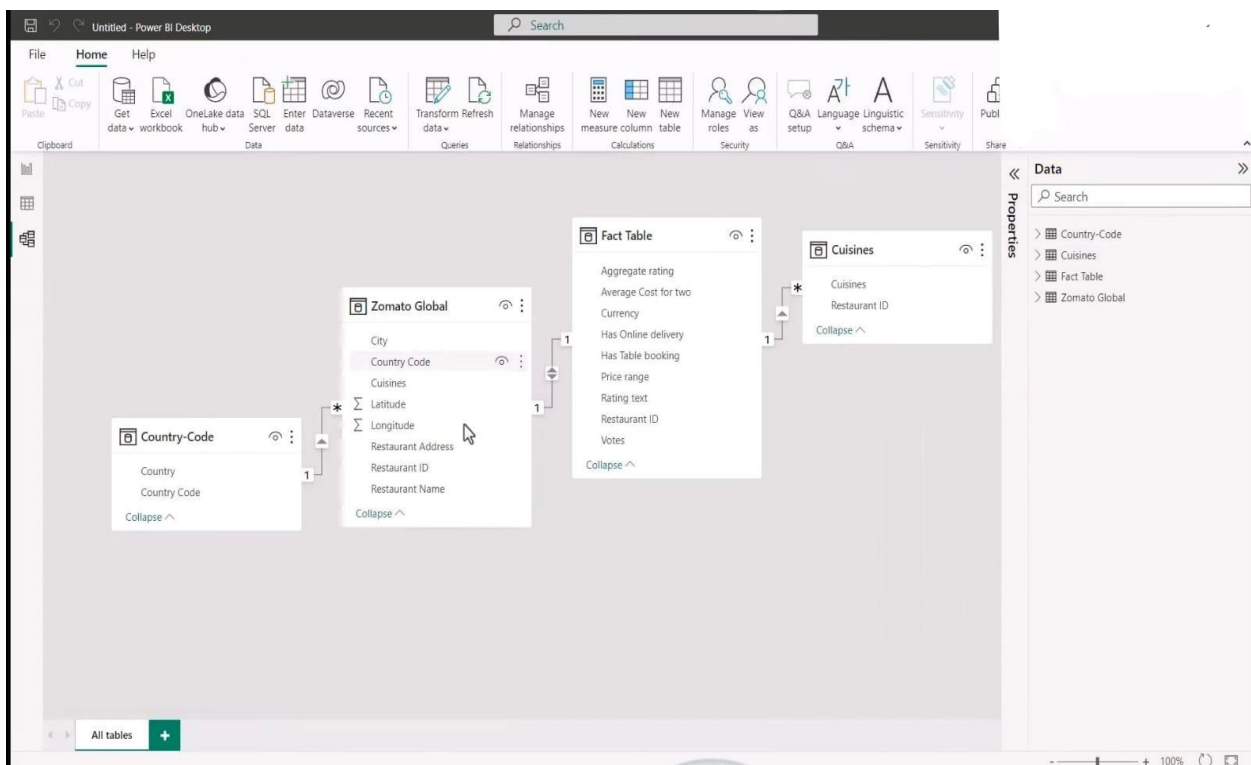
Integration Layer: Integration with third-party services for functionalities like payment gateways (e.g., PayPal, Stripe), geolocation services (e.g., Google Maps), and push notifications (e.g., Firebase Cloud Messaging).

CHAPTER 4

MODELING AND RESULT

Manage relationship

The “disp” file will be used as the main connector as it contains most key identifier (account id, client id and disp id) which can be use to relates the 8 data files together. The “district” file is use to link the client profile geographically with “district id”



Navigator

Display Options

- Africa.xlsx
- Zomato Africa

Zomato Africa

Restaurant ID	Country Code	City	Restaurant Name,Address
18395463	189	Cape Town	The Butcher's Wife,15 Belgravia Road, Athlone, Cape Town
18337845	189	Cape Town	Coco Safar,Ground Floor, Cavendish Square, Claremont, Cape Town
6401732	189	Cape Town	La Parada,107 Bree Street, CBD, Cape Town
6401060	189	Cape Town	Jason Bakery,185 Bree Street, CBD, Cape Town
6400421	189	Cape Town	Truth Coffee,36 Buttenkant Street, CBD, Cape Town
6402177	189	Cape Town	Salushi,25 Protea Road, Claremont, Cape Town
6401198	189	Cape Town	Origin Coffee Roasting,28 Hudson Street, De Waterkant, Cape Town
6401054	189	Cape Town	Kloof Street House,30 Kloof Street, Gardens, Cape Town
6403291	189	Cape Town	Jerry's Burger Bar,5 Park Road, Kloof Street, Gardens, Cape Town
6403499	189	Cape Town	Active Sushi,32 Hudson Street, Green Point, Cape Town
6400191	189	Cape Town	Beluga,The Foundry, Prestwich Street, Green Point, Cape Town
6404082	189	Cape Town	Roccomamas,107a Main Road, Green Point, Cape Town
6401485	189	Cape Town	The Creamery,Newlands Quarter, Dean Street, Newlands, Cape Town
6400621	189	Cape Town	Nobu - One&Only,One & Only Hotel, Dock Road, V & A Waterfront, Cape Town
6403544	189	Cape Town	Jarryds,90 Regent Road, Sea Point, Cape Town
6403452	189	Cape Town	My Sugar,77 Regent Road, Sea Point, Cape Town
6402163	189	Cape Town	Grand Café & Beach,Granger Bay Road, Granger Bay, V & A Waterfront, Cape Town
6401789	189	Cape Town	tashas,Ground Level, Victoria Wharf, V & A Waterfront, Cape Town
6400235	189	Cape Town	Gibson's Gourmet Burgers & Ribs,Shop 157, Lower Level, Victoria Wharf, V & A Waterfront, Cape Town
6400217	189	Cape Town	Willoughby & Co.,Ground Level, Victoria Wharf, V & A Waterfront, Cape Town
6501534	189	Inner City	Cube - Tasting Kitchen,24 Albrecht Road, Maboneng Precinct, City and Suburban, Johannesburg
18339373	189	Inner City	Urbanologi,1 Fox Street, Marshalltown, Inner City, Johannesburg
1837396	189	Johannesburg	Momo Baohaus,139 Greenway, Greenside, Johannesburg
6517396	189	Johannesburg	Craft,33, 4th Avenue corner of 13th street, Parkhurst, Johannesburg
6515130	189	Johannesburg	Hudsons,Corner 4th Avenue & 14th Street, Parkhurst, Johannesburg
6502341	189	Johannesburg	The Wolfpack,21, 4th Avenue, Parkhurst, Johannesburg
6516768	189	Johannesburg	The National,19, 4th Avenue, Parktown North, Johannesburg
18370704	189	Johannesburg	Marble,Corner Jan Smuts Avenue & Jellicoe Avenue, Rosebank, Johannesburg
75027	189	Pretoria	Kream,570 Fehrsen Street, Brooklyn, Pretoria

Visualizations

Build visual

Filters

Values

Add data fields here

Drill through

Cross-report

Keep all filters

Add drill-through fields here

Table.TransformColumnTypes(#"Promoted Headers",{"Restaurant ID", Int64.Type}, {"Country Code", Int64.Type}, {"City", type text}, {"Locality", type text})

Restaurant ID	Country Code	City	Restaurant Name,Address	Locality	
1	18395463	189	Cape Town	The Butcher's Wife,15 Belgravia Road, Athlone, Cape Town	Athlone
2	18337845	189	Cape Town	Coco Safar,Ground Floor, Cavendish Square, Claremont, Cape Town	Cavendish Square, Claremont
3	6401732	189	Cape Town	La Parada,107 Bree Street, CBD, Cape Town	CBD
4	6401060	189	Cape Town	Jason Bakery,185 Bree Street, CBD, Cape Town	CBD
5	6400421	189	Cape Town	Truth Coffee,36 Buttenkant Street, CBD, Cape Town	CBD
6	6402177	189	Cape Town	Salushi,25 Protea Road, Claremont, Cape Town	Claremont
7	6401198	189	Cape Town	Origin Coffee Roasting,28 Hudson Street, De Waterkant, Cape Town	De Waterkant
8	6401054	189	Cape Town	Kloof Street House,30 Kloof Street, Gardens, Cape Town	Gardens
9	6403291	189	Cape Town	Jerry's Burger Bar,5 Park Road, Kloof Street, Gardens, Cape Town	Gardens
10	6403499	189	Cape Town	Active Sushi,32 Hudson Street, Mirage Building, Green Point, Cape Town	Green Point
11	6400191	189	Cape Town	Beluga,The Foundry, Prestwich Street, Green Point, Cape Town	Green Point
12	6404082	189	Cape Town	Roccomamas,107a Main Road, Green Point, Cape Town	Green Point
13	6401485	189	Cape Town	The Creamery,Newlands Quarter, Dean Street, Newlands, Cape Town	Newlands
14	6400621	189	Cape Town	Nobu - One&Only,One & Only Hotel, Dock Road, V & A Waterfront, Cape Town	One and Only Hotel, V & A Waterfront
15	6403544	189	Cape Town	Jarryds,90 Regent Road, Sea Point, Cape Town	Sea Point
16	6403452	189	Cape Town	My Sugar,77 Regent Road, Sea Point, Cape Town	Sea Point
17	6402163	189	Cape Town	Grand Café & Beach,Granger Bay Road, Granger Bay, V & A Waterfront, Cape Town	V & A Waterfront
18	6401789	189	Cape Town	tashas,Ground Level, Victoria Wharf, V & A Waterfront, Cape Town	V & A Waterfront
19	6400235	189	Cape Town	Gibson's Gourmet Burgers & Ribs,Shop 157, Lower Level, Victoria Wharf, V & A Waterfront, Cape Town	Victoria Wharf, V & A Waterfront
20	6400217	189	Cape Town	Willoughby & Co.,Ground Level, Victoria Wharf, V & A Waterfront, Cape Town	Victoria Wharf, V & A Waterfront
21	6501534	189	Inner City	Cube - Tasting Kitchen,24 Albrecht Road, Maboneng Precinct, City and Suburban, Johannesburg	City and Suburban
22	18339373	189	Inner City	Urbanologi,1 Fox Street, Marshalltown, Inner City, Johannesburg	Marshalltown
23	1837396	189	Johannesburg	Momo Baohaus,139 Greenway, Greenside, Johannesburg	Greenside
24	6502688	189	Johannesburg	Craft,33, 4th Avenue corner of 13th street, Parkhurst, Johannesburg	Parkhurst
25	6515130	189	Johannesburg	Hudsons,Corner 4th Avenue & 14th Street, Parkhurst, Johannesburg	Parkhurst
26	6502341	189	Johannesburg	The Wolfpack,21, 4th Avenue, Parkhurst, Johannesburg	Parkhurst
27	6516768	189	Johannesburg	The National,19, 4th Avenue, Parktown North, Johannesburg	Parktown North
28	18370704	189	Johannesburg	Marble,Corner Jan Smuts Avenue & Jellicoe Avenue, Rosebank, Johannesburg	Rosebank
29	75027	189	Pretoria	Kream,570 Fehrsen Street, Brooklyn, Pretoria	Brooklyn

Query Settings

PROPERTIES

Name

Zomato Africa

APPLIED STEPS

Source

Navigation

Promoted Headers

Changed Type

Untitled - Power Query Editor

File Home Transform Add Column View Tools Help

Close & Apply New Source Recent Enter Data Data source settings Manage Parameters Refresh Preview Advanced Editor Choose Remove Columns Keep Remove Rows Sort Split Column Group By Use First Row as Headers Replace Values Merge Queries Append Queries Combine Files Vision Azure Machine Learning

Queries [8]

Table.TransformColumnTypes(#Promoted Headers,{"Restaurant ID",Int64.Type},{"Country Code",Int64.Type},{"City",type text})

1 18395463 189 Cape Town The Butcher's Wife,15 Belgravia Road, Athlone, Cape Town Athlone

2 18337845 189 Cape Town Coco Safar,Ground Floor, Cavendish Square, Claremont, Cape Town Cavendish Square, Claremont

3 6401732

4 6401080

5 6400421

6 6402177

7 6401198

8 6401054

9 6403291

10 6403499

11 6400191

12 6404082

13 6401485

14 6400621

15 6403544

16 6403452

17 6402163

18 6401789

19 6400235

20 6400217

21 6501534

22 18339373

23 6517396

24 6502688 189 Johannesburg Craft,33, 4th Avenue corner of 13th street, Parkhurst, Johannesburg Parkhurst

25 6515130 189 Johannesburg Hudsons,Corner 4th Avenue & 14th Street, Parkhurst, Johannesburg Parkhurst

26 6502341 189 Johannesburg The Wolfpack,21, 4th Avenue, Parkhurst, Johannesburg Parkhurst

27 6516766 189 Johannesburg The National,19, 4th Avenue, Parktown North, Johannesburg Parktown North

28 18370704 189 Johannesburg Marble,Corner Jan Smuts Avenue & Jellicoe Avenue, Rosebank, Johan... Rosebank

29 75027 189 Pretoria Kream,570 Fehrsen Street, Brooklyn, Pretoria Brooklyn

30

1 COLUMNS, 60 ROWS Column profiling based on top 1000 rows

PREVIEW DOWNLOADED AT 11:12 AM

Append

Concatenate rows from three or more tables.

☐ Two tables ☒ Three or more tables

Available tables

Zomato Africa
Zomato Asia
Zomato Europe
Zomato NAM
Zomato Oceania
Zomato SAM
Country Master
KPIs

Tables to append

Zomato Africa
Zomato Asia
Zomato Europe
Zomato NAM
Zomato Oceania
Zomato SAM

Add >>

OK Cancel

Untitled - Power Query Editor

File Home Transform Add Column View Tools Help

Close & Apply New Source Recent Enter Data Data source settings Manage Parameters Refresh Preview Advanced Editor Choose Remove Columns Keep Remove Rows Sort Split Column Group By Use First Row as Headers Replace Values Merge Queries Append Queries Combine Files Vision Azure Machine Learning

Queries [9]

Table.ReplaceValue(Source,"São Paulo","São Paulo",Replacer.ReplaceText,{"City"})

1 18395 Sort Ascending

2 18337 Sort Descending

3 6401 Clear Sort

4 6401

5 6400 Clear Filter

6 6402 Remove Empty

7 6401 Text Filters

8 6401 Search

9 6403

10 6403

11 6400

12 6404

13 6401

14 6400

15 6403

16 6403

17 6402

18 6401

19 6400

20 6400

21 6501

22 18339

23 6517

24 6502

25 6515

26 6502

27 6516

28 18370

29 75027 189 Pretoria

30

9 COLUMNS, 999+ ROWS Column profiling based on top 1000 rows

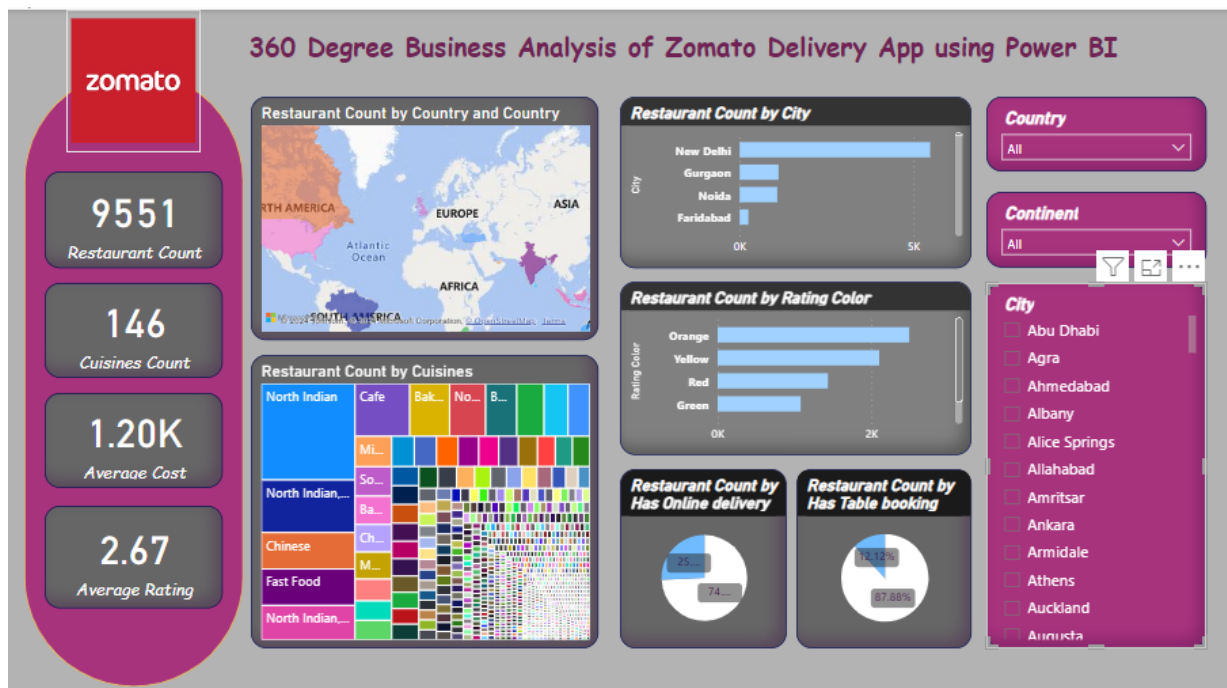
Text Filters

Search

☒ Pune
☒ Quezon City
☒ Ranchi
☒ Randburg
☒ Rest of Hawaii
☒ Rio de Janeiro
☒ San Juan City
☒ Sandton
☒ Santa Rosa
☒ Savannah
☒ Secunderabad
☒ Sharjah
☒ Singapore
☒ Sioux City
☒ Surat
☒ Swan Hill
☒ São Paulo

OK Cancel

DASHBOARD:



CONCLUSION

ZOMATO'S success can be attributed to its innovative business model, its focus on customer experience, and its ability to adapt to changing market conditions.

As the food delivery industry continues to grow and evolve, ZOMATO is well-positioned to continue its success and expand its reach into new markets.

ZOMATO'S offering the list of all restaurants, the type of food detailed analysis of restaurants, working hours, location of eatery, most importantly, reviews from other users which are mostly from the datasets collected all users. ZOMATO'S brilliant marketing strategies have helped them position themselves top within the industry. Marketing develops with time and changes based on the demands and the preferences of the modern population.

FUTURE SCOPE

The scope of this problem is significant for ZOMATO as it directly impacts the company's revenue and market share. The drop in orders during the peak period of the festive season in India indicates that ZOMATO may not have been able to capture the surge in demand effectively, leading to a loss of potential revenue. Moreover, the problem could also lead to a loss of customer trust and loyalty, which can further harm the company's reputation and long-term prospects. The problem also has a broader impact on the food delivery industry in India, which is highly competitive. The drop in orders during the festive season may have allowed ZOMATO'S competitors to gain an advantage, which could impact the company's market share in the future. Therefore, addressing this problem effectively is critical for ZOMATO'S competitiveness and growth in the long term.

REFERENCES

<https://www.novypro.com/project/na-12>

<https://www.icoderzsolutions.com/blog/zomato-business-model/>

<https://www.youtube.com/live/x1ge5UM2ypE?si=yisCJCz-r13HTCKb>

LINK

<https://github.com/Nandhinipriya0703/Powerbinandhini.git>