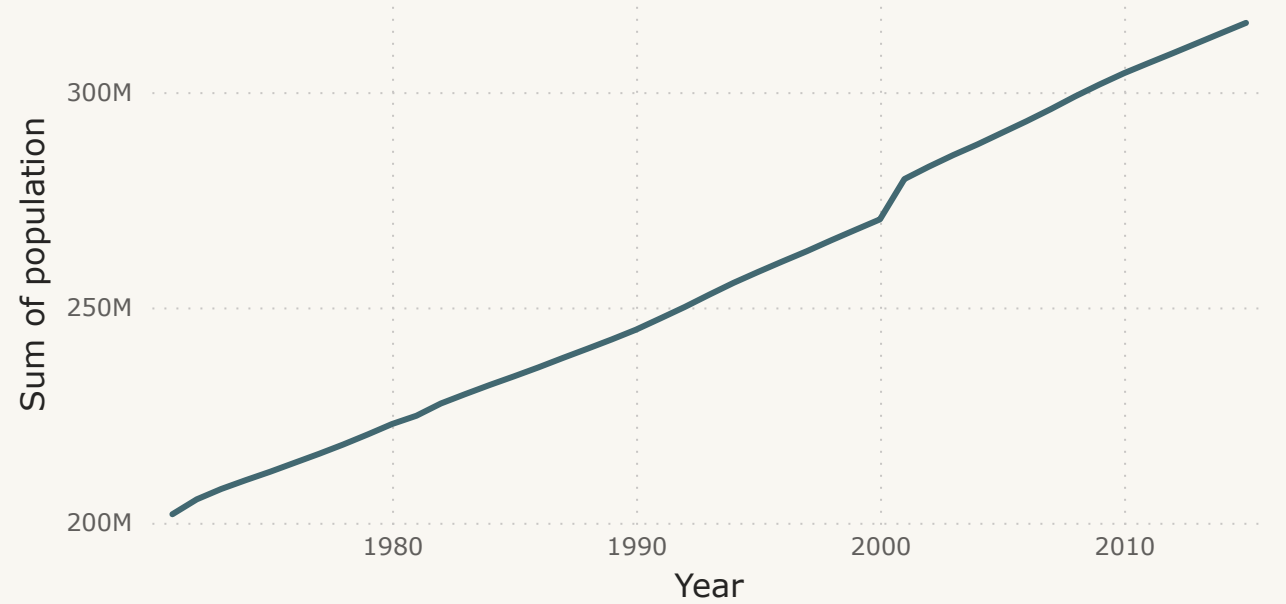


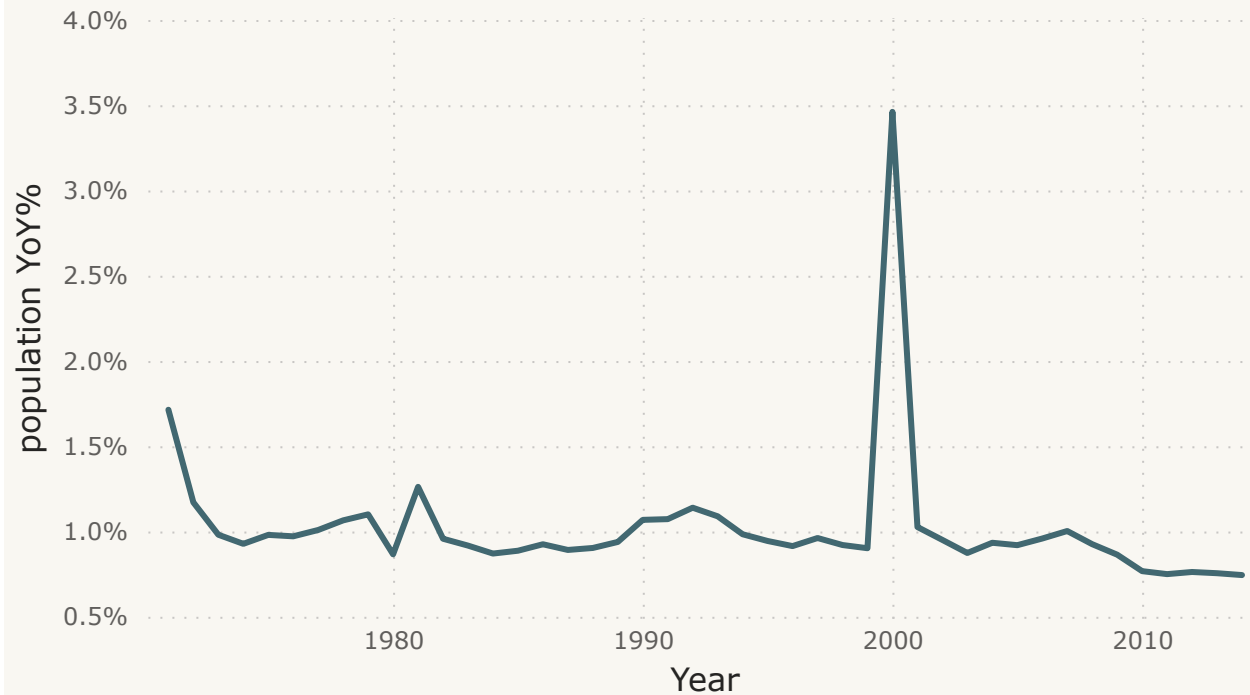
12bn

Sum of population

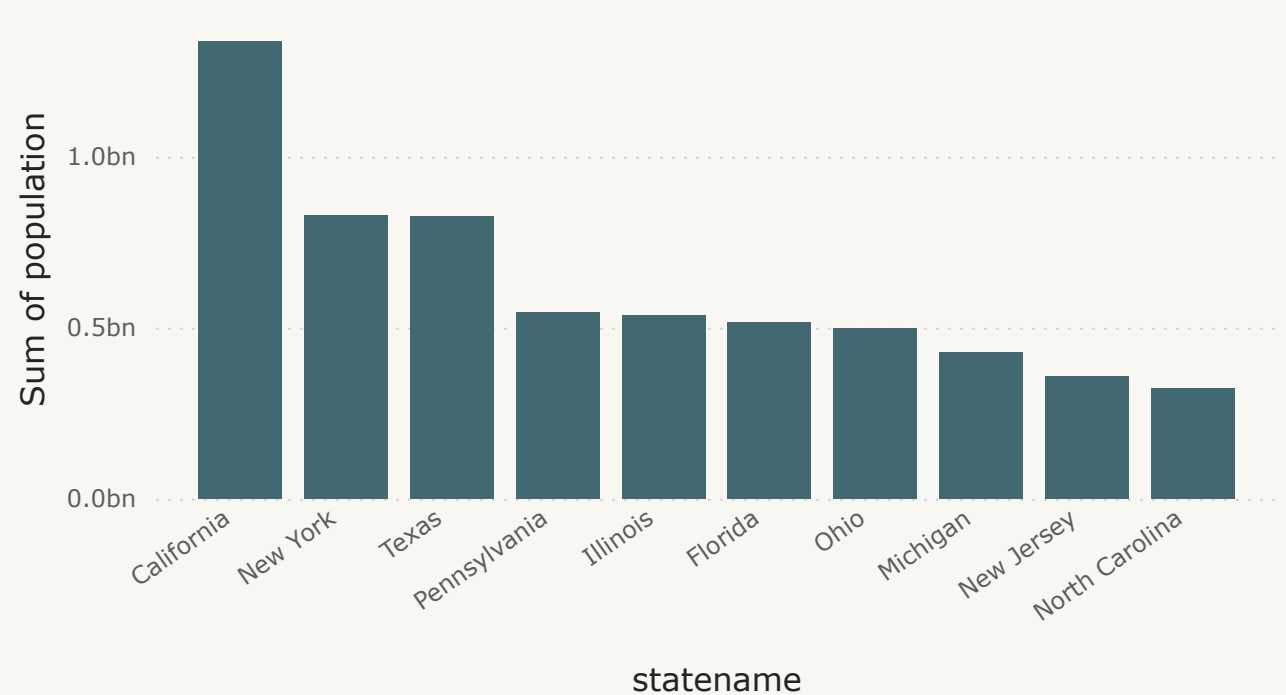
Sum of population by Year, Quarter, Month and Day



population YoY% by Year



Sum of population by statename



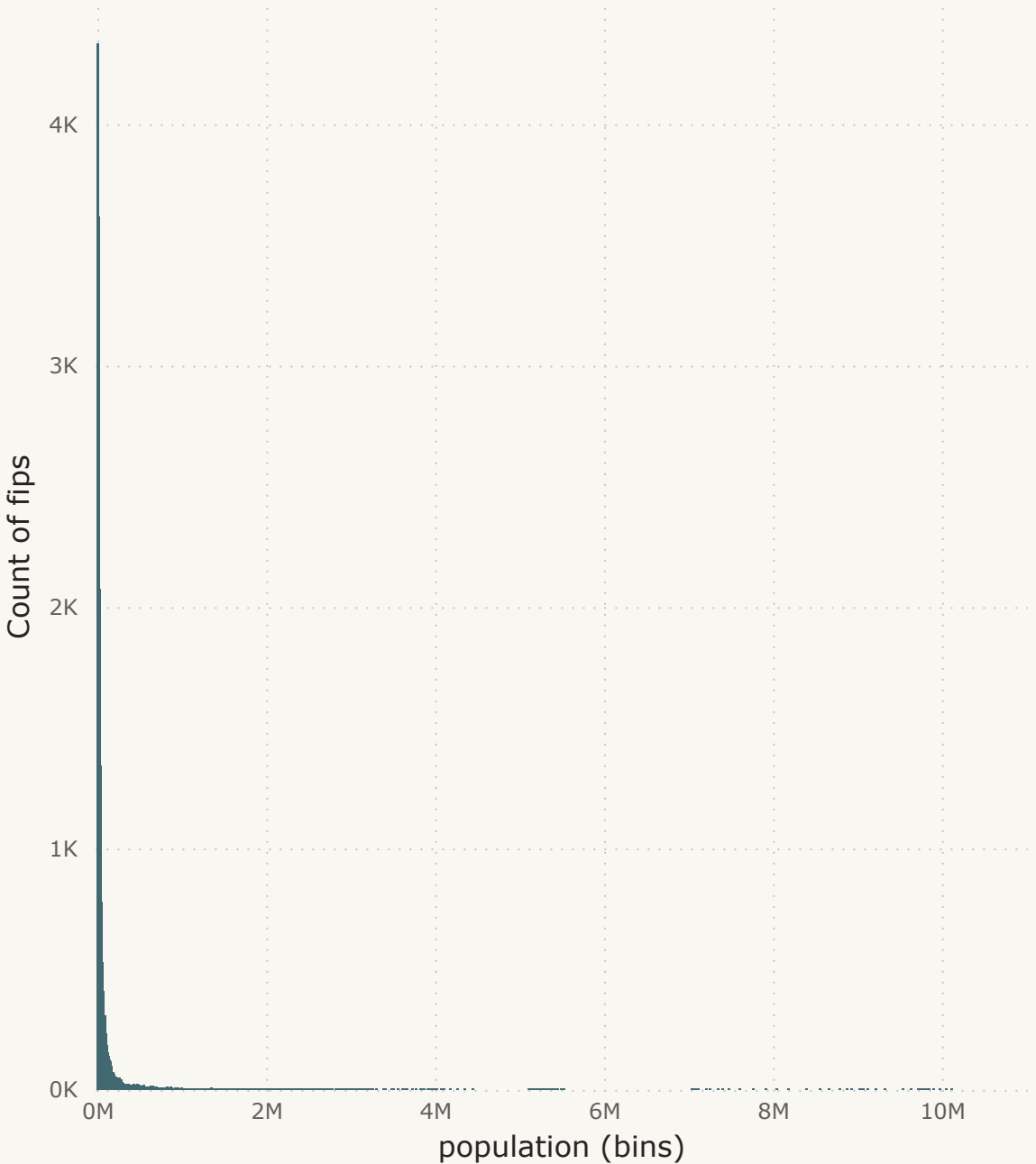
31-12-2014
00:00:00
most recent date

date	most recent date	most recent date updates 2
31 December 1970	31-12-1970 00:00:00	31-12-2014 00:00:00
31 December 1971	31-12-1971 00:00:00	31-12-2014 00:00:00
31 December 1972	31-12-1972 00:00:00	31-12-2014 00:00:00
31 December 1973	31-12-1973 00:00:00	31-12-2014 00:00:00
31 December 1974	31-12-1974 00:00:00	31-12-2014 00:00:00
31 December 1975	31-12-1975 00:00:00	31-12-2014 00:00:00
31 December 1976	31-12-1976 00:00:00	31-12-2014 00:00:00
31 December 1977	31-12-1977 00:00:00	31-12-2014 00:00:00
31 December 1978	31-12-1978 00:00:00	31-12-2014 00:00:00
31 December 1979	31-12-1979 00:00:00	31-12-2014 00:00:00
31 December 1980	31-12-1980 00:00:00	31-12-2014 00:00:00
31 December 1981	31-12-1981 00:00:00	31-12-2014 00:00:00
31 December 1982	31-12-1982 00:00:00	31-12-2014 00:00:00
31 December 1983	31-12-1983 00:00:00	31-12-2014 00:00:00
31 December 1984	31-12-1984 00:00:00	31-12-2014 00:00:00
31 December 1985	31-12-1985 00:00:00	31-12-2014 00:00:00
31 December 1986	31-12-1986 00:00:00	31-12-2014 00:00:00
31 December 1987	31-12-1987 00:00:00	31-12-2014 00:00:00
31 December 1988	31-12-1988 00:00:00	31-12-2014 00:00:00
31 December 1989	31-12-1989 00:00:00	31-12-2014 00:00:00
31 December 1990	31-12-1990 00:00:00	31-12-2014 00:00:00
31 December 1991	31-12-1991 00:00:00	31-12-2014 00:00:00
31 December 1992	31-12-1992 00:00:00	31-12-2014 00:00:00
31 December 1993	31-12-1993 00:00:00	31-12-2014 00:00:00
Total	31-12-2014 00:00:00	31-12-2014 00:00:00

statename	Sum of population
Alabama	188197377
Alaska	23330980
Arizona	187679473
Arkansas	111367214
California	1338906543
Colorado	165619499
Connecticut	148120233
Delaware	32074715
District of Columbia	28038322
Florida	517043038
Georgia	320478374
Hawaii	50178771
Idaho	51602183
Illinois	536343092
Indiana	261006533
Iowa	130420521
Kansas	114663787
Kentucky	173272860
Louisiana	192630746
Maine	54391398
Maryland	220269884
Massachusetts	274723112
Michigan	428395116
Minnesota	204829183
Mississippi	120068919
Missouri	238860702
Total	11549270273

statename (groups)	
<input type="checkbox"/> important states	
<input type="checkbox"/> Non important states	
population (bins)	Count of fips
40.00	1305
1,051.67	2146
2,063.33	3173
3,075.00	3410
4,086.67	3379
5,098.33	3721
6,110.00	4213
7,121.67	4017
8,133.33	4336
9,145.00	3885
10,156.67	3808
11,168.33	3392
12,180.00	3246
13,191.66	3617
14,203.33	3012
15,215.00	3048
16,226.66	3079
17,238.33	2803
18,250.00	2600
19,261.66	2464
Total	140715

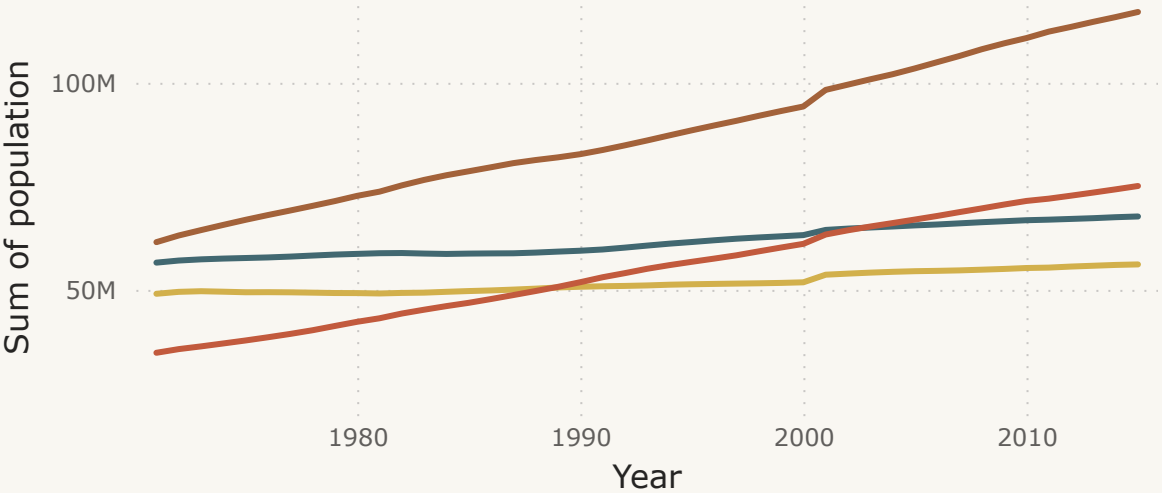
Count of fips by population (bins)



statename ▲	1971	1972	1973	1974	1975	1976	1977	1978	1979	1980	1981	1982
Alabama	1.55%	1.23%	1.14%	1.30%	1.47%	1.53%	1.21%	1.36%	0.92%	0.64%	0.63%	0.17%
Alaska	4.80%	3.52%	2.01%	3.17%	7.96%	6.36%	1.28%	1.37%	0.48%	-0.93%	4.21%	7.56%
Arizona	6.80%	5.94%	5.80%	4.66%	2.78%	2.69%	3.38%	3.73%	4.79%	2.95%	3.44%	2.84%
Arkansas	2.54%	2.34%	1.99%	2.03%	2.78%	0.46%	1.79%	1.54%	1.23%	0.77%	0.30%	0.05%
California	1.87%	1.18%	1.37%	1.46%	1.72%	1.85%	1.89%	2.19%	1.82%	1.77%	2.61%	2.20%
Colorado	4.23%	4.42%	3.79%	1.82%	1.77%	1.77%	2.44%	2.63%	2.99%	1.40%	3.05%	2.81%
Connecticut	0.97%	0.26%	-0.01%	0.22%	0.29%	0.04%	0.09%	0.19%	0.17%	0.24%	0.68%	0.33%
Delaware	3.12%	1.52%	0.92%	0.71%	0.94%	0.70%	0.34%	0.57%	0.12%	-0.76%	0.28%	0.53%
District of Columbia	-0.80%	-0.91%	-1.36%	-1.76%	-1.46%	-1.97%	-2.08%	-1.73%	-2.15%	-2.62%	-0.24%	-0.43%
Florida	5.69%	5.23%	6.09%	5.39%	2.62%	1.92%	2.43%	3.14%	3.90%	2.99%	4.44%	3.09%
Georgia	2.66%	2.07%	2.06%	1.80%	1.28%	1.33%	1.67%	1.43%	1.99%	1.33%	1.93%	1.46%
Hawaii	4.06%	3.30%	2.78%	1.88%	2.05%	2.00%	1.52%	1.43%	2.27%	1.53%	1.40%	1.59%
Idaho	3.60%	3.33%	2.48%	3.31%	2.96%	2.99%	3.10%	3.10%	2.39%	1.23%	1.91%	1.20%
Illinois	0.86%	0.47%	0.02%	0.13%	0.28%	0.48%	0.40%	0.25%	-0.10%	0.04%	0.14%	-0.18%
Indiana	1.05%	0.87%	0.62%	0.40%	0.02%	0.39%	0.63%	0.76%	0.51%	0.29%	-0.18%	-0.23%
Iowa	0.95%	0.29%	0.12%	0.17%	0.45%	0.79%	0.35%	0.15%	-0.09%	-0.09%	-0.20%	-0.68%
Kansas	-0.14%	0.42%	0.40%	0.12%	0.49%	0.90%	0.81%	0.66%	0.65%	0.70%	0.87%	0.69%
Kentucky	2.41%	1.15%	1.05%	1.38%	1.50%	1.79%	1.25%	1.02%	0.88%	0.46%	0.27%	0.36%
Louisiana	1.81%	1.39%	0.72%	0.84%	1.72%	1.68%	1.61%	1.44%	1.61%	1.62%	1.83%	1.62%
Maine	2.21%	1.88%	1.13%	1.28%	1.25%	1.57%	1.42%	0.90%	0.85%	0.00%	0.71%	0.32%
Maryland	2.51%	1.46%	0.68%	0.60%	0.57%	0.36%	0.54%	0.40%	0.28%	-0.15%	1.07%	0.49%
Massachusetts	0.87%	0.41%	0.38%	-0.12%	-0.26%	-0.23%	-0.08%	-0.02%	0.06%	-0.16%	0.55%	0.04%
Michigan	1.01%	0.59%	0.52%	0.41%	-0.02%	0.11%	0.44%	0.49%	0.51%	0.14%	-0.57%	-1.02%
Total	1.71%	1.17%	0.98%	0.93%	0.98%	0.97%	1.01%	1.07%	1.10%	0.87%	1.26%	0.96%

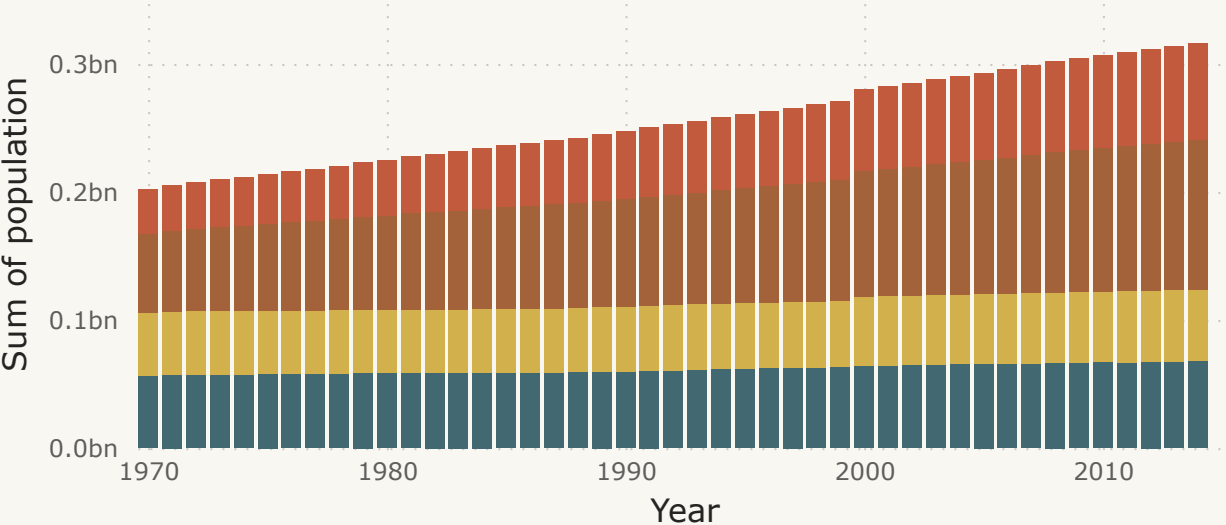
Sum of population by Year, Quarter, Month, Day and Region

Region ● Midwest ● Northeast ● South ● West



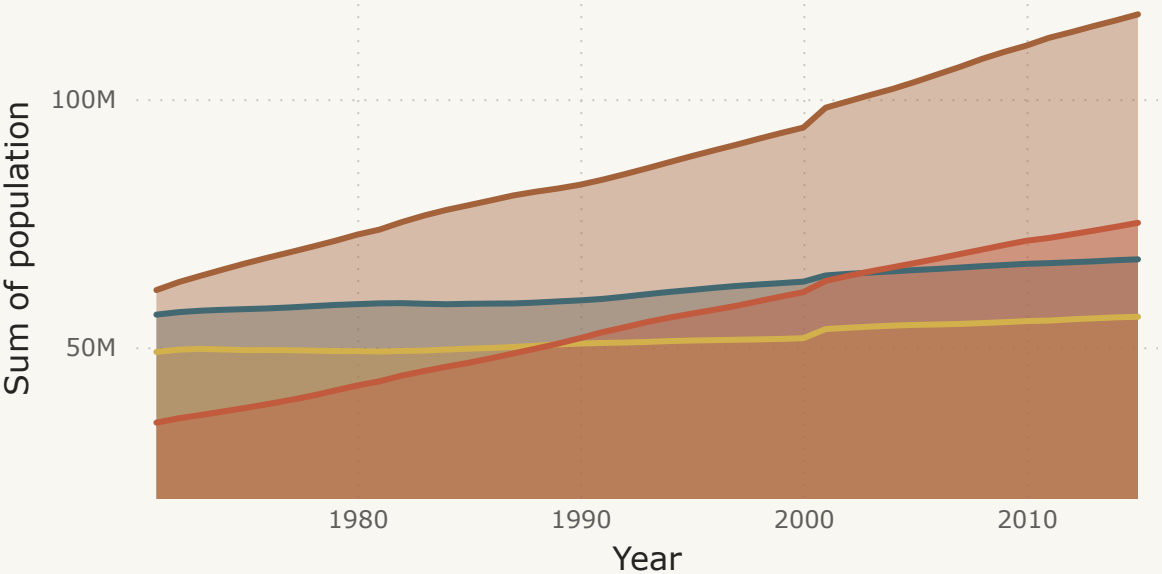
Sum of population by Year and Region

Region ● Midwest ● Northeast ● South ● West



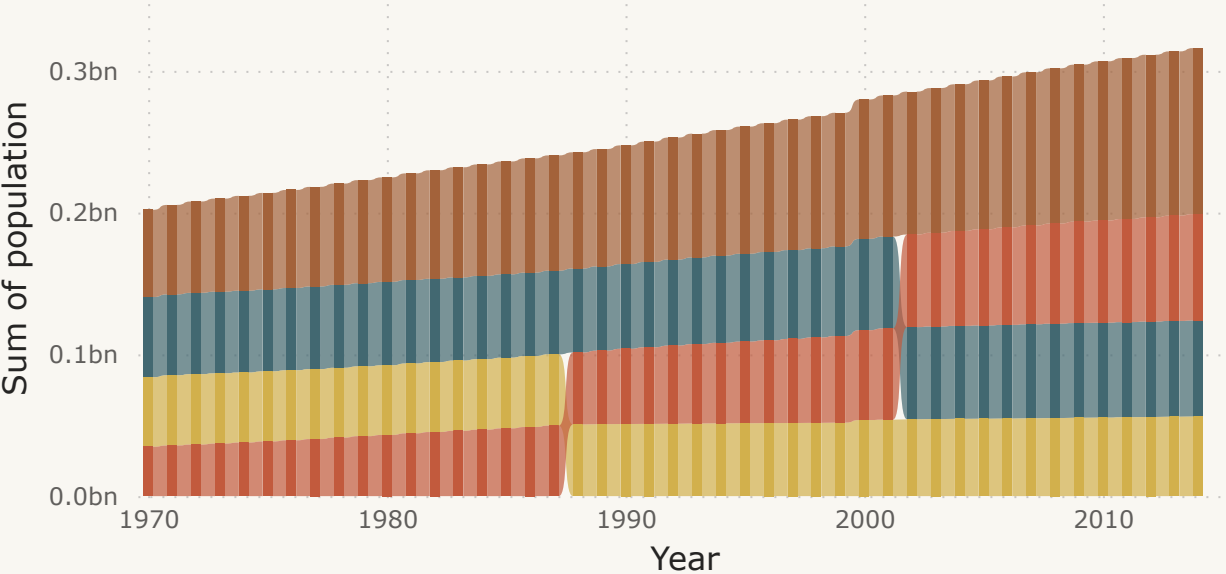
Sum of population by Year, Quarter, Month, Day and Region

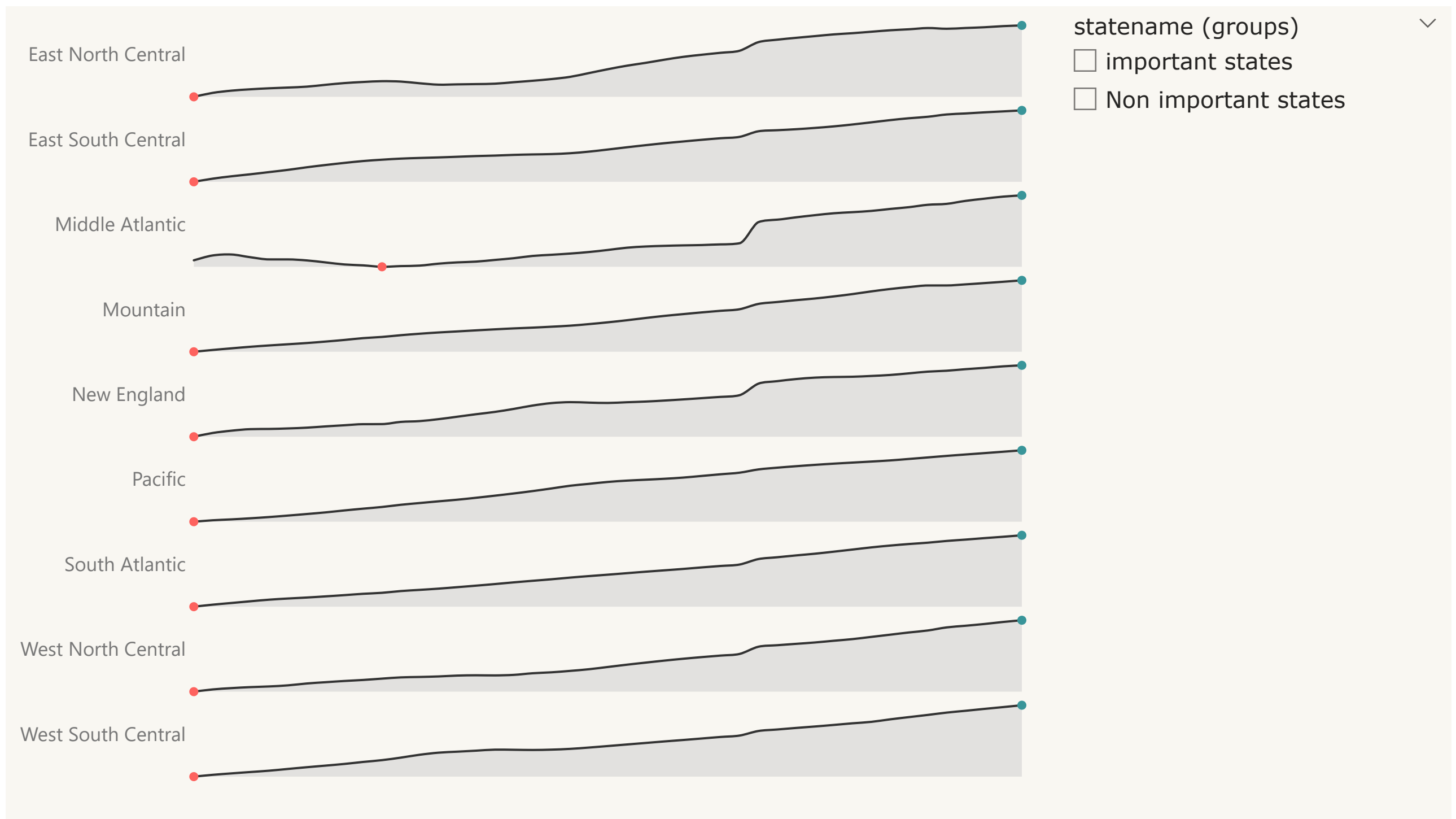
Region ● Midwest ● Northeast ● South ● West



Sum of population by Year and Region

Region ● Midwest ● Northeast ● South ● West





316M

Most Recent population

202M

First pop

overall population

156.49%

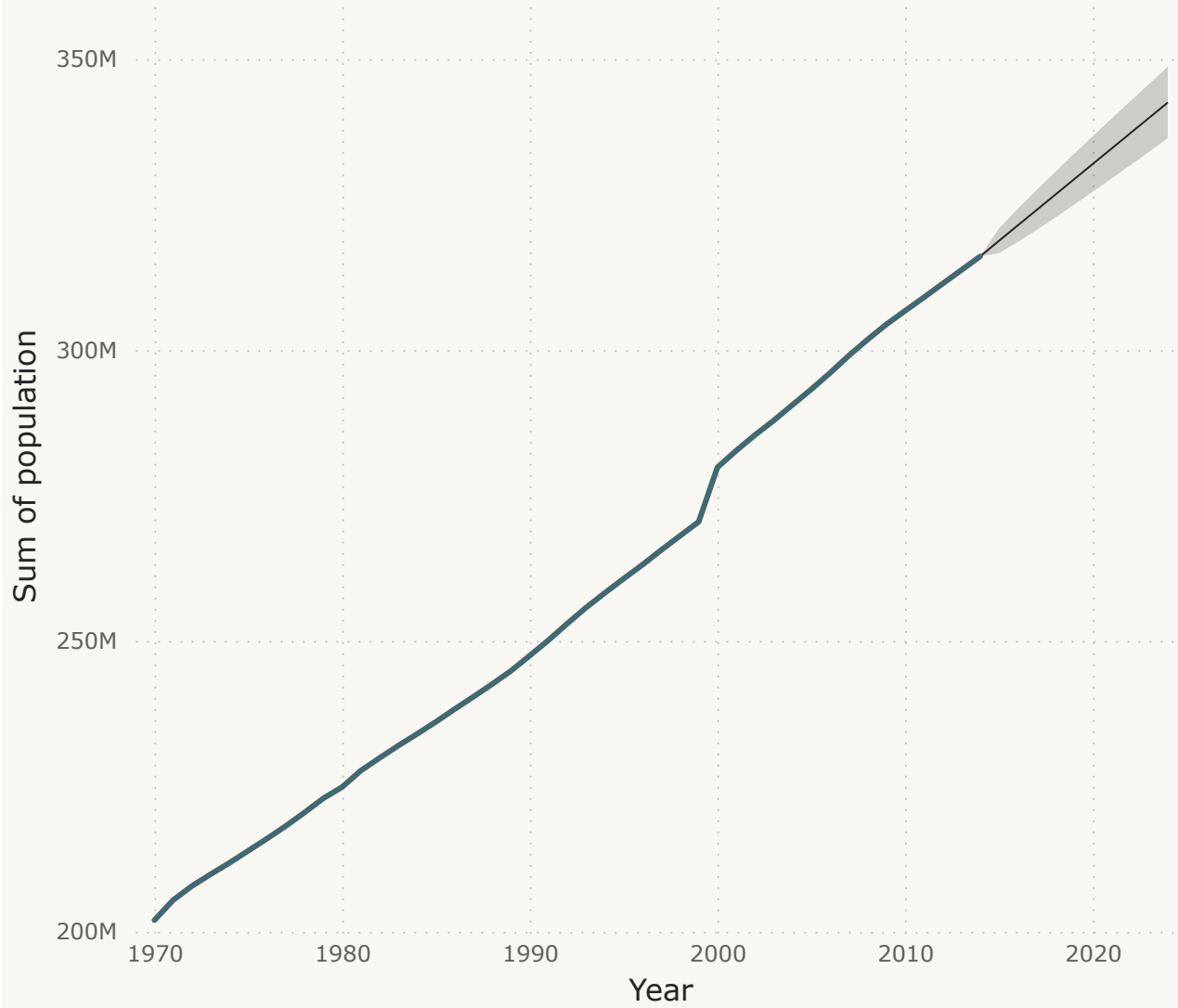
statename (groups) ▼

☐ important states

☐ Non important states

state name ▼	First pop	Most Recent population	population growth	diff in pop growth
Wyoming	332416	584153	175.73%	-0.19
Wisconsin	4417821	5757564	130.33%	0.26
West Virginia	1744237	1850326	106.08%	0.50
Washington	3413244	7061530	206.89%	-0.50
Virginia	4633047	8326289	179.72%	-0.23
Vermont	444732	626562	140.89%	0.16
Utah	1059273	2942902	277.82%	-1.21
Texas	11198657	26956958	240.72%	-0.84
Tennessee	3926018	6549352	166.82%	-0.10
South Dakota	658059	838957	127.49%	0.29
South Carolina	2590713	4832482	186.53%	-0.30
Rhode Island	949722	1055173	111.10%	0.45
Pennsylvania	11800766	12787209	108.36%	0.48
Oregon	2091533	3970239	189.82%	-0.33
Oklahoma	2559463	3878051	151.52%	0.05
Ohio	10657423	11594163	108.79%	0.48
North Dakota	617792	739482	119.70%	0.37
North Carolina	5084411	9943964	195.58%	-0.39
New York	18241391	19746227	108.25%	0.48
New Mexico	1017055	2085572	205.06%	-0.49
New Jersey	7171112	8938175	124.64%	0.32
New Hampshire	737681	1326813	179.86%	-0.23
Nevada	488738	2839099	580.90%	-4.24
Nebraska	1485333	1881503	126.67%	0.30
Montana	694345	1023579	147.42%	0.09
Total	201984592	316081392	156.49%	0.00

Sum of population by Year



State

- Alabama
- Alaska
- Arizona
- Arkansas
- California

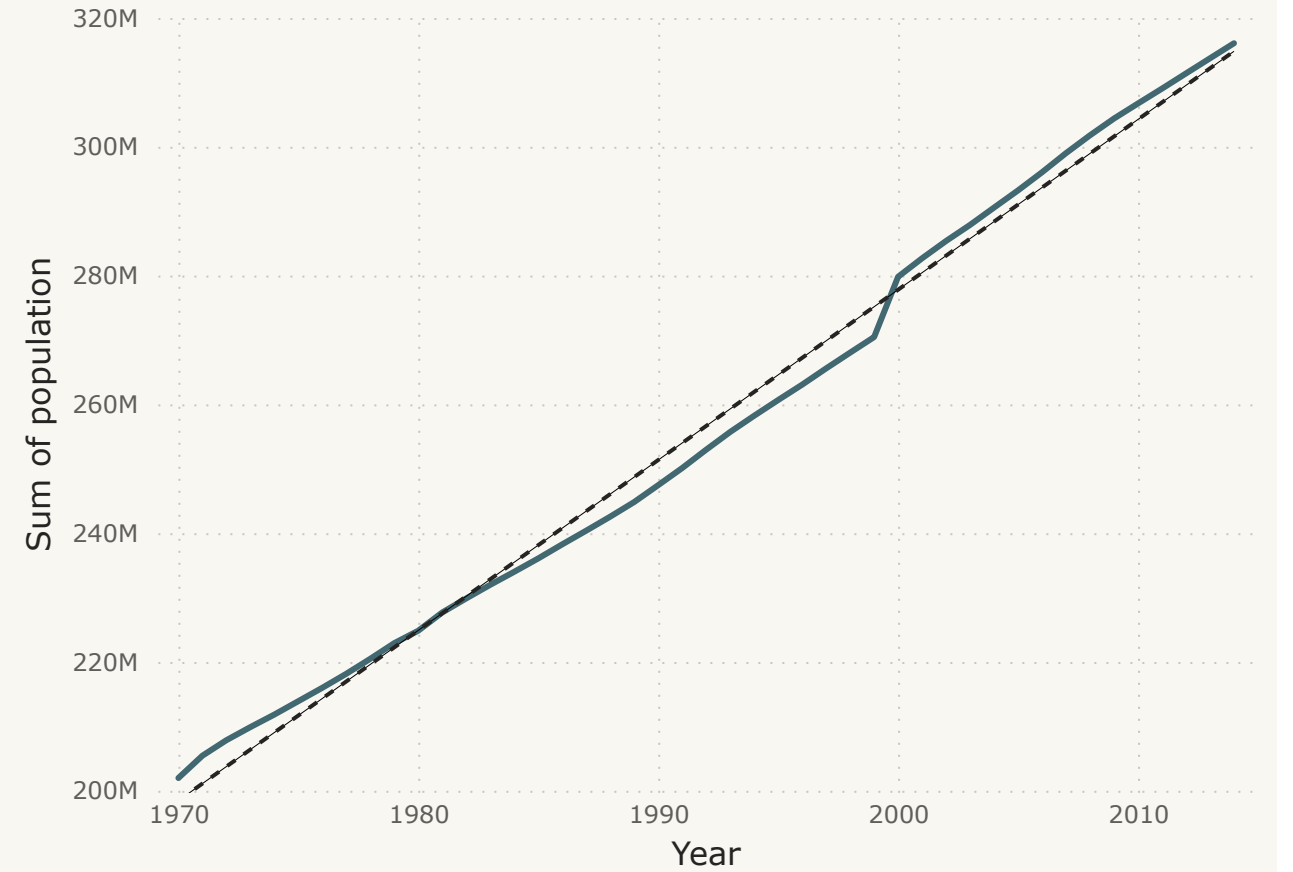


statename (groups)




- important states
- Non important states

Sum of population by Year



US POPULATION REPORT

statename (groups) 

☐ important states

☐ Non important states

202M

First pop

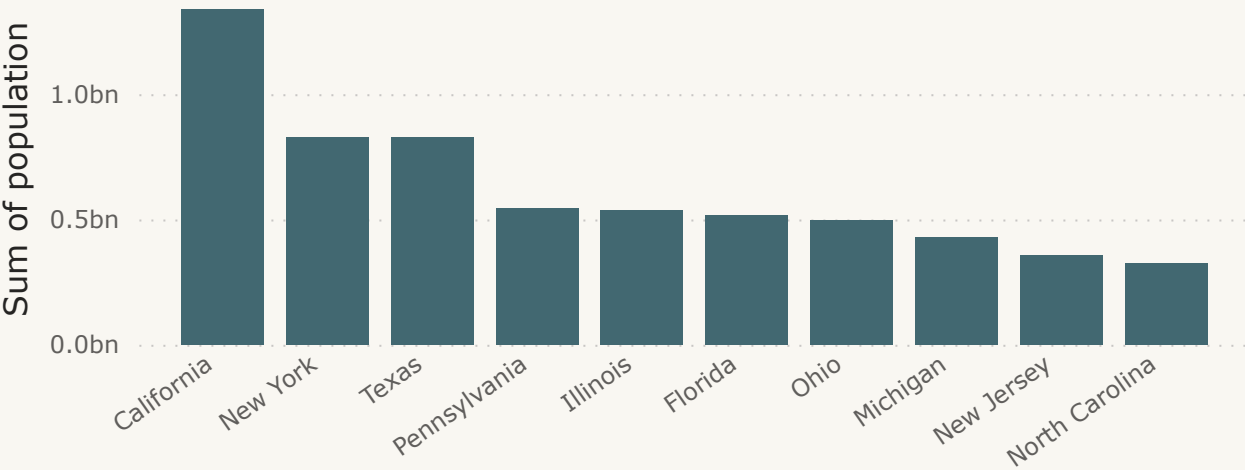
316M

Most Recent population

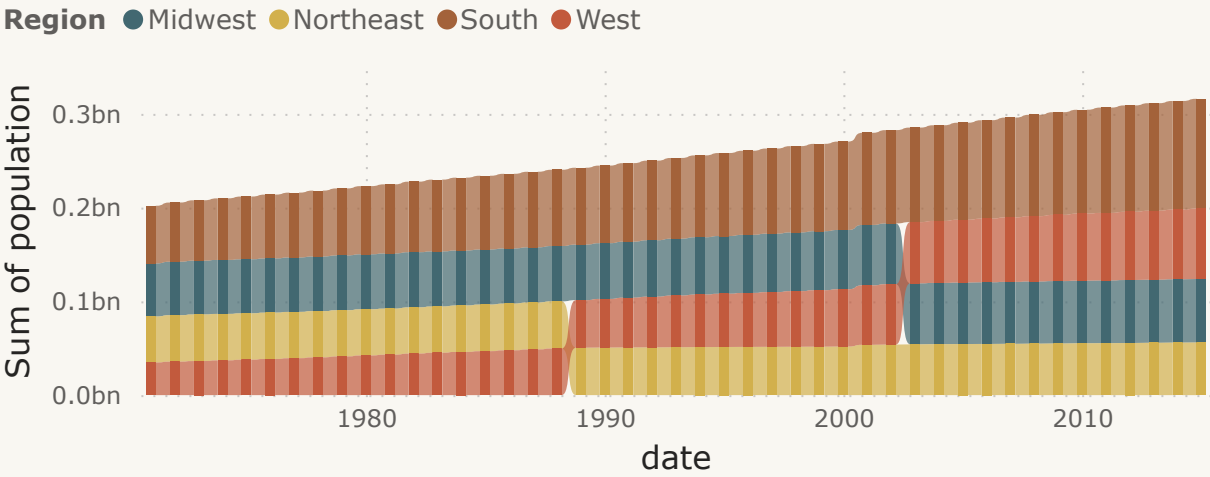
156.49%

population growth

Sum of population by statename



Sum of population by date and Region



population YoY% by Year

